
































































AtliQ Hardware

FILTERS

region	All	customer
market	All	Net sales Performance
division	All	All values are in INR

Customer	2019	2020	2021	21 vs 20
Acclaimed Stores	1.4M	2.9M	10.9M	 378.08%
All-Out		0.2M	0.8M	 495.70%
Amazon	12.2M	37.5M	82.1M	 218.87%
Argos (Sainsbury's)	0.4M	0.7M	2.3M	 305.98%
Atlas Stores	0.2M	0.7M	3.2M	 470.34%
Atliq e Store	7.2M	23.7M	53.0M	 223.83%
AtliQ Exclusive	9.6M	17.7M	61.1M	 345.77%
BestBuy	0.9M	1.8M	6.3M	 356.08%
Boulanger	0.2M	0.8M	4.1M	 492.93%
Chip 7	0.6M	1.3M	5.5M	 416.07%
Chiptec		0.4M	3.0M	 722.03%
Control	0.9M	2.2M	7.7M	 349.23%
Coolblue	0.5M	1.2M	4.2M	 360.00%
Costco	1.1M	2.8M	9.3M	 337.37%
Croma	1.7M	2.5M	7.5M	 305.11%
Currys (Dixons Carphone)	0.3M	0.8M	1.9M	 246.94%
Digimarket	0.8M	1.7M	4.1M	 241.05%
Ebay	2.6M	6.3M	15.2M	 242.16%
Electricalsara Stores	0.1M	0.6M	1.9M	 285.96%
Electricalsbea Stores		0.1M	0.7M	 504.64%
Electricalslance Stores	0.1M	0.7M	2.3M	 313.34%
Electricalslytical	1.8M	2.6M	11.9M	 457.50%
Electricalsocity	2.3M	3.5M	12.4M	 358.75%
Electricalsquipo Stores	0.2M	0.7M	3.6M	 535.32%
Elite	0.4M	0.8M	4.1M	 495.52%
Elkj�p	0.5M	1.3M	5.2M	 391.90%
Epic Stores	0.4M	0.9M	4.2M	 446.06%

AtliQ Hardware

Euronics	0.4M	0.9M	3.9M		444.67%
Expert	0.8M	1.8M	6.4M		363.98%
Expression	1.7M	3.0M	9.8M		328.24%
Ezone	1.5M	2.0M	7.9M		391.62%
Flawless Stores	0.1M	0.5M	1.8M		396.28%
Flipkart	2.9M	8.3M	19.3M		231.03%
Fnac-Darty	0.5M	0.8M	2.9M		349.77%
Forward Stores	0.6M	1.5M	4.1M		271.97%
Girias	1.5M	2.1M	8.7M		419.29%
Info Stores	0.1M	0.5M	1.8M		384.09%
Insight	0.4M	1.0M	2.8M		271.84%
Integration Stores		0.2M	1.4M		887.19%
Leader	4.7M	6.0M	18.8M		314.81%
Logic Stores	0.2M	0.9M	4.8M		515.17%
Lotus	1.5M	2.1M	8.1M		382.61%
Neptune	1.0M	3.4M	16.1M		471.50%
Nomad Stores	0.5M	1.6M	4.0M		246.89%
Notebillig	0.2M	0.4M	1.1M		287.39%
Nova		0.0M	0.4M		2664.92%
Novus	1.9M	3.7M	9.9M		264.20%
Otto	0.3M	0.4M	1.2M		298.58%
Premium Stores	0.5M	1.1M	3.9M		353.09%
Propel	1.6M	2.5M	10.8M		440.64%
Radio Popular	0.5M	1.5M	5.3M		362.56%
Radio Shack	0.8M	1.7M	5.4M		311.51%
Reliance Digital	1.6M	2.6M	9.7M		377.90%
Relief	0.4M	1.0M	4.1M		403.57%
Sage	4.8M	6.4M	20.7M		321.52%
Saturn	0.2M	0.4M	1.2M		310.46%
Sorefoz	0.6M	1.1M	4.7M		433.63%
Sound	0.6M	1.7M	4.4M		260.26%
Staples	1.2M	2.9M	8.8M		306.95%
Surface Stores	0.1M	0.5M	2.1M		398.80%
Synthetic	1.9M	4.4M	12.2M		275.98%
Taobao	0.2M	1.3M	3.3M		248.66%
UniEuro	0.6M	1.6M	7.3M		457.03%

AtliQ Hardware

Vijay Sales	1.7M	2.1M	8.5M	<div></div>	397.78%
Viveks	1.6M	2.2M	7.8M	<div></div>	348.10%
walmart	1.3M	2.6M	9.7M	<div></div>	370.45%
Zone	0.3M	1.6M	5.3M	<div></div>	336.20%
Grand Total	87.5M	196.7M	598.9M		304.48%