



## ← Class 6th C - Monthly Activity Report

January 2024 ▾

Download Report



25  
Total Students



94%  
Average Class Performance



132  
Total Activities Performed



26 Hrs  
Total Activities time



85%  
Total Attendance



34K  
Total XP Collected

### Class Performance

Class Average Comparison

#### Top Intelligence



Creative Intelligence

3.2 ↗ 0.5



5 students Improved



Social Intelligence

2.2 ↗ 0.5



7 students Improved

#### Opportunities for Improvement



Emotional Intelligence

1.8 ↘ 0.6



9 students performing below average.



Cognitive Intelligence

2.1 ↘ 0.2



5 students performing below average.



Rank 7  
Rank this month

Your Class ranked **7<sup>th</sup>** out of 30 classes in your (school name)

#### Total Score

436

#8

in 30 classes

#### Average Activity Score

2.5/4

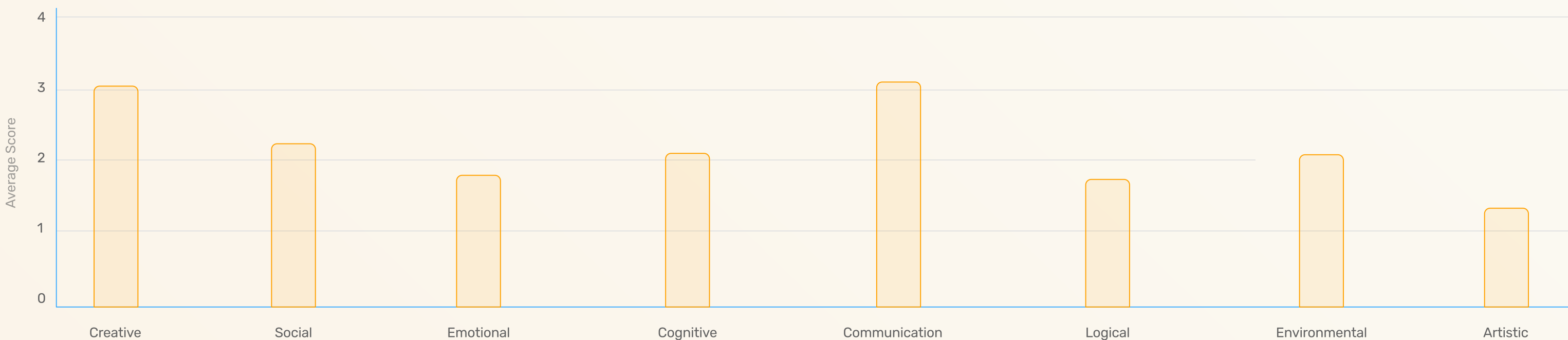
#6

in 30 classes

### Intelligence Trends



Monthly ▾



### Top Performing Students



Rank	Student	Average Score	Best Intelligence Area
1	Arvind Kumar	3.7	Communication
2	Anjali Krishnan	3.7	Creative
3	Aravind Kumar	3.7	Logical
4	Lakshmi Venkatesan	3.7	Artistic
5	John Paul	3.7	Creative

### Students Needing Attention




Rank	Student	Average Score	Challenge Area
21	Karthik Subramanian	2.7	Logical
22	Meera Venkat	2.4	Emotional
23	Rajesh Kumar	2.2	Creative
24	Divya Ramesh	1.9	Emotional
25	Arun Prakash	1.8	Cognitive

### Activity Highlights



View All




Creative Logical

Six Circles: explore patterns by connecting six circles creatively.

91%

Average Performance



Creative Logical

One + One = creates single meaningful object.

85%

Average Performance




Creative Communication

Story in a Picture: Transform visual details into structured narrative.

79%

Average Performance



Creative Communication

Time Navigate historical periods through imaginative storytelling.

76%

Average Performance