

Design the following static web pages required for an online book store web site.

1) HOME PAGE:

The static home page must contain three **frames**.

Top frame: Logo and the college name and links to Home page, Login page, Registration page, Catalogue page and Cart page (the description of these pages will be given below).

Left frame: At least four links for navigation, which will display the catalogue of respective links.

For e.g.: When you click the link “CSE” the catalogue for **CSE** Books should be displayed in the Right frame.

Right frame: The *pages to the links in the left frame must be loaded here*. Initially this page contain description of the web site.

Logo	Web Site			
Home	Login	Registration	Catalogue	Cart
CSE ECE EEE CIVIL	Description of the Web Site			

Fig 1.1







2) LOGIN PAGE: This page looks like below

Logo	Web Site Name			
Home	Login	Registration	Catalogue	Cart
CSE ECE EEE CIVIL	<div> <div>Login :</div> <input type="text"/> </div> <div> <div>Password:</div> <input type="password"/> </div> <div> <div>Submit</div> <div>Reset</div> </div>			

3) CATOLOGUE PAGE:

The catalogue page should contain the details of all the books available in the web site in a table. The details should contain the following:

1. Snap shot of Cover Page.
2. Author Name.
3. Publisher.
4. Price.
5. Add to cart button.

Logo	Web Site Name			
Home	Login	Registration	Catalogue	Cart
CSE		Book : XML Bible	\$ 40.5	
ECE		Author : Winston		
EEE		Publication : Wiely		
CIVIL		Book : AI	\$ 63	
		Author : S.Russel		
		Publication : Princeton hall		
		Book : Java 2	\$ 35.5	
		Author : Watson		
		Publication : BPB publications		
		Book : HTML in 24 hours	\$ 50	
		Author : Sam Peter		
		Publication : Sam publication		

4) CART PAGE:

The cart page contains the details about the books which are added to the cart. The cart page should look like this:

Logo	Web Site Name			
Home	Login	Registration	Catalogue	Cart
CSE	Book name	Price	Quantity	Amount
ECE	Java 2	\$35.5	2	\$70
EEE	XML bible	\$40.5	1	\$40.5
CIVIL			Total amount -	\$130.5

5) REGISTRATION PAGE:

Create a —*registration form*—with the following fields

- 1) Name (Text field)
- 2) Password (password field)
- 3) E-mail id (text field)
- 4) Phone number (text field)
- 5) Sex (radio button)
- 6) Date of birth (3 select boxes)
- 7) Languages known (check boxes - English, Telugu, Hindi, Tamil)
- 8) Address (text area)