



Pizza Sales Report

Jan 15 - Dec 15

BUSIEST DAYS & TIME

DAYS

Orders are **highest** on weekends, **Friday/Saturday** evenings

Monthly

There are **maximum** orders from month of **July** and **January**

SALES PERFORMANCE

CATEGORY

Classic category contributes to **maximum** sales & total orders

SIZE

Large size pizza contributes to **maximum** sales

817.86K

Total_Rev

38.31

Avg_Order_Value

49574

Total_Pizzas_Sold

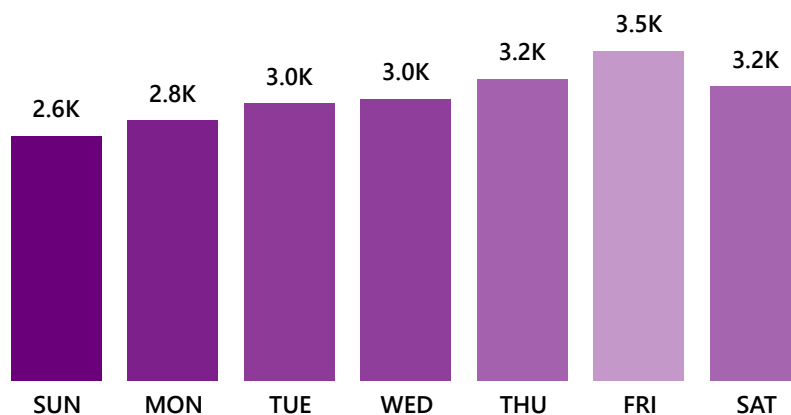
21350

Total_Orders

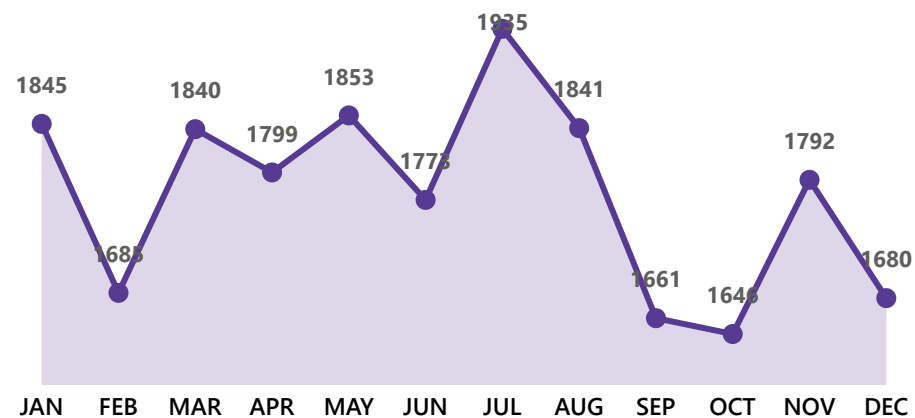
2.32

Avg Pizzas Per Order

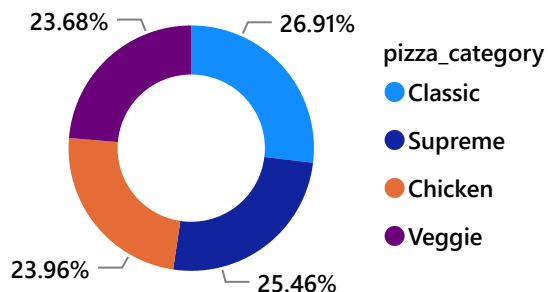
Daily Trend of Total Orders



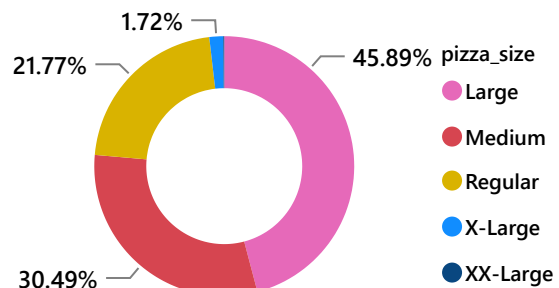
Monthly Trend of Total Orders



% of Sales Pizza Category



% of Sales Pizza Size



Total Pizza Sold By Pizza Category

