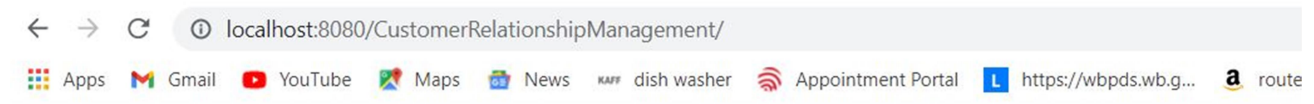


## Home Page



## List Of All Customers Page

localhost:8080/CustomerRelationshipManagement/customers/list

YouTube Maps News KAFF dish washer Appointment Portal https://wbpds.wb.g... router Resume Builder Introduction to Big... Big O Notation - Yo...

### Customer Relationship Management

[Add Customer](#)   [Search](#)

First Name	Last Name	Email	Action
Rana	Mondal	rm@gmail.com	<a href="#">Update</a> <a href="#">Delete</a>
Pijush	Das	pd@gmail.com	<a href="#">Update</a> <a href="#">Delete</a>
Manibendro	Adhikari	mda@yahoo.co.in	<a href="#">Update</a> <a href="#">Delete</a>

## Search Page

localhost:8080/CustomerRelationshipManagement/customers/search?firstName=Rana&lastName=

mail YouTube Maps News KAFF dish washer Appointment Portal https://wbpds.wb.g... router Resume Builder Introduction to Big... Big O Notation - Yo...

### Customer Search Details

First Name	Last Name	Email
Rana	Gonzalves	rm@gmail.com

[Back to Customers List](#)

## Update Page

localhost:8080/CustomerRelationshipManagement/customers/update?custId=2

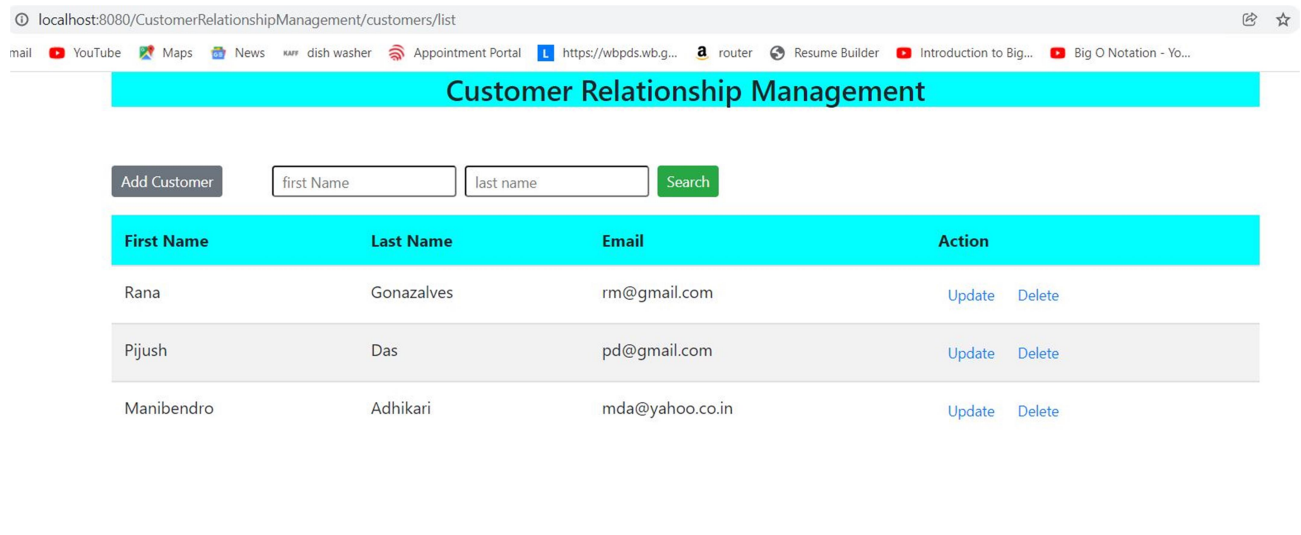
mail YouTube Maps News KAFF dish washer Appointment Portal https://wbpds.wb.g...

### Customer Relationship Management

#### Add Customer

[Back to Customers List](#)

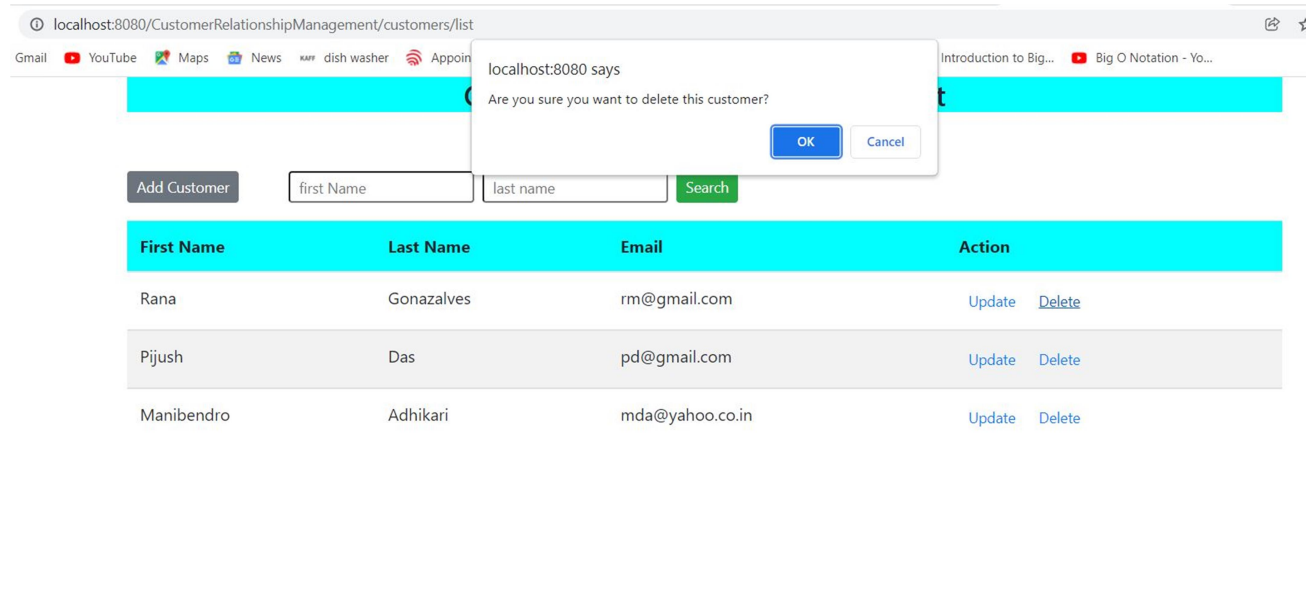
## After update reflecting the changes



The screenshot shows a web browser at localhost:8080/CustomerRelationshipManagement/customers/list. The page has a red header with the title "Customer Relationship Management". Below the header, there is a form with an "Add Customer" button, input fields for "first Name" and "last name", and a green "Search" button. A table displays a list of customers with columns for "First Name", "Last Name", "Email", and "Action". The table contains three rows of customer data. The "Action" column for each row has "Update" and "Delete" links.

First Name	Last Name	Email	Action
Rana	Gonзалves	rm@gmail.com	<a href="#">Update</a> <a href="#">Delete</a>
Pijush	Das	pd@gmail.com	<a href="#">Update</a> <a href="#">Delete</a>
Manibendro	Adhikari	mda@yahoo.co.in	<a href="#">Update</a> <a href="#">Delete</a>

## When Clicked on delete pop-up warning message



The screenshot shows the same web browser as the previous image, but with a confirmation dialog box overlaid. The dialog box has a title "localhost:8080 says" and a message "Are you sure you want to delete this customer?". It has two buttons: "OK" and "Cancel". The background content, including the "Add Customer" form and the customer list table, is visible behind the dialog box.

First Name	Last Name	Email	Action
Rana	Gonзалves	rm@gmail.com	<a href="#">Update</a> <a href="#">Delete</a>
Pijush	Das	pd@gmail.com	<a href="#">Update</a> <a href="#">Delete</a>
Manibendro	Adhikari	mda@yahoo.co.in	<a href="#">Update</a> <a href="#">Delete</a>

## On clicking Ok After Deletion the page that is being displayed

## Customer Relationship Management

Add Customer

first Name

last name

Search

First Name	Last Name	Email	Action
Pijush	Das	pd@gmail.com	<a href="#">Update</a> <a href="#">Delete</a>
Manibendro	Adhikari	mda@yahoo.co.in	<a href="#">Update</a> <a href="#">Delete</a>