



3.28M

Sum of Tata Open

3.25M

Sum of Tata Low

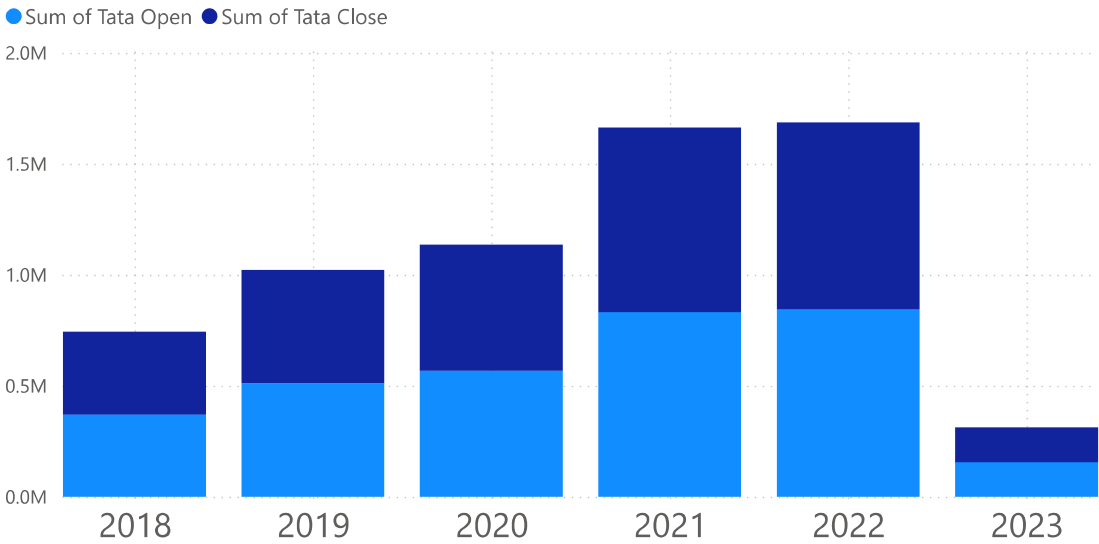
3.32M

Sum of Tata High

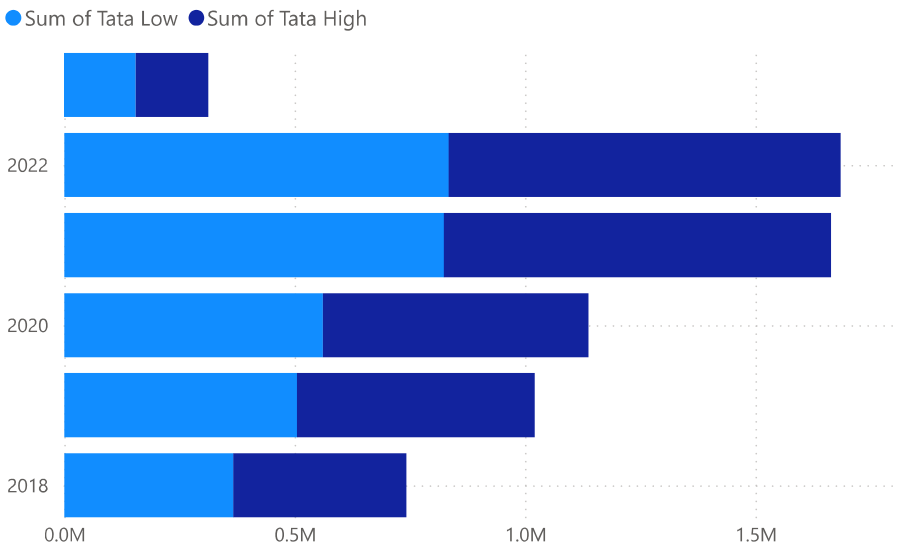
3.28M

Sum of Tata Close

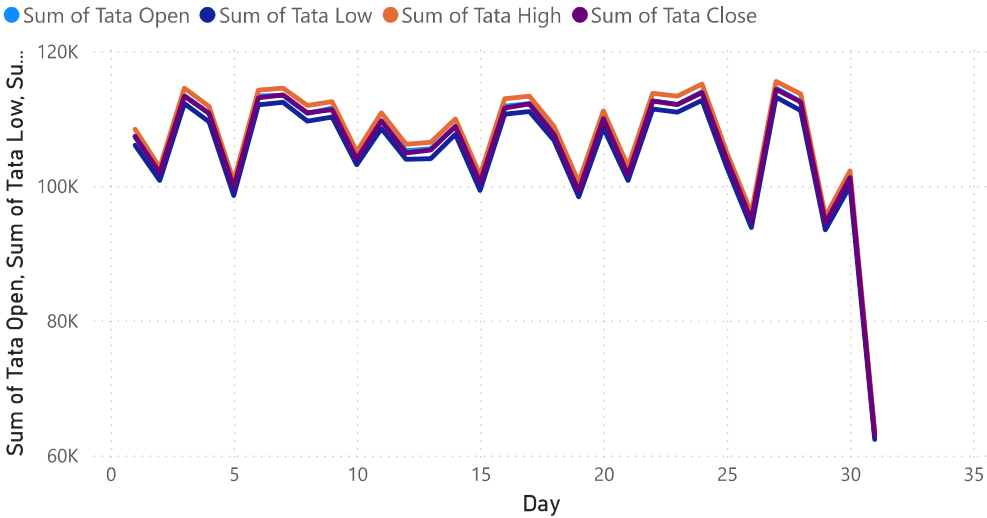
Tata Open\_Yearly



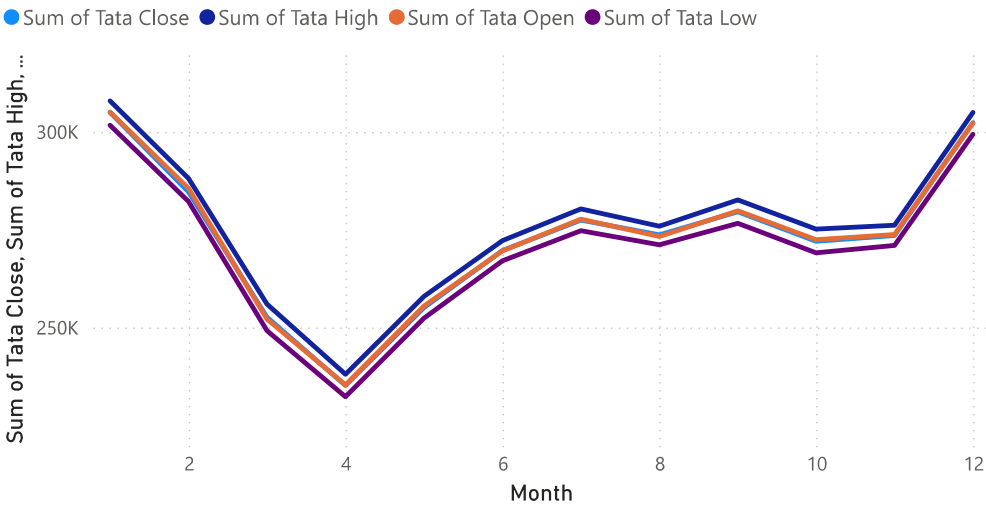
Tata Low\_Yearly



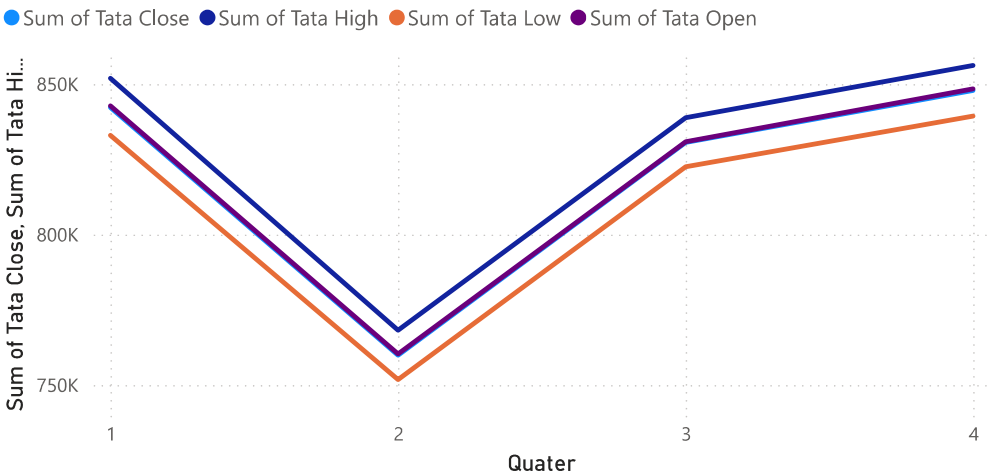
Sum of Tata Open, Sum of Tata Low, Sum of Tata High and Sum of Tata Close by Day



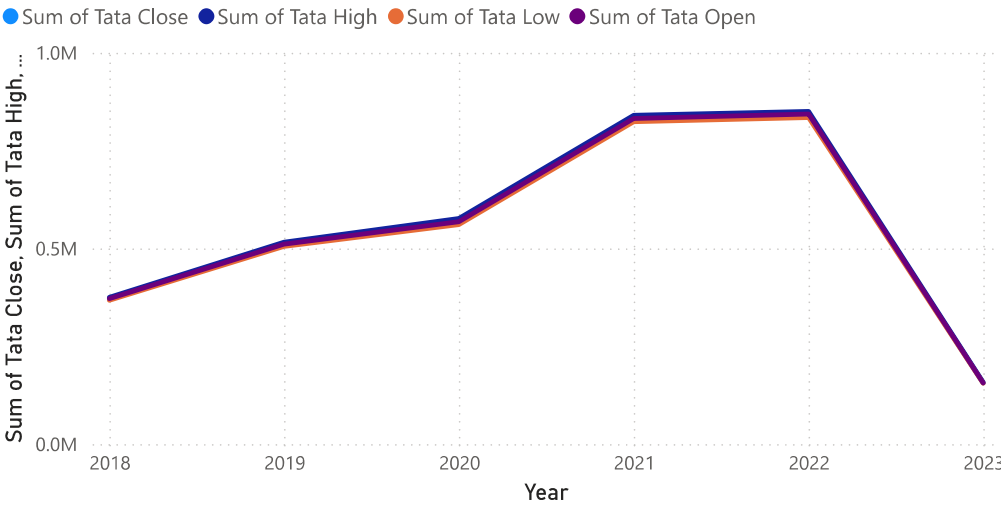
Sum of Tata Close, Sum of Tata High, Sum of Tata Open and Sum of Tata Low by Month



Sum of Tata Close, Sum of Tata High, Sum of Tata Low and Sum of Tata Open by Quater



Sum of Tata Close, Sum of Tata High, Sum of Tata Low and Sum of Tata Open by Year



Year	Quarter	Month	Day	Sum of Tata Close	Sum of Tata High	Sum of Tata Low
2018	Qtr 1	March	9	1,517.05	1,531.60	1,488.60
2018	Qtr 1	March	12	1,526.07	1,541.95	1,517.75
2018	Qtr 1	March	13	1,443.40	1,469.85	1,436.00
2018	Qtr 1	March	14	1,443.45	1,461.53	1,437.53
2018	Qtr 1	March	15	1,434.85	1,451.28	1,427.80
2018	Qtr 1	March	16	1,412.85	1,436.00	1,402.50
2018	Qtr 1	March	19	1,415.50	1,424.00	1,410.00
2018	Qtr 1	March	20	1,432.43	1,436.60	1,409.50
2018	Qtr 1	March	21	1,428.38	1,442.15	1,425.00
2018	Qtr 1	March	22	1,415.68	1,437.97	1,411.28
2018	Qtr 1	March	23	1,409.07	1,417.05	1,399.03
2018	Qtr 1	March	26	1,408.50	1,413.70	1,390.78
2018	Qtr 1	March	27	1,423.85	1,431.50	1,411.53
2018	Qtr 1	March	28	1,424.57	1,437.50	1,412.50
2018	Qtr 2	April	2	1,454.82	1,457.00	1,420.00
2018	Qtr 2	April	3	1,455.63	1,464.95	1,446.05
2018	Qtr 2	April	4	1,455.45	1,467.00	1,446.00
2018	Qtr 2	April	5	1,478.97	1,481.88	1,460.18
2018	Qtr 2	April	6	1,475.15	1,480.00	1,463.28
2018	Qtr 2	April	9	1,461.95	1,481.75	1,457.50
2018	Qtr 2	April	10	1,468.80	1,478.63	1,462.85
2018	Qtr 2	April	11	1,507.07	1,512.50	1,472.80
2018	Qtr 2	April	12	1,569.63	1,575.00	1,503.97
2018	Qtr 2	April	13	1,576.65	1,620.40	1,566.05
2018	Qtr 2	April	16	1,593.82	1,599.97	1,555.38
2018	Qtr 2	April	17	1,583.30	1,597.47	1,573.60
2018	Qtr 2	April	18	1,579.55	1,596.72	1,572.93
2018	Qtr 2	April	19	1,595.57	1,608.60	1,582.88
2018	Qtr 2	April	20	1,701.22	1,711.18	1,620.00
2018	Qtr 2	April	23	1,704.32	1,778.95	1,694.78
2018	Qtr 2	April	24	1,692.82	1,721.57	1,671.25
2018	Qtr 2	April	25	1,735.13	1,741.50	1,682.53
Total				3,280,687.32	3,315,146.94	3,246,703.48