

BANK LOAN REPORT | SUMMARY



Summary

Overview

Details

State

All

Grade

All

Purpose

All

Total Loan Applications

38.6K

MTD

4.3K

MoM

6.9%

Total Funded Amount

\$435.8M

MTD

\$54.0M

MoM

13.0%

Total Amount Received

473.1M

MTD

\$58.1M

MoM

15.8%

Average Interest Rate

12.0%

MTD

12.4%

MoM

3.5%

Average DTI

13.3%

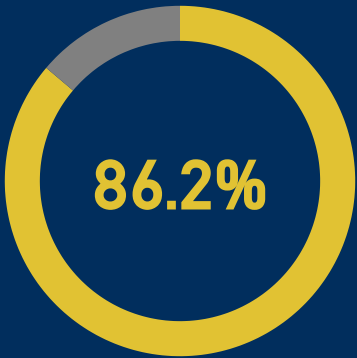
MTD

13.7%

MoM

2.7%

GOOD LOAN ISSUED



Good Loan Applications

33.2K

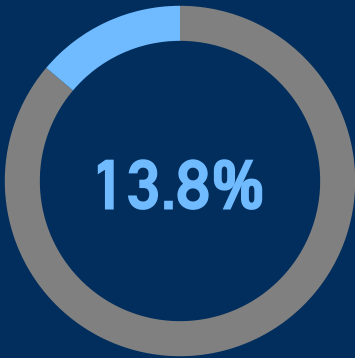
Good Loan Funded Amount

\$370.2M

Good Loan Received Amount

\$435.8M

BAD LOAN ISSUED



Bad Loan Applications

5.3K

Bad Loan Funded Amount

\$65.5M

Bad Loan Received Amount

\$37.3M

LOAN STATUS

loan_status	Total Loan Applications	Total Funded Amount	Total Amount Received	MTD Funded Amount	MTD Total Amount Received	Avg Interest Rate	Average DTI
Fully Paid	32145	\$351,358,350	411586256	\$41,302,025	\$47,815,851	11.64%	13.17%
Charged Off	5333	\$65,532,225	37284763	\$8,732,775	\$5,324,211	13.88%	14.00%
Current	1098	\$18,866,500	24199914	\$3,946,625	\$4,934,318	15.10%	14.72%
Grand Total	38576	\$435,757,075	473070933	\$53,981,425	\$58,074,380	12.05%	13.33%

# BANK LOAN REPORT | OVERVIEW



Summary

Overview

Details

Select Measure

Total Loan Applicati... ▾

State

All ▾

Grade

All ▾

Good v Bad Loan

All ▾

Total Loan Applications

38.6K

MTD

4.3K

MoM

6.9%

Total Funded Amount

\$435.8M

MTD

\$54.0M

MoM

13.0%

Total Amount Received

473.1M

MTD

\$58.1M

MoM

15.8%

Average Interest Rate

12.0%

MTD

12.4%

MoM

3.5%

Average DTI

13.3%

MTD

13.7%

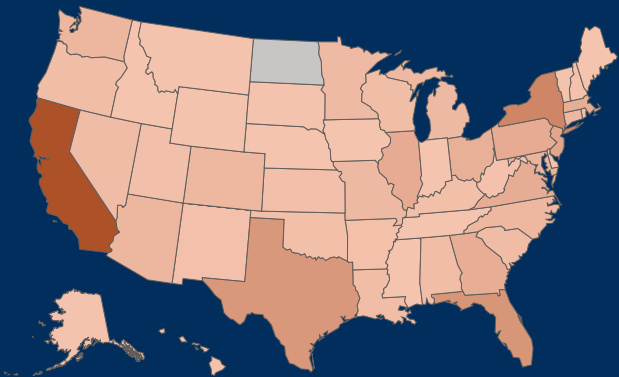
MoM

2.7%

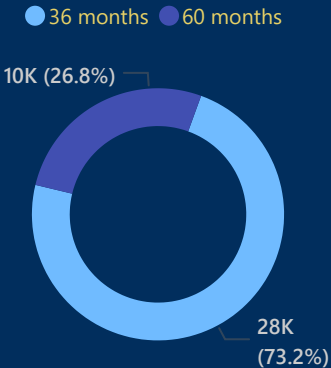
Total Loan Applications by Month



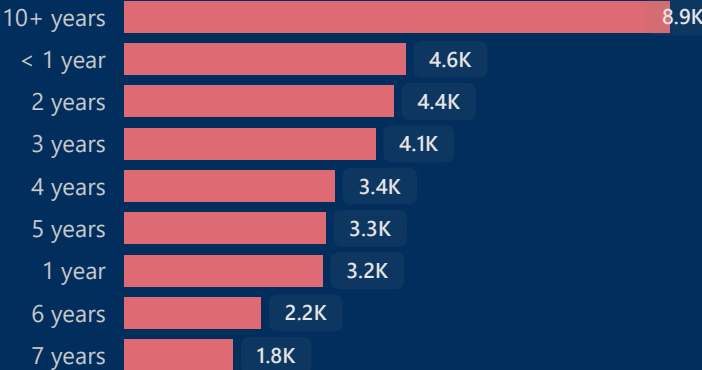
Total Loan Applications by State



Total Loan Applications by Term



Total Loan Applications by Employee Length



Total Loan Applications by Purpose



Total Loan Applications by Home Ownership



BANK LOAN REPORT | OVERVIEW



Summary

Overview

Details

State

All

Grade

All

Good v Bad Loan

All

Total Loan Applications

38.6K

MTD 4.3K MoM 6.9%

Total Funded Amount

\$435.8M

MTD \$54.0M MoM 13.0%

Total Amount Received

473.1M

MTD \$58.1M MoM 15.8%

Average Interest Rate

12.0%

MTD 12.4% MoM 3.5%

Average DTI

13.3%

MTD 13.7% MoM 2.7%

id	Purpose	Home Onwership	Grade	Issue Date	Funded Amount	Interest Rate	Installment	Amount Received
1059497	car	MORTGAGE	B	Sunday, December 12, 2021	\$5,000	0.11	162.87	5863
623231	Debt consolidation	MORTGAGE	B	Saturday, December 11, 2021	\$5,000	0.13	167.73	5025
765927	Debt consolidation	RENT	A	Saturday, December 11, 2021	\$8,400	0.07	257.92	9285
822464	Debt consolidation	MORTGAGE	A	Saturday, December 11, 2021	\$8,875	0.08	276.11	9714
863895	Debt consolidation	MORTGAGE	A	Saturday, December 11, 2021	\$18,000	0.08	563.23	20268
872910	wedding	RENT	B	Saturday, December 11, 2021	\$12,000	0.12	269.49	16041
890389	other	RENT	A	Saturday, December 11, 2021	\$3,000	0.06	91.31	3208
896003	Debt consolidation	RENT	G	Saturday, December 11, 2021	\$30,000	0.24	854.71	7626
903197	Debt consolidation	RENT	B	Saturday, December 11, 2021	\$10,000	0.11	325.74	11726
906464	other	OWN	A	Saturday, December 11, 2021	\$25,000	0.08	782.26	28161
909492	Debt consolidation	MORTGAGE	C	Saturday, December 11, 2021	\$15,000	0.16	364.46	19285
929732	credit card	RENT	C	Saturday, December 11, 2021	\$15,000	0.13	345.08	8450
937673	credit card	MORTGAGE	A	Saturday, December 11, 2021	\$13,975	0.09	443.76	14815
940393	Debt consolidation	MORTGAGE	D	Saturday, December 11, 2021	\$19,750	0.17	488.40	23718
952346	Debt consolidation	MORTGAGE	F	Saturday, December 11, 2021	\$28,625	0.22	796.30	32202
965286	Debt consolidation	MORTGAGE	E	Saturday, December 11, 2021	\$35,000	0.19	901.01	47756
972383	other	MORTGAGE	A	Saturday, December 11, 2021	\$4,500	0.09	142.89	5051
972799	small business	MORTGAGE	B	Saturday, December 11, 2021	\$21,000	0.12	471.61	24983
977277	Debt consolidation	MORTGAGE	B	Saturday, December 11, 2021	\$20,000	0.11	290.64	15066