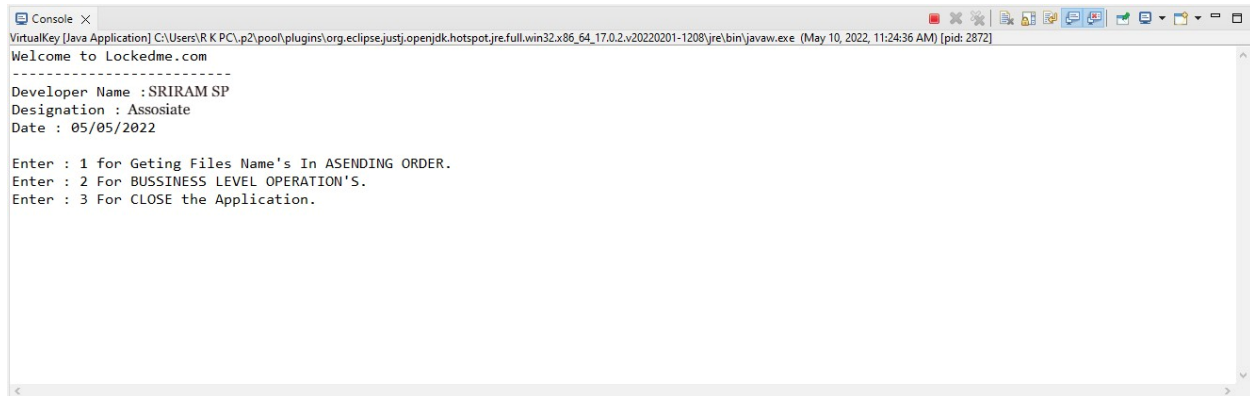


OUTPUT:

01]. When we Run this Project First then Following Screen (**welcome screen**) is Shown:



```
VirtualKey [Java Application] C:\Users\R K PC\p2\pool\plugins\org.eclipse.justi.openjdk.hotspot.jre.full.win32.x86_64_17.0.2.v20220201-1208\jre\bin\javaw.exe (May 10, 2022, 11:24:36 AM) [pid: 2872]
Welcome to Lockedme.com
-----
Developer Name : SRIRAM SP
Designation : Associate
Date : 05/05/2022

Enter : 1 for Geting Files Name's In ASENDING ORDER.
Enter : 2 For BUSSINESS LEVEL OPERATION'S.
Enter : 3 For CLOSE the Application.
```

In this output screen Contains “Application Name, Developer Details, Details of User Interface or Options are selected by User, etc.”

02]. In first Option, First Option Return the File Names in Ascending order.



```
<terminated> VirtualKey [Java Application] C:\Users\R K PC\p2\pool\plugins\org.eclipse.justi.openjdk.hotspot.jre.full.win32.x86_64_17.0.2.v20220201-1208\jre\bin\javaw.exe (May 10, 2022, 11:01:51 AM - 11:03:34 AM) [pid: 9684]
Enter : 3 For CLOSE the Application.

1
ENTER PATH TO SHOW YOUR FILE'S IN ASENDING ORDER (e.g --> path\FileName.txt):-->
C:\Users\R K PC\Desktop\SIMPLILEARN_PROJECTS
THIS PATH CONTAINS FOLLOWING FILES :-->
00
12
adsc.txt
sriram.txt
xcxfa.txt
yudf.txt
zsgghjasg.txt
zx.txt
zy
AFTER THE SORTING OF YOUR FILE'S WE GOT THIS ASENDING ORDER :-->
00
12
adsc.txt
sriram.txt
xcxfa.txt
yudf.txt
zsgghjasg.txt
zx.txt
zy
=====
```

03]. After we Gives input '2' then some option are Shown Like following Screen :

```
Console X
VirtualKey [Java Application] C:\Users\R K PC\p2\pool\plugins\org.eclipse.justi.openjdk.hotspot.jre.full.win32.x86_64_17.0.2.v20220201-1208\jre\bin\javaw.exe (May 10, 2022, 11:04:46 AM) [pid: 4356]

-----
Developer Name : Sriram S P
Designation : Associate
Date : 05/05/2022

Enter : 1 for Geting Files Name's In ASENDING ORDER.
Enter : 2 For BUSSINESS LEVEL OPERATION'S.
Enter : 3 For CLOSE the Application.

2
FOLLOWING ARE THE BUSSINESS OPERATION'S --->

Enter : a For CREATE or ADD NEW FILE.)
Enter : b For DELETE the File.
Enter : c For SEARCH the File.
Enter : d To GO BACK.
```

04]. When we want to create file then we Give's input 'a', then System will automatically create a file.

```
Console X
<terminated> VirtualKey [Java Application] C:\Users\R K PC\p2\pool\plugins\org.eclipse.justi.openjdk.hotspot.jre.full.win32.x86_64_17.0.2.v20220201-1208\jre\bin\javaw.exe (May 10, 2022, 11:05:29 AM - 11:06:54 AM) [pid: 8516]

Enter : 1 for Geting Files Name's In ASENDING ORDER.
Enter : 2 For BUSSINESS LEVEL OPERATION'S.
Enter : 3 For CLOSE the Application.

2
FOLLOWING ARE THE BUSSINESS OPERATION'S --->

Enter : a For CREATE or ADD NEW FILE.)
Enter : b For DELETE the File.
Enter : c For SEARCH the File.
Enter : d To GO BACK.

a
ENTER THE FILE NAME WITH LOCATION FOR SAVE FILE (e.g --> path\FileName.txt):-->
C:\Users\R K PC\Desktop\SIMPLILEARN_PROJECTS\HELLO_SIMPLI_LEARN.txt
ENTER THE FILE CONTENT :-->
THIS IS MY PHASE-1 FINAL PROJECT AND I AM SUBMIT THIS FOR RESULT.
FILE IS SAVED IN GIVEN PATH :-->
```

05]. When we want to Delete file then we Gives input 'b', then system will Delete this file provided by user.

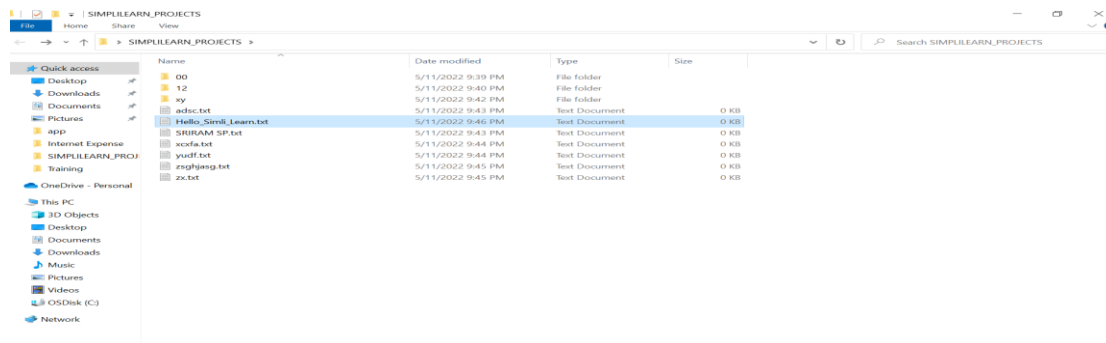
```
Console X
VirtualKey [Java Application] C:\Users\R K PC\p2\pool\plugins\org.eclipse.justi.openjdk.hotspot.jre.full.win32.x86_64_17.0.2.v20220201-1208\jre\bin\javaw.exe (May 10, 2022, 11:16:38 AM - 11:17:44 AM) [pid: 9596]

Enter : 1 for Geting Files Name's In ASENDING ORDER.
Enter : 2 For BUSSINESS LEVEL OPERATION'S.
Enter : 3 For CLOSE the Application.

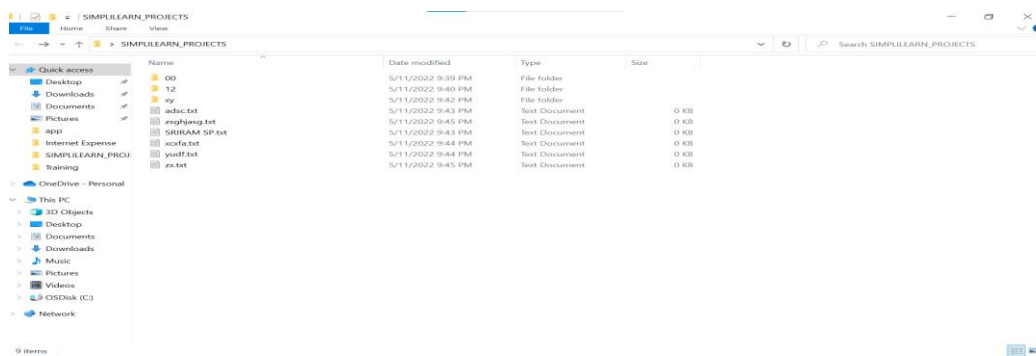
2
FOLLOWING ARE THE BUSSINESS OPERATION'S --->

Enter : a For CREATE or ADD NEW FILE.)
Enter : b For DELETE the File.
Enter : c For SEARCH the File.
Enter : d To GO BACK.

b
ENTER THE FILE NAME WITH LOCATION FOR DELETE THE FILE (e.g --> path\FileName.txt):-->
C:\Users\R K PC\Desktop\SIMPLILEARN_PROJECTS\HELLO_SIMPLI_LEARN.txt
GIVE FILE NAME IS DELETED SUCESSFULLY
```



Before the Delete Operation Perform



After Delete The File “HELLO SIMPLI LEARN.txt”

06]. When we want to search some file then we give input ‘c’, then system will search this file on given Path.

```

Console X
<terminated> VirtualKey [Java Application] C:\Users\R K PC\p2\pool\plugins\org.eclipse.justi.openjdk.hotspot.jre.full.win32.x86_64_17.0.2.v20220201-1208\jre\bin\javaw.exe (May 10, 2022, 11:19:19 AM - 11:19:49 AM) [pid: 4072]
Enter : 1 For Getting Files Name's In ASENDING ORDER.
Enter : 2 For BUSSINESS LEVEL OPERATION'S.
Enter : 3 For CLOSE the Application.

2
FOLLOWING ARE THE BUSSINESS OPERATION'S --->

Enter : a For CREATE or ADD NEW FILE.)
Enter : b For DELETE the File.
Enter : c For SEARCH the File.
Enter : d To GO BACK.

c
ENTER THE FILE NAME WHICH YOU WANT TO SEARCH (e.g --> path\FileName.txt):--->
C:\Users\R K PC\Desktop\SIMPLELEARN_PROJECTS\prajval.txt
FILE IS AVAILABLE

```

What happen when we search some file but not present in given path then system will show
“THIS FILE IS NOT HERE!!!! SORRY”

```
Console X
VirtualKey [Java Application] C:\Users\R K PC\p2\pool\plugins\org.eclipse.justi.openjdk.hotspot.jre.full.win32.x86_64_17.0.2.v20220201-1208\jre\bin\javaw.exe (May 10, 2022, 11:20:32 AM - 11:21:00 AM) [pid: 1152]

Enter : 1 for Geting Files Name's In ASENDING ORDER.
Enter : 2 For BUSSINESS LEVEL OPERATION'S.
Enter : 3 For CLOSE the Application.

2
FOLLOWING ARE THE BUSSINESS OPERATION'S --->

Enter : a For CREATE or ADD NEW FILE.)
Enter : b For DELETE the File.
Enter : c For SEARCH the File.
Enter : d To GO BACK.

c
ENTER THE FILE NAME WHICH YOU WANT TO SEARCH (e.g --> path\FileName.txt):--->
C:\Users\R K PC\Desktop\SIMPLILEARN_PROJECTS\abc.txt
[THIS FILE IS NOT HERE!!!! SORRY
```

07]. When we want to go back then we gives an input ‘d’, then we will Back from this Switch and Goes in Home Screen. Then we can do from home Screen.

```
Console X
VirtualKey [Java Application] C:\Users\R K PC\p2\pool\plugins\org.eclipse.justi.openjdk.hotspot.jre.full.win32.x86_64_17.0.2.v20220201-1208\jre\bin\javaw.exe (May 10, 2022, 12:04:49 PM) [pid: 6884]

FOLLOWING ARE THE BUSSINESS OPERATION'S --->

Enter : a For CREATE or ADD NEW FILE.)
Enter : b For DELETE the File.
Enter : c For SEARCH the File.
Enter : d To GO BACK.

d
Welcome to Lockedme.com
-----
Developer Name : Sriram SP
Designation : Assosiate
Date : 05/05/2022

Enter : 1 for Geting Files Name's In ASENDING ORDER.
Enter : 2 For BUSSINESS LEVEL OPERATION'S.
Enter : 3 For CLOSE the Application.
```

08]. When we want to close this application then we gives input ‘3’, then we goes Out From Application.

```
Console X
VirtualKey [Java Application] C:\Users\R K PC\p2\pool\plugins\org.eclipse.justi.openjdk.hotspot.jre.full.win32.x86_64_17.0.2.v20220201-1208\jre\bin\javaw.exe (May 10, 2022, 11:23:50 AM - 11:23:57 AM) [pid: 10104]

Welcome to Lockedme.com
-----
Developer Name : Sriram SP
Designation : Assosiate
Date : 05/05/2022

Enter : 1 for Geting Files Name's In ASENDING ORDER.
Enter : 2 For BUSSINESS LEVEL OPERATION'S.
Enter : 3 For CLOSE the Application.

3
SYSTEM GONNA CLOSE
VISIT AGAIN THANK YOU..
```