



Website Analysis Overview Report

October 2017

smartmegh.com



View the full analysis at: <https://pro.similarweb.com>



Global Rank ^① #19,025,617 | Country Rank ^① India #1,188,947 | Category Rank ^① Business and Industry #3,184,530

Website Audience

Total Visits ^①

Jul 2017 - Sep 2017, Worldwide

5,306

-51.28% from last month

Unlock Unique Visitors metrics

Traffic Share ^①

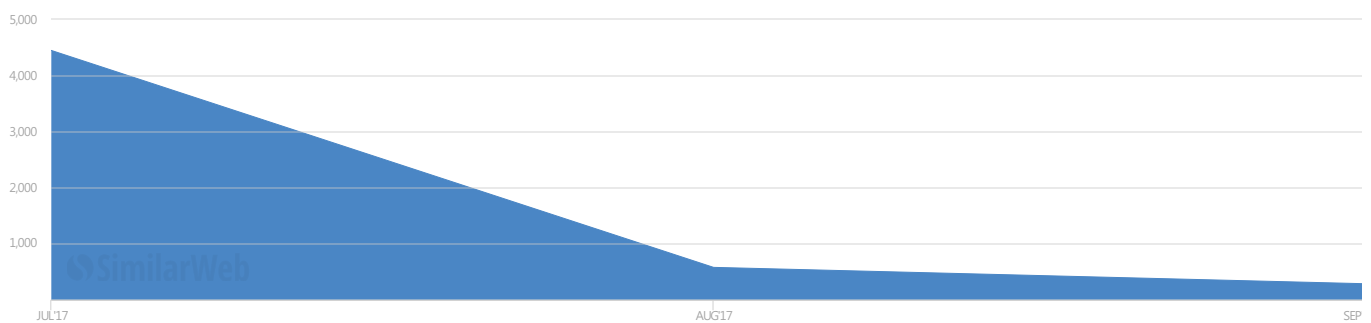
Jul 2017 - Sep 2017, Worldwide



Desktop
 Mobile W

Monthly Visits	< 5,000
Monthly Unique Visitors ^{BETA}	< 5,000
Avg. Visit Duration	00:00:09
Pages / Visit	1.29
Bounce Rate	42.84%

Visits Over Time ^① Last 3 Months | All Traffic



Geography

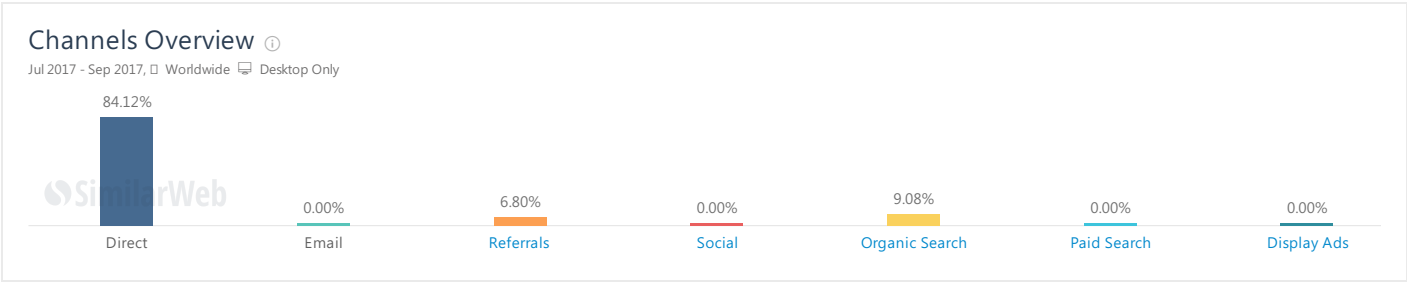


Top 5 Countries ^①

Jul 2017 - Sep 2017, Desktop Only

India	98.39%		-56.6%
Kenya	1.61%		-

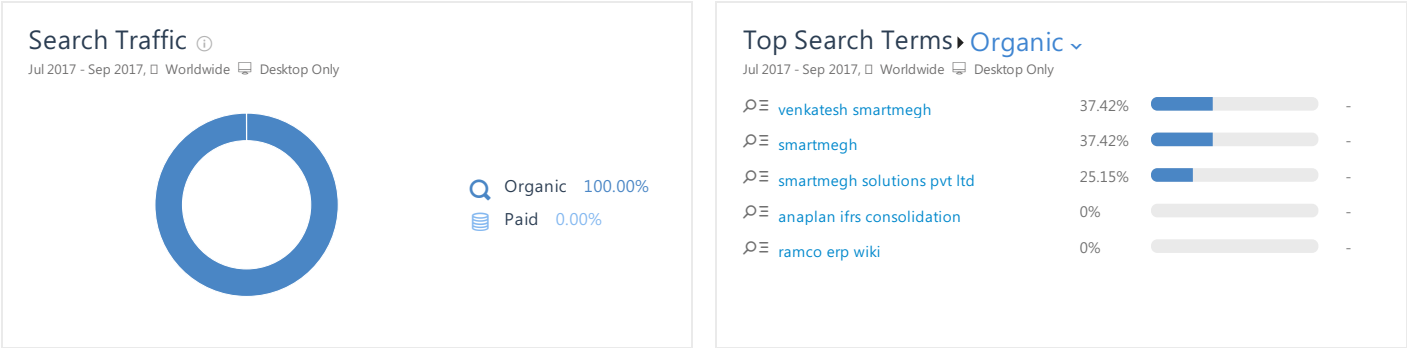
Marketing Mix



Referrals



Search



Social

Social Traffic ⓘ



Display Advertising

Display Ad Network ⓘ



Top Publishers ⓘ



Outgoing Links

Top Links Destination ⓘ



Outgoing Ads

Top Ads Destination ⓘ

