

	Region	Segment	Sales ▾
1.	Central	Consumer	701,892
2.	Central	Corporate	396,437
3.	North	Consumer	267,955
4.	South	Consumer	266,435
5.	Central	Home Office	216,924
6.	South	Corporate	177,709
7.	North	Corporate	163,991
8.	North	Home Office	84,033
9.	South	Home Office	73,106

Grand total

2,348,482

1 - 9 / 9

<

>

Total sales

755K

📈 19.8%

Region ▾

Segment / Sales			
+ Region	Home Office	Corporate	Grand total
Central	216,924	396,437	1,315,253
South	73,106	177,709	517,250
North	84,033	163,991	515,979
Grand total	374,063	738,137	2,348,482

	Sub-Category ▾	Profit
1.	Tables	-20,731
2.	Supplies	6,853
3.	Storage	21,995
4.	Phones	27,631
5.	Paper	7,485
6.	Machines	11,318
7.	Labels	2,636
8.	Furnishings	11,321
9.	Fasteners	3,420
10.	Envelopes	6,463
11.	Copiers	42,775
12.	Chairs	15,489
13.	Bookcases	43,655
14.	Binders	14,703
15.	Art	23,491
16.	Appliances	37,906
17.	Accessories	26,830

1 - 17 / 17

<

>

Order Date (Year ...		Sales ▾
1.	Aug 2014	107,069
2.	Sep 2014	101,325
3.	Nov 2014	91,847
4.	Jun 2013	86,906
5.	Aug 2012	85,111
6.	Dec 2014	83,088
7.	Jun 2014	81,325
8.	Nov 2013	77,746
9.	Sep 2013	69,732
10.	Dec 2012	66,278
11.	Aug 2013	63,124
12.	Dec 2011	62,939
13.	Sep 2011	62,455
14.	Sep 2012	61,777
15.	Dec 2013	60,446
16.	Nov 2012	55,079
17.	Jun 2012	54,760

1 - 48 / 48<>

Select date range ▾

✓ RegionSales

🔍 Type to search

✓ Central1.3M

✓ South517.3K

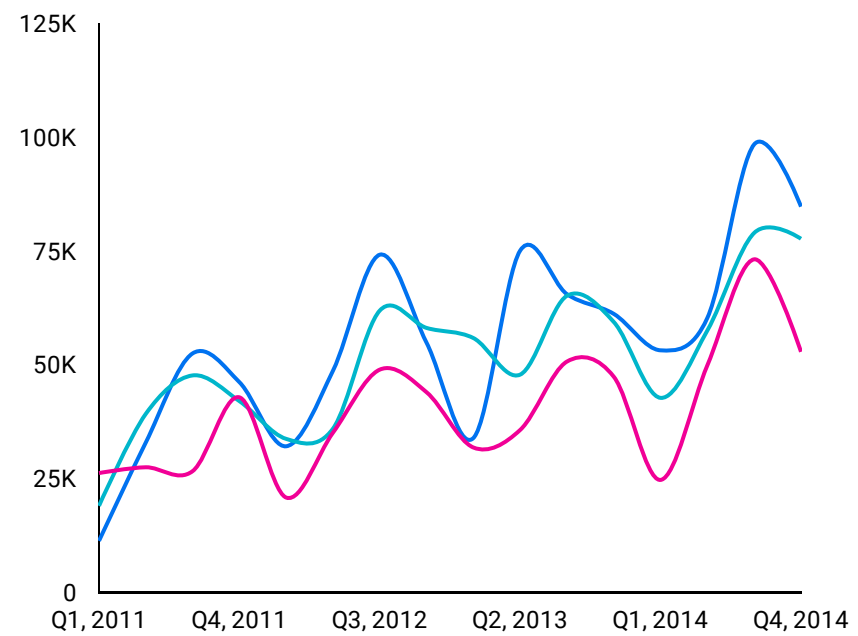
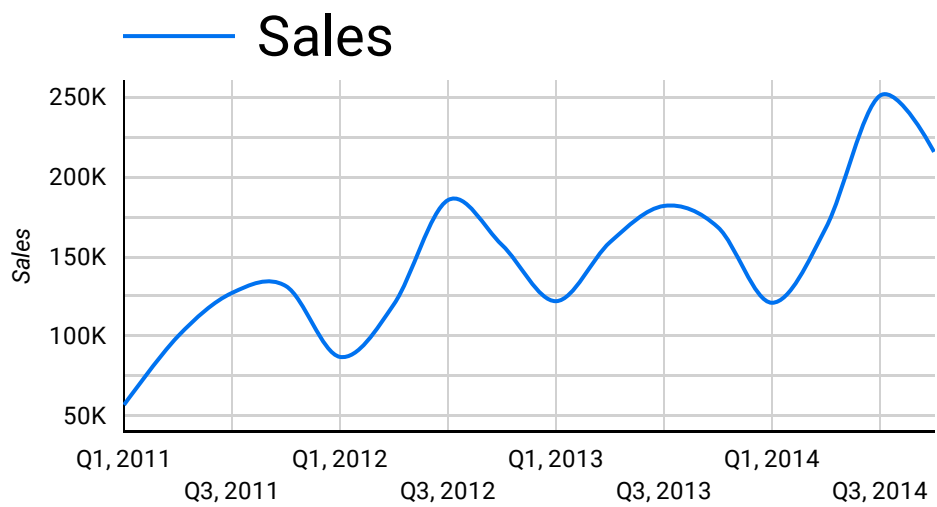
✓ North516K

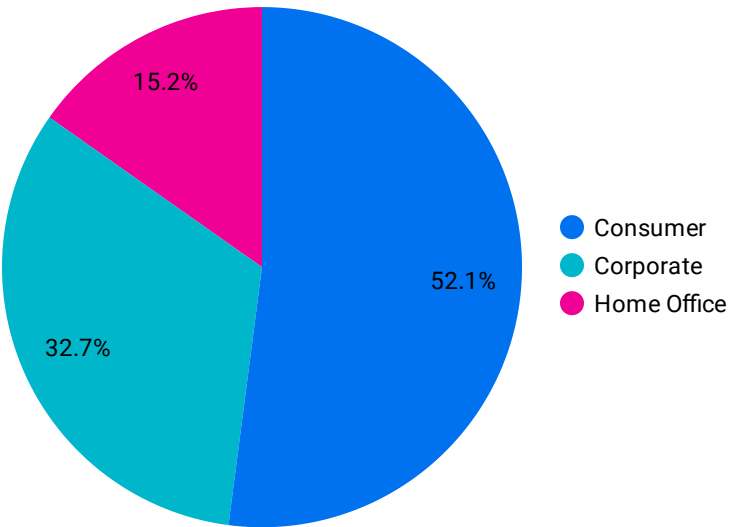
Profit

Equals ▾

Enter a value





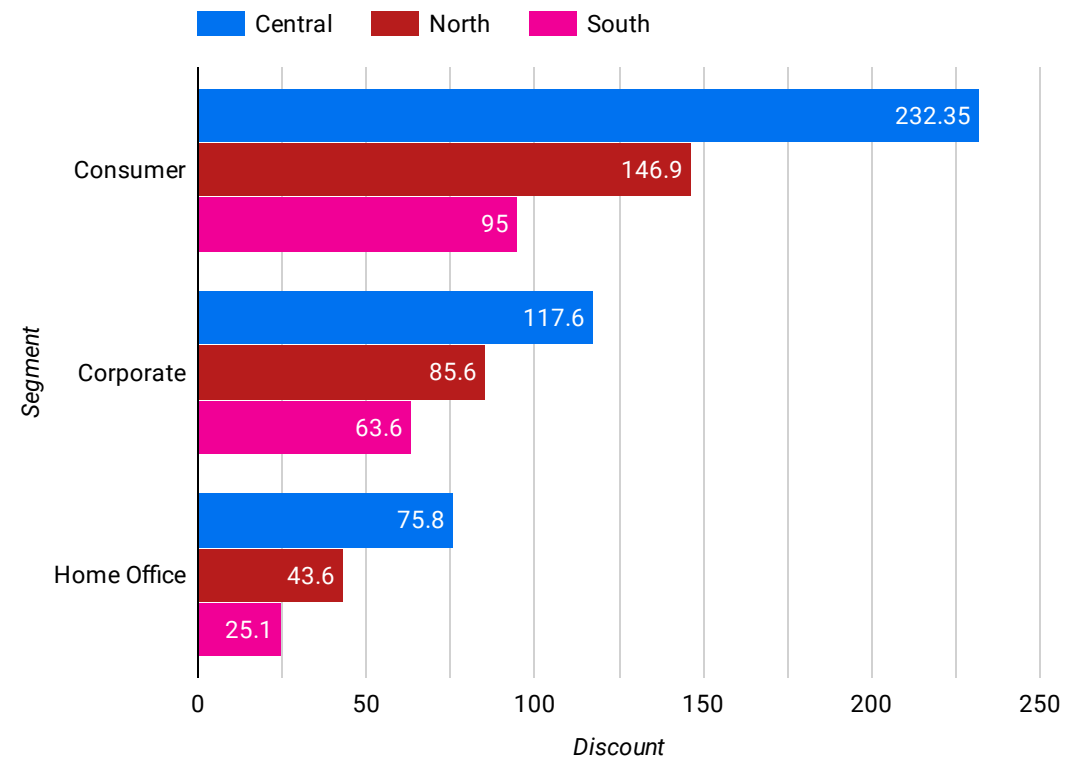
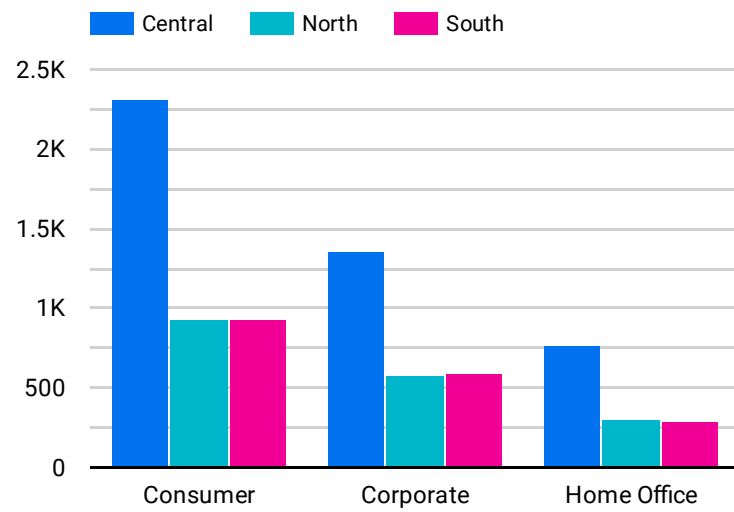


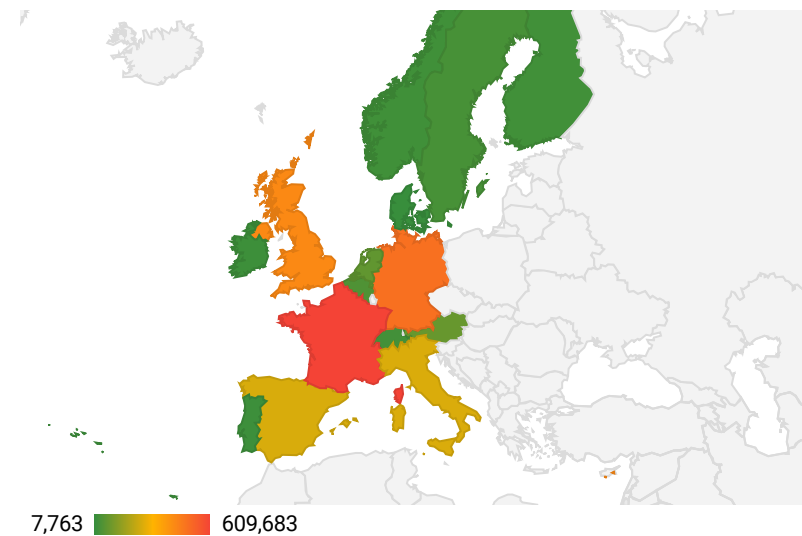
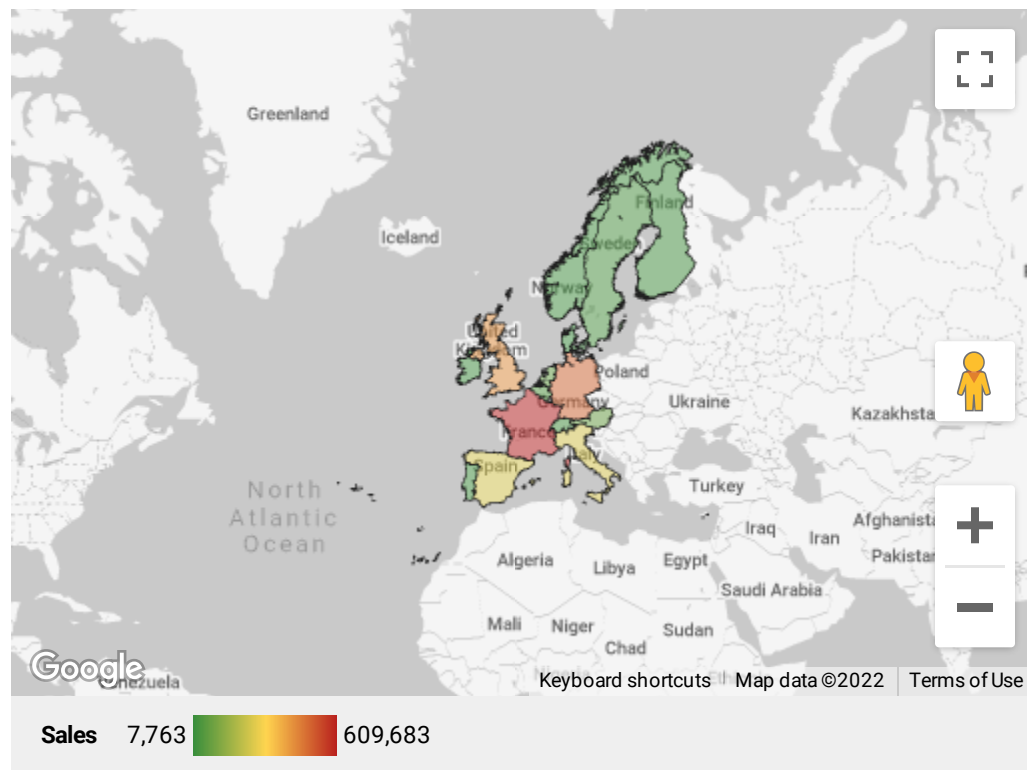
Sales  
2,348,482

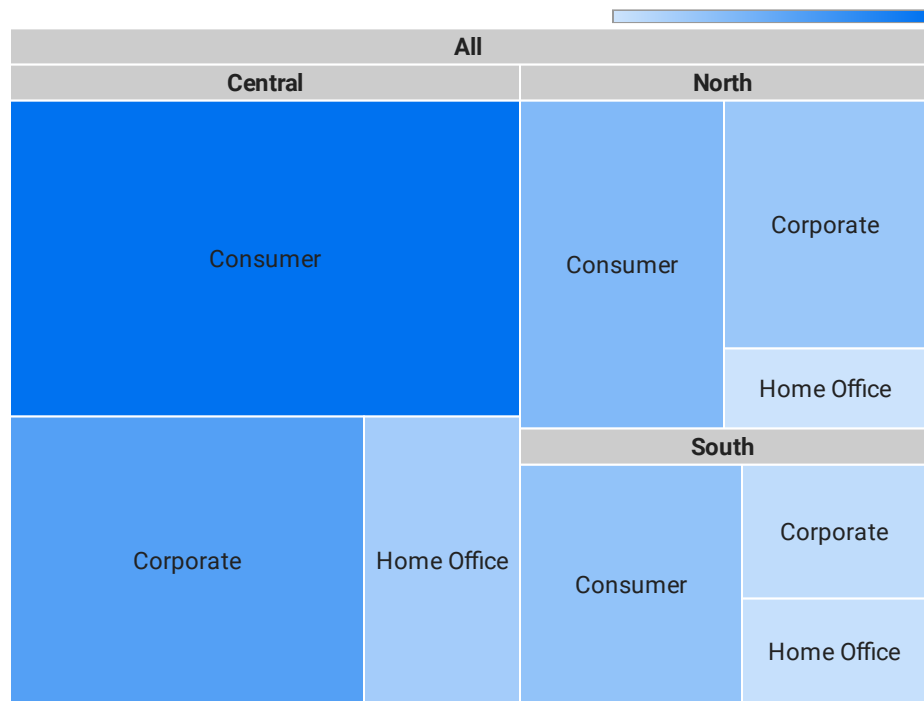
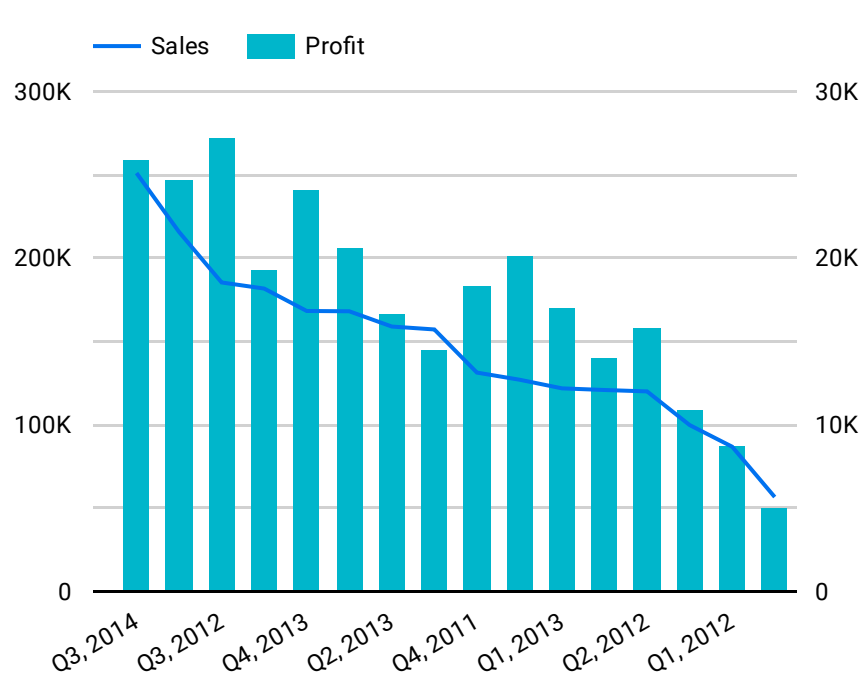
Discount  
885.55

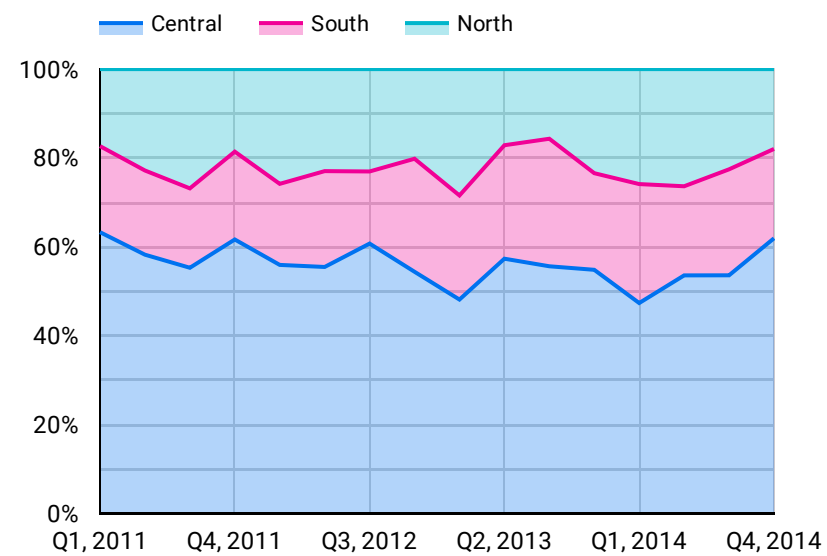
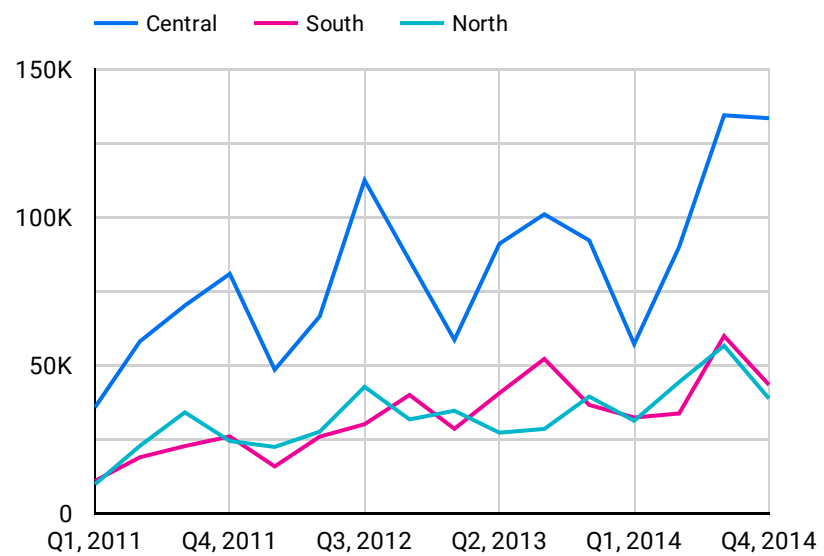
Sub-Category		Profit ▾
1.	Bookcases	43,655
2.	Copiers	42,775
3.	Appliances	37,906
4.	Phones	27,631
5.	Accessories	26,830
6.	Art	23,491
7.	Storage	21,995
8.	Chairs	15,489
9.	Binders	14,703
10.	Furnishings	11,321
11.	Machines	11,318
12.	Paper	7,485
13.	Supplies	6,853
14.	Furniture	6,468

1 - 17 / 17 < >











	Country	Sales ▾
1.	France	609,683
2.	Germany	488,681
3.	United Kingdom	420,497
4.	Italy	252,742
5.	Spain	249,402
6.	Austria	79,382
7.	Netherlands	70,313
8.	Belgium	42,320
9.	Sweden	30,490
10.	Switzerland	24,874
11.	Finland	20,702
12.	Norway	20,529
13.	Ireland	15,998
14.	Portugal	15,106
15.	Denmark	7,763

Region ▾

# EuroMart Stores

Sales  
2.3M

Profit  
283.2K

Quantity  
30.4K

Transactions  
8.0K

profit margin  
12.1%

Total Customer  
792.0

Select date range

Region

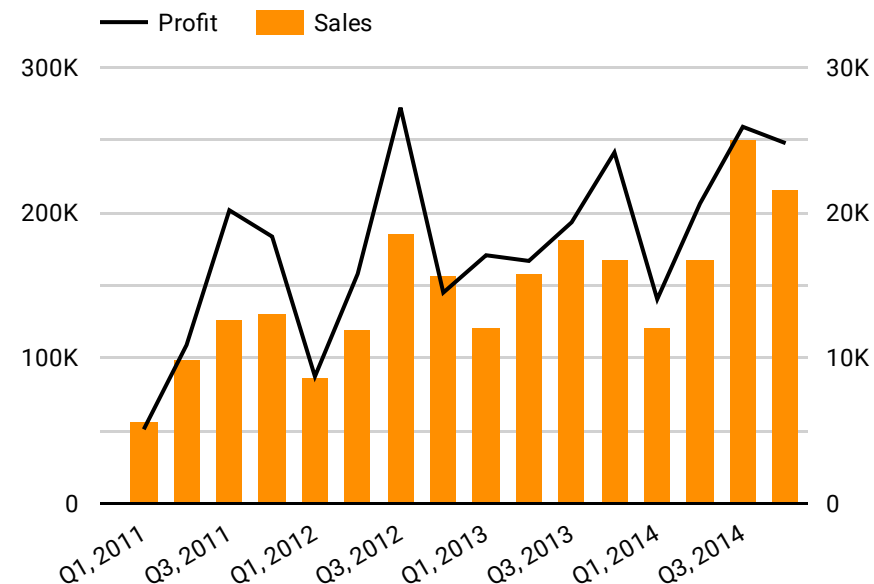
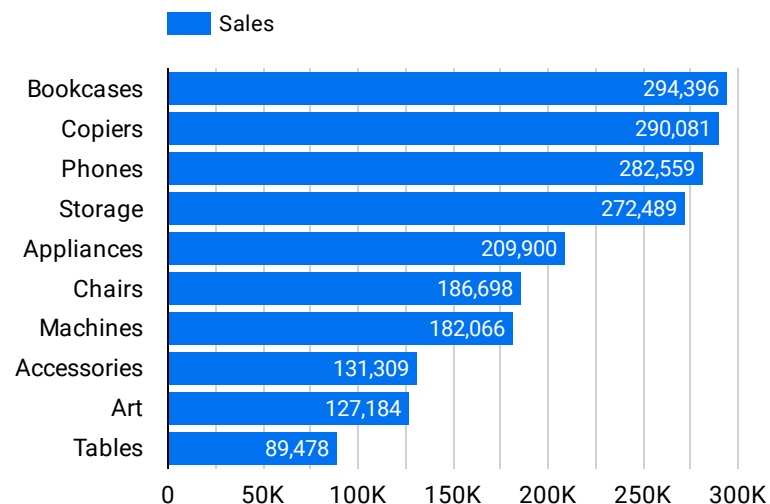
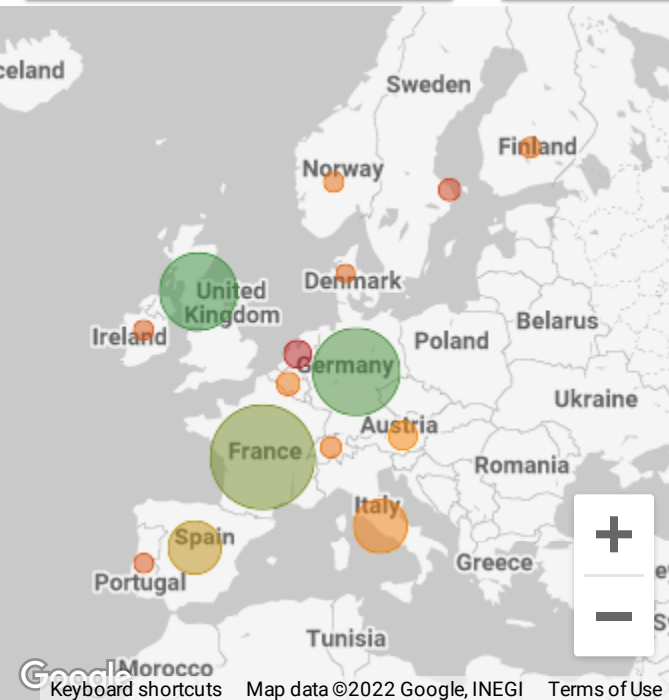
Sales



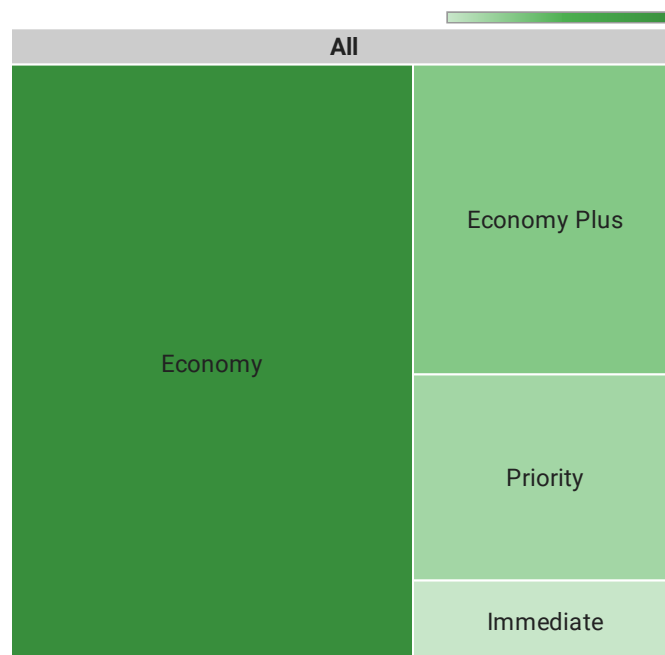
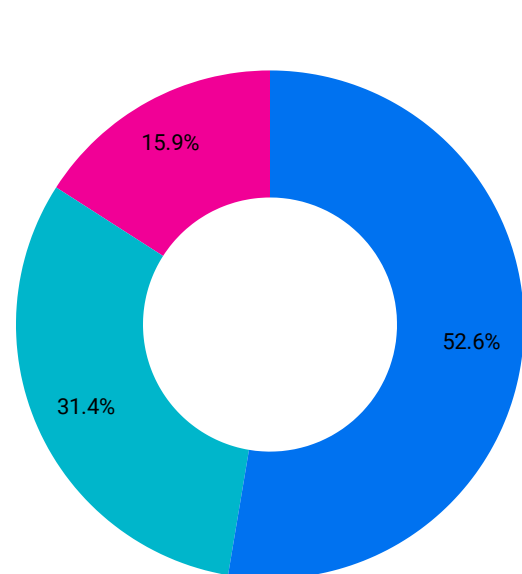
Profit



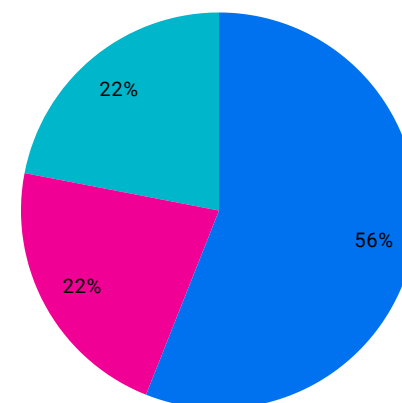
Quantity



Consumer Corporate Home Office



Central South North



Customer Name		Sales
1.	Angie Massengill	
2.	Lola Hughes	
3.	Ashton Charles	
4.	Isaac David	
5.	Philip Newsom	

1 - 5 / 792

< >

	States ▾	Populati...	Area
1.	Texas	28,701,845	null
2.	Ohio	11,689,442	null
3.	New Jersey	8,908,520	null
4.	Michigan	9,995,915	250,493
5.	Florida	21,670,000	170,304
6.	California	39,557,045	423,970
7.	Arizona	7,171,646	295,254
8.	Alaska	737,438	1,717,854