

Store Location

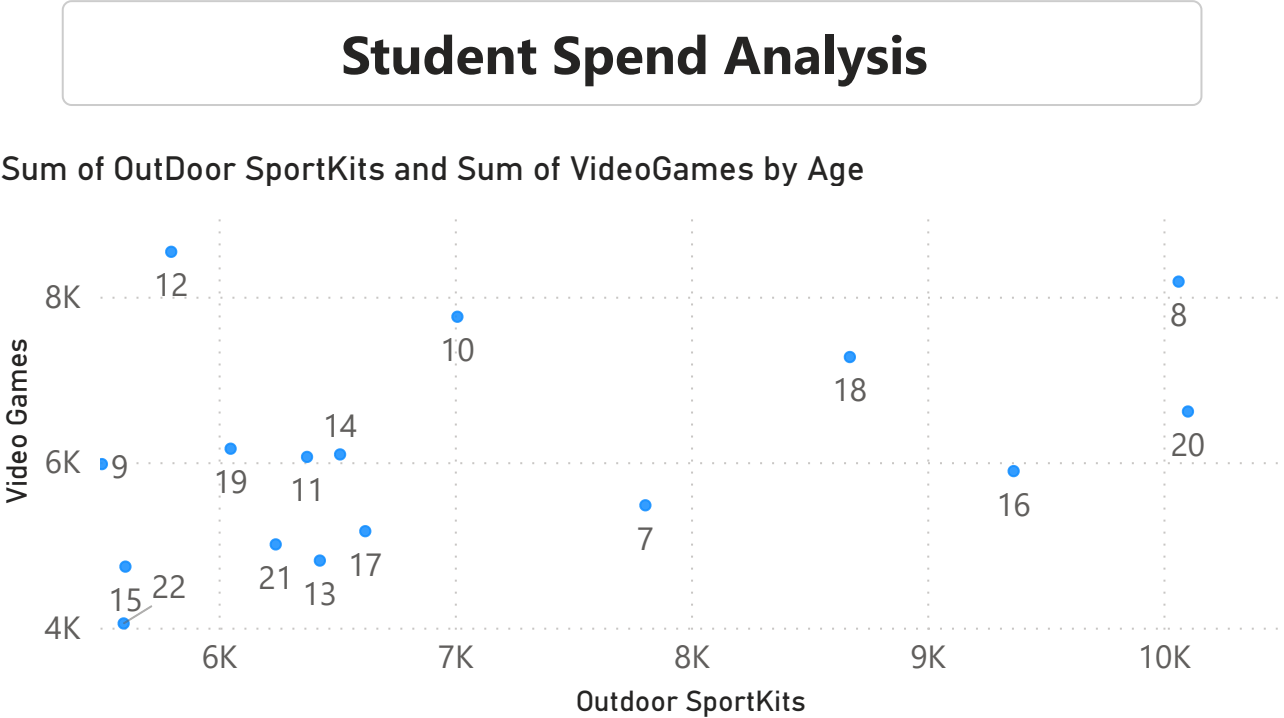
All

Store Setting

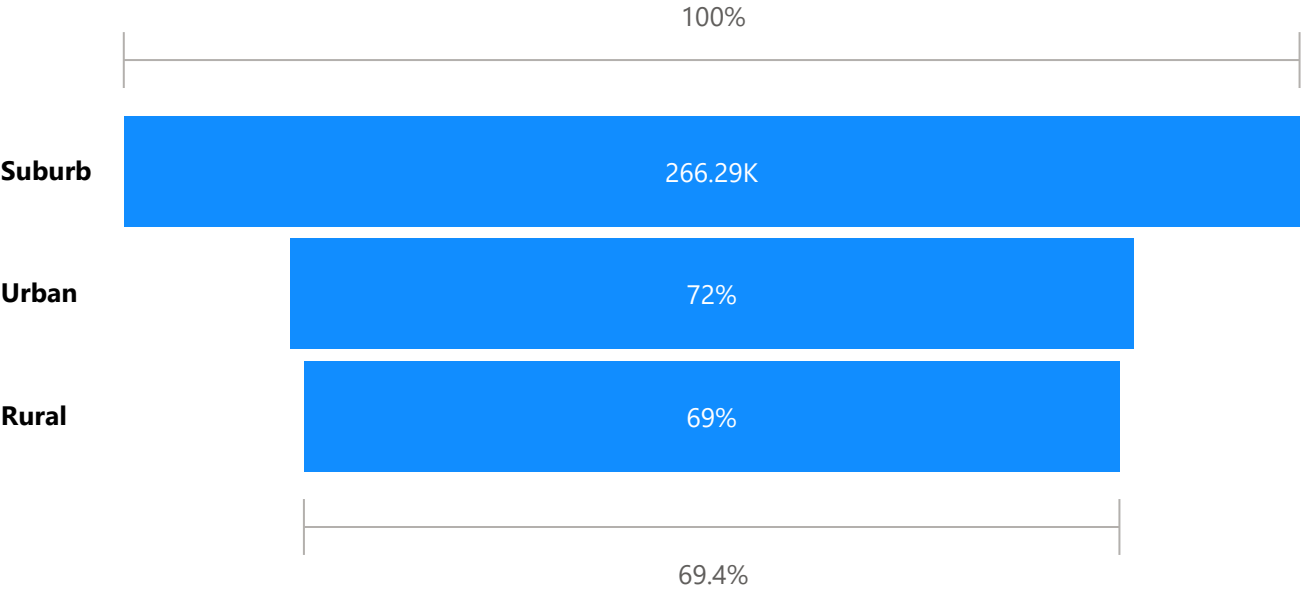
All

Total Amount Of Purchase Based On Stores

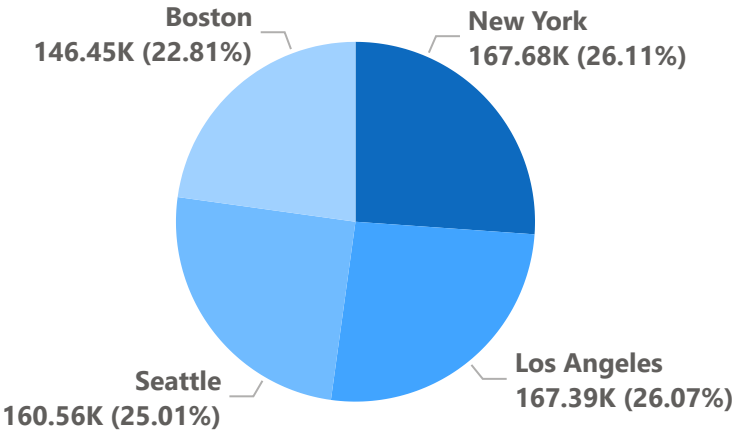
| Store Location | Store Setting | Sum of Total Amount of Purchases |
|----------------|---------------|----------------------------------|
| Los Angeles | Rural | 30,009.48 |
| Seattle | Urban | 33,586.53 |
| Boston | Rural | 42,016.81 |
| Seattle | Rural | 43,228.34 |
| New York | Suburb | 46,284.58 |
| Boston | Urban | 50,595.51 |
| New York | Urban | 51,948.32 |
| Boston | Suburb | 53,835.98 |
| Los Angeles | Urban | 54,964.79 |
| New York | Rural | 69,444.55 |
| Los Angeles | Suburb | 82,419.92 |
| Seattle | Suburb | 83,749.20 |
| Total | | 6,42,084.01 |



Total Amount Of Purchases By Store Setting



Sum of Total Amount of Purchases by Store Location



Outdoor Sports Across Different Ages

| Age | Rural | Suburb | Urban | Total |
|-------|-----------|-----------|-----------|-------------|
| 20 | 3,370.44 | 3,111.24 | 3,621.95 | 10,103.63 |
| 8 | 1,485.23 | 5,198.76 | 3,380.07 | 10,064.06 |
| 16 | 2,267.56 | 4,660.62 | 2,437.52 | 9,365.70 |
| 18 | 2,513.88 | 4,417.54 | 1,740.91 | 8,672.33 |
| 7 | 3,232.70 | 2,343.82 | 2,230.18 | 7,806.70 |
| 10 | 866.29 | 3,128.24 | 3,016.29 | 7,010.82 |
| 17 | 253.79 | 2,962.89 | 3,404.16 | 6,620.84 |
| 14 | 2,282.82 | 1,925.39 | 2,305.94 | 6,514.15 |
| 13 | 1,916.92 | 2,353.29 | 2,158.33 | 6,428.54 |
| 11 | 1,834.96 | 2,826.51 | 1,712.76 | 6,374.23 |
| 21 | 756.32 | 4,171.83 | 1,313.52 | 6,241.67 |
| 19 | 2,094.33 | 2,479.28 | 1,477.14 | 6,050.75 |
| 12 | 815.53 | 2,435.98 | 2,547.73 | 5,799.24 |
| 15 | 2,590.77 | 2,678.28 | 336.36 | 5,605.41 |
| 22 | 1,571.70 | 2,307.84 | 1,718.32 | 5,597.86 |
| 9 | 2,181.19 | 1,692.67 | 1,631.93 | 5,505.79 |
| Total | 30,034.43 | 48,694.18 | 35,033.11 | 1,13,761.72 |

Indoor sports and Video games spent across the different age groups

Undo Redo Clear selection Isolate Exclude Stop filtering

ALL ROWS754

FILTERED0

SELECTED0

CHART

Grid

Scatter

Density

Column

Bar

Treemap

Strips

Stacks

COLUMN MAPPING

X Axis

InDoor SportKits

Y Axis

VideoGames

Z Axis

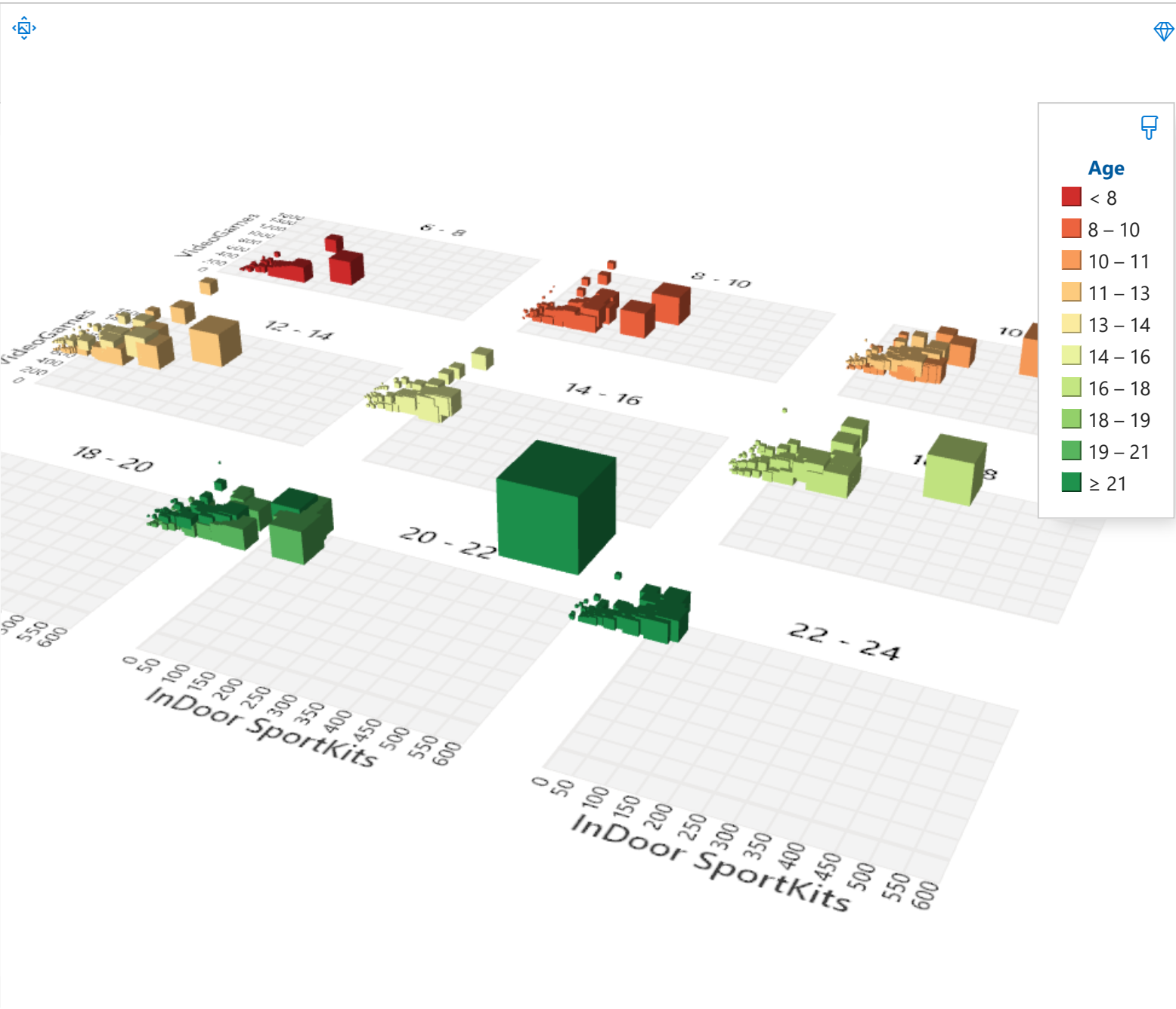
Age

Color by

Age

Size by

InDoor SportKits



Help Q&A understand... Add synonyms now

Ask a question about your data

Try one of these to get started

- show student surveys
- count student surveys
- how many student surveys are there
- total student survey OutDoor SportKit
- count 'student survey'\$FilterDatabase store locations

Show all suggestions