

Credit Card Transaction Report

Revenue

55M

Transaction Amount

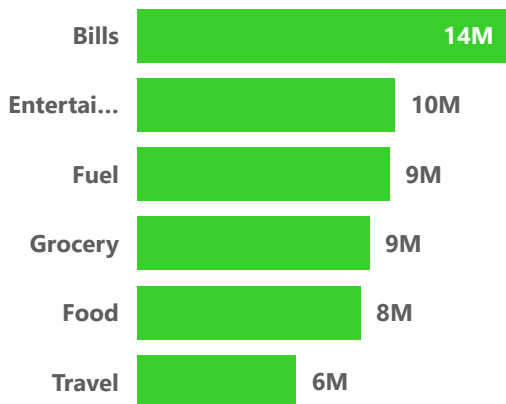
45M

Total Interest

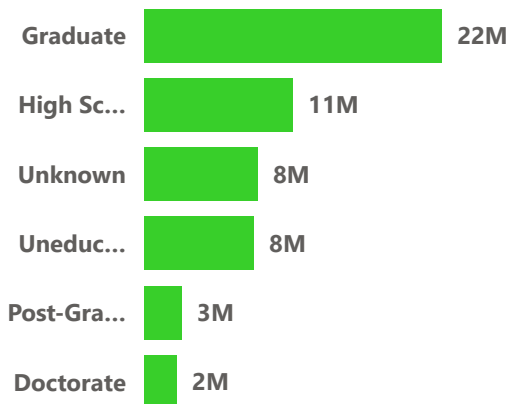
8M

Card Category	Total Revenue	Total Transaction Amount	Total Interest
Blue	46139398	36957875	6,495,887.74
Gold	2454072	2024078	373,784.16
Platinum	1135608	953314	161,629.05
Silver	5586332	4586746	812,081.28
Total	55315410	44522013	7,843,382.23

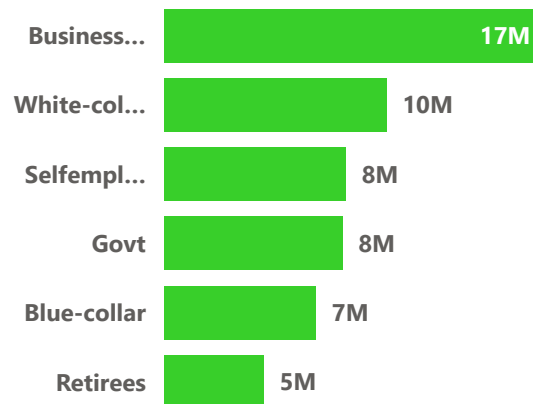
Revenue by Expenditure Type



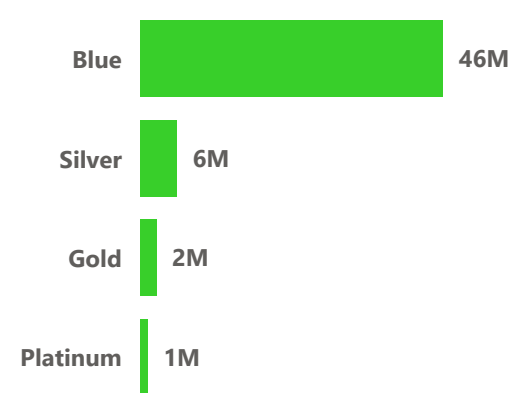
Revenue by Education Type



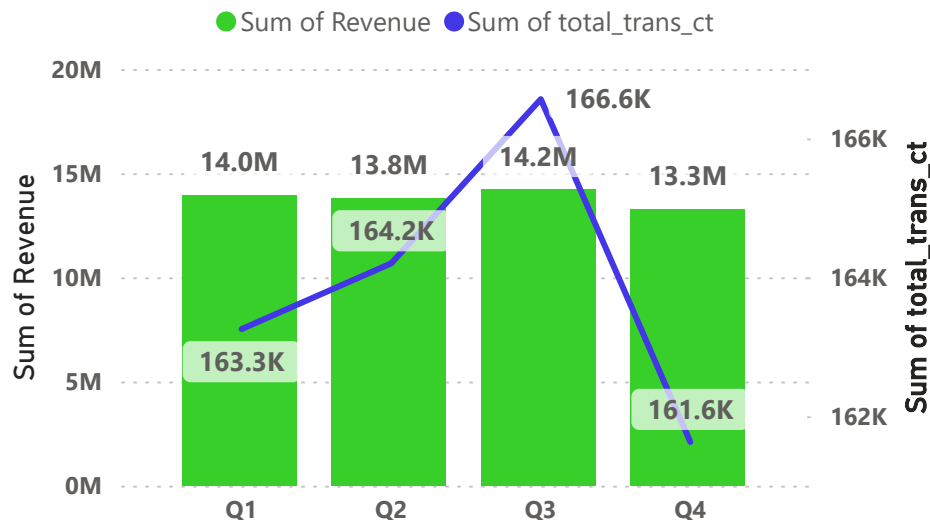
Revenue by Customer Job



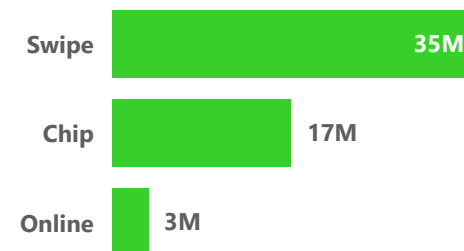
Revenue by Card Type



QTR Revenue and Total trans Count



Revenue by Chip Use



Week_start_date

All

Q4

Q3

Q2

Q1

F

M

Credit Card Customer Report

Revenue

55M

Income

576M

CSS

3.2

Q4

Q3

Q2

Q1

Week_start_date

All

M

30M

F

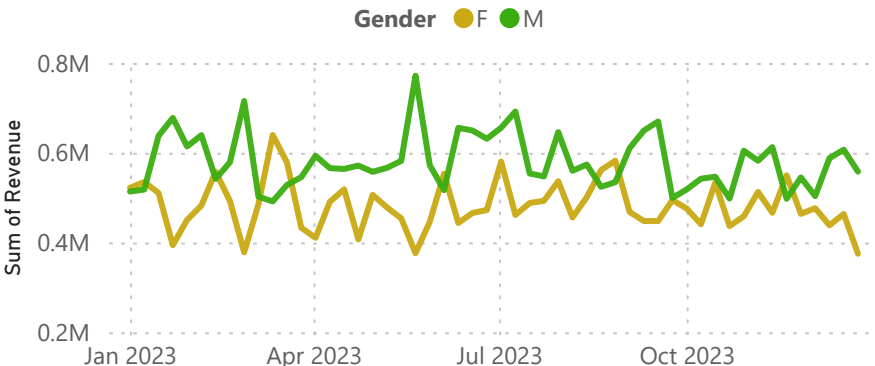
25M

Swipe

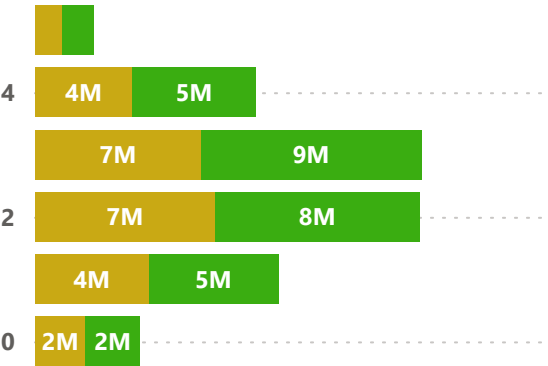
Online

Chip

Revenue by Week

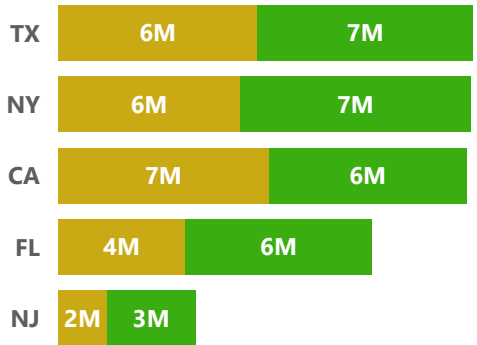


Revenue by Dependent

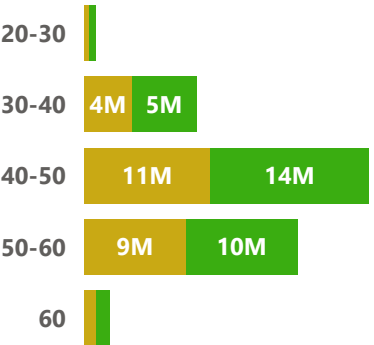


Job	Total Revenue	Total Income	Interest
Blue-collar	6904279	72262158	952,800.57
Businessman	17387832	186959919	2,539,390.31
Govt	8111701	88773989	1,160,016.37
Retirees	4535184	48675030	630,359.24
Total	55315410	575914439	7,843,382.23

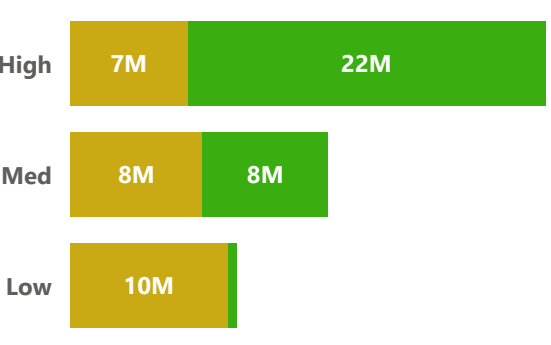
Revenue by State



Revenue by Age Group



Revenue by Income Group



Revenue by Education

