



RAASU ENTERPRISES

AVAILABLE PAVERS



Brick



Cross Dumble



Cube



I shape



Fan



Zig Zag



Arrow



Penta



Nana



3C



2C



Rectangle



3C



Star 1



Star 2

•Different designs and Sizes Available Contact for More Details



RAASU ENTERPRISES

RUBBER MOULD PAVERS

ZIG ZAG



TRI PAVERS



Material: Cement

Thickness: 60 mm

Coverage area (application): Outdoor



RAASU ENTERPRISES

RUBBER MOULD PAVERS

5 SERIES PAVERS

Material: Cement

Thickness: 60 mm

Coverage area (application): Outdoor






RAASU ENTERPRISES

RUBBER MOULD PAVERS

Wave pool / Flexi Pavers



Material: Cement

Thickness: 60 mm

Coverage area (application): Outdoor



RAASU ENTERPRISES

STEEL MOULD PAVERS

I SHAPE



- **Colour:** Red & Grey(Shown in the picture)
- **Thick:** 60 mm (+ - 2 to 3 mm)
- **Coverage:** 100 Sft. 314 Nos
- **Application:** Driveways, Residential Commercial Complex Out Door Parking, Garage
- Different designs and Sizes Available



RAASU ENTERPRISES

Rubber MOULD PAVERS

I SHAPE




- **Colour:** Red & Grey(Shown in the picture)
- **Thick:** 60 mm (+ - 2 to 3 mm)
- **Coverage:** 100 Sft. 314 Nos
- **Application:** Driveways, Residential Commercial Complex Out Door Parking, Garage
- Different designs and Sizes Available



RAASU ENTERPRISES

Grass Pavers



Material: Cement

Thickness and Size: 12x12x60mm & 600x400x80mm

Coverage area (application): Grass Pavers



RAASU ENTERPRISES

Saucer N Kerb 600x300xM309

Material: Cement

Thickness and Size: 600x300 – M30/M40

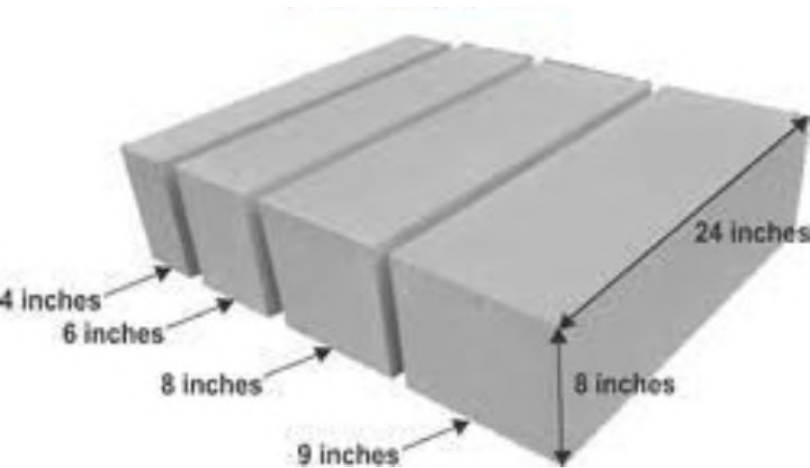
Coverage area (application): Water Drain





RAASU ENTERPRISES

Weight Less Ash Bricks



Technical Specifications

| TYPE | Length | Height/ Width | Thickness |
|-------|--------|---------------|-----------------------------------|
| Block | 600 mm | 200mm | 100 ,125,150,200,225,250 & 300 mm |





Interlock Brick



Concrete Interlock Brick



Clay Interlock Brick

- **Colour:** Red & Grey (Shown in the picture)
- **Thick:** 60 & 80 mm (+ - 2 to 3 mm)
- **Coverage:** 100 Sft. 314 Nos
- **Application:** Wall construction and building construction.
- Different designs and Sizes Available



RAASU ENTERPRISES

KERB STONE



Precast 450/450/150 mm



Pre cast 600/450/100 mm

PCC Other sizes available are :


Kerbstones 600*300*100mm

Kerbstones 100/300/600

Kerbstones 125/300/600

Kerbstones 150/300/450

Kerbstones 150/450/450



Hydraulic 330/430/140 mm



- **Colour:** Grey(Shown in the picture)

- **Thick:** Different size available

- **Application:** Driveways, Residential Commercial Complex Out Door Parking, Garage

- Different designs and Sizes Available



RAASU ENTERPRISES

Readymade Drainage Pathway & Slabs



Material: Cement

Thickness and Size: Varies

Coverage area (application): Drainage



RAASU ENTERPRISES

RCC RINGS / CHAIRS / DRAINCOVER



- **Colour:** Grey(Shown in the picture)
- **Thick:** Different size available
- **Application:** well
- Different designs and Sizes Available



CHAIRS



DRAINCOVER



RAASU ENTERPRISES

COMPOUND WALLS



- **Colour:** Grey(Shown in the picture)
- **Thick:** Different size available
- **Application:** WALL
- Different designs and Sizes Available



RAASU ENTERPRISES

Pebbles / Gravels



- **Colour:** Grey(Shown in the picture)
- **Thick:** Different size available
- **Application:** WALL
- Different designs and Sizes Available