


DASHBOARD TITLE

Utilization corresponding to Gender



Total\_Amt\_Chng\_Q4\_Q1 for Actual

7,695.92

Total\_Amt\_Chng\_Q4\_Q1

Total\_Ct\_Chng\_Q4\_Q1 for Actual

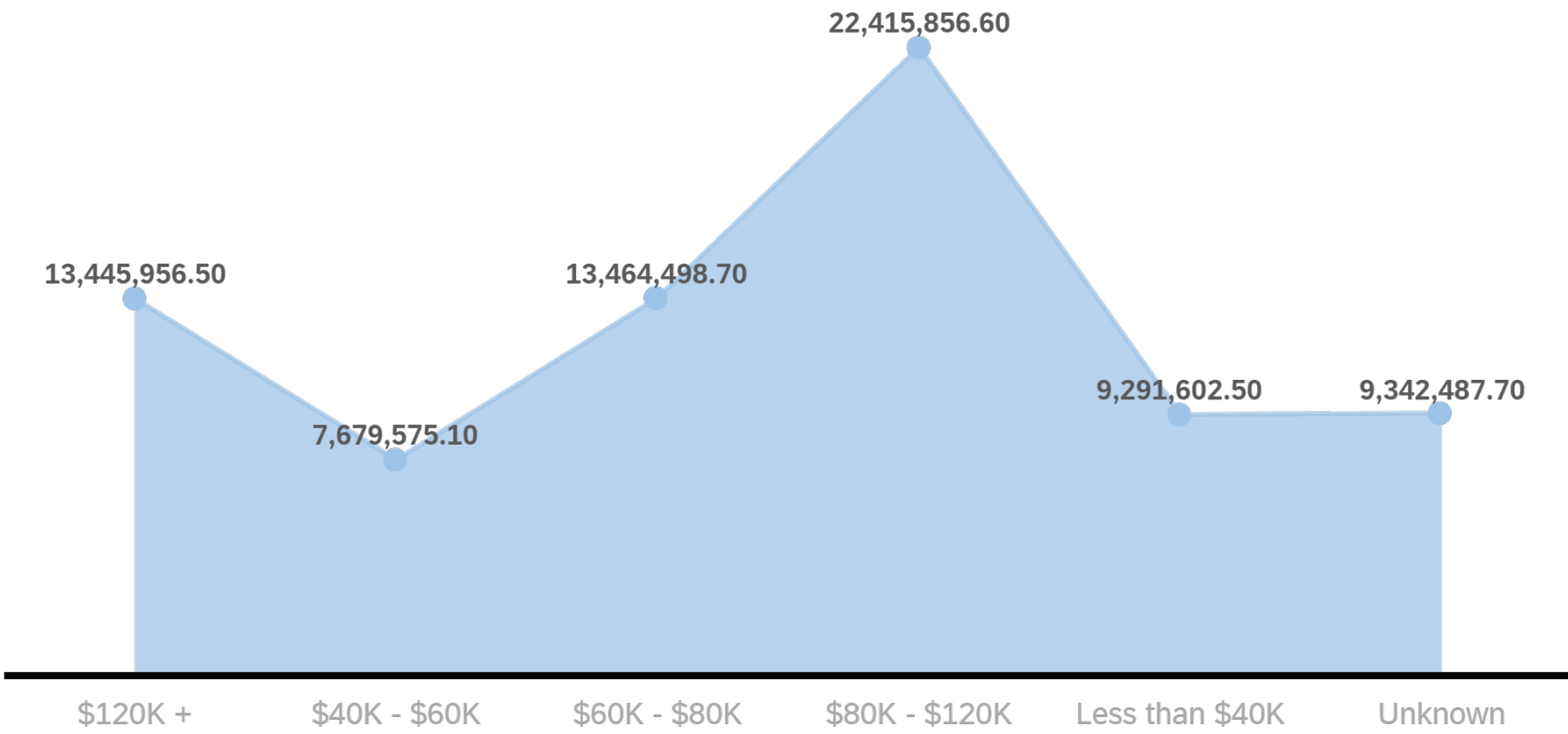
7,212.68

Total\_Ct\_Chng\_Q4\_Q1

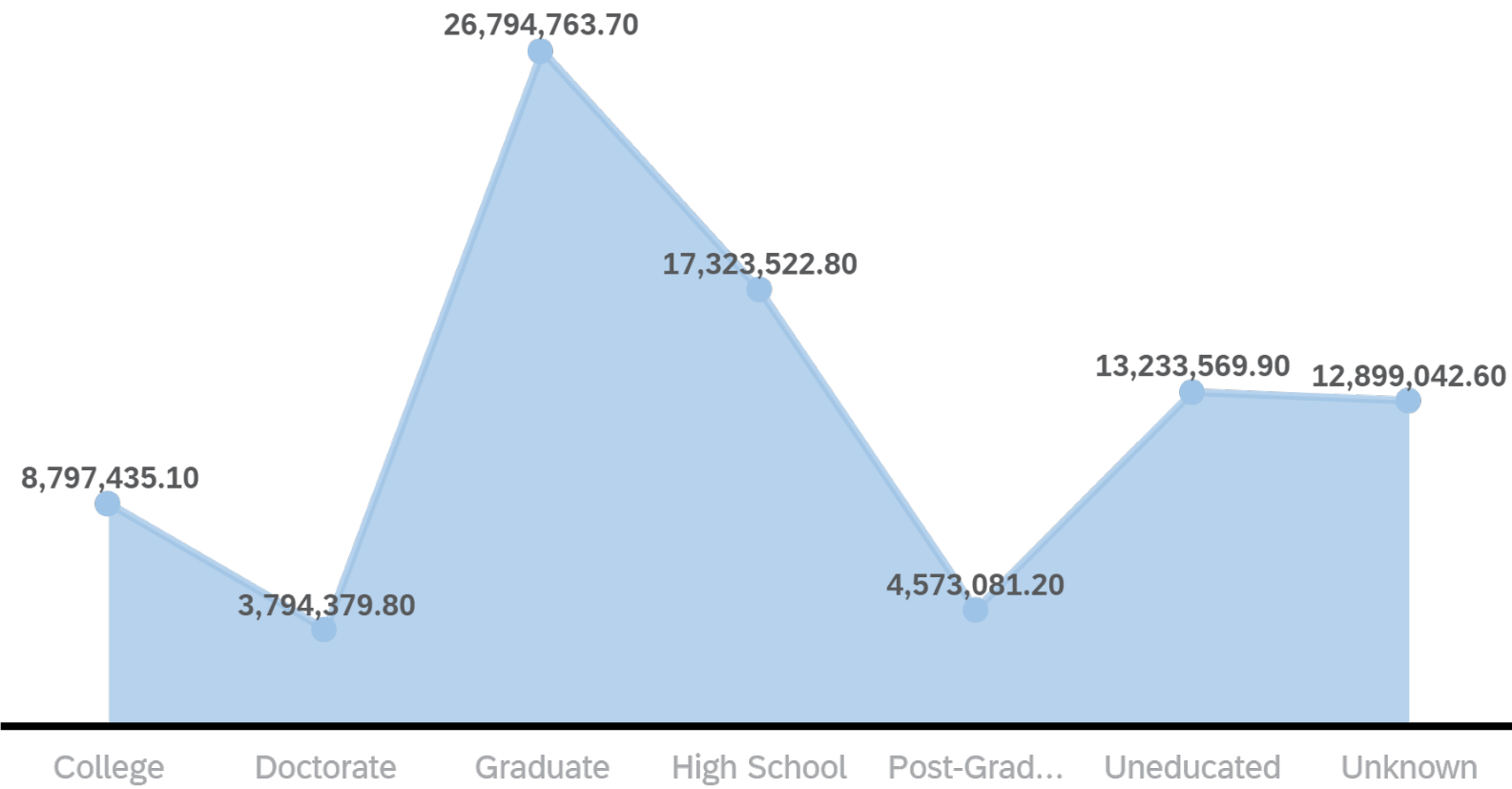
Attrition per Card Category



Avg\_Open\_To\_Buy per Income\_Category for Actual

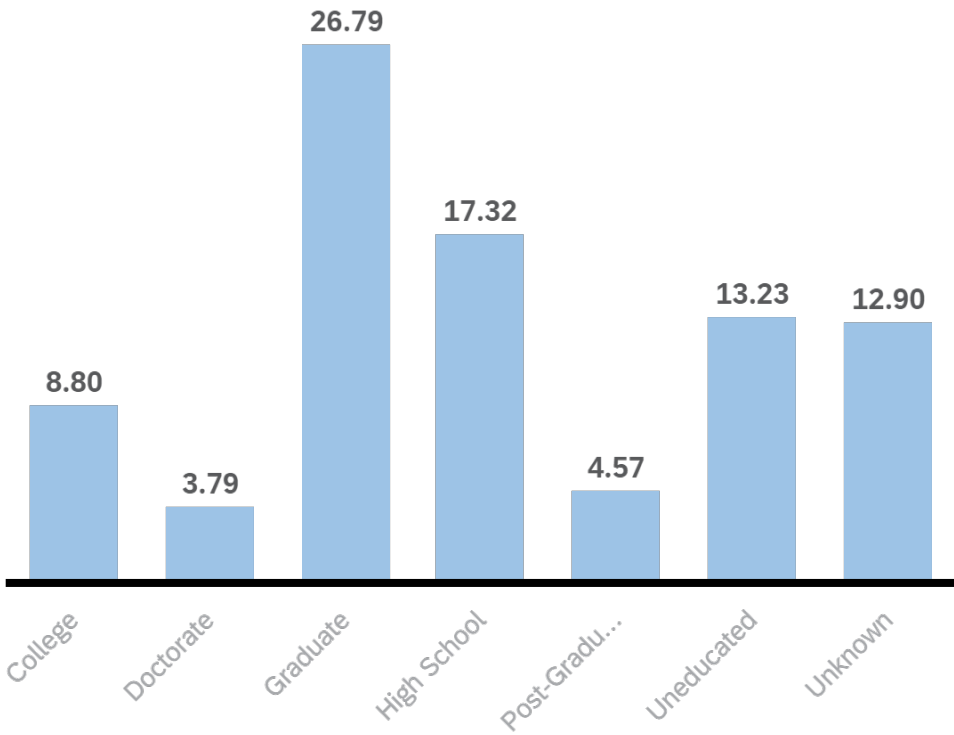


Credit\_Limit per Education\_Level

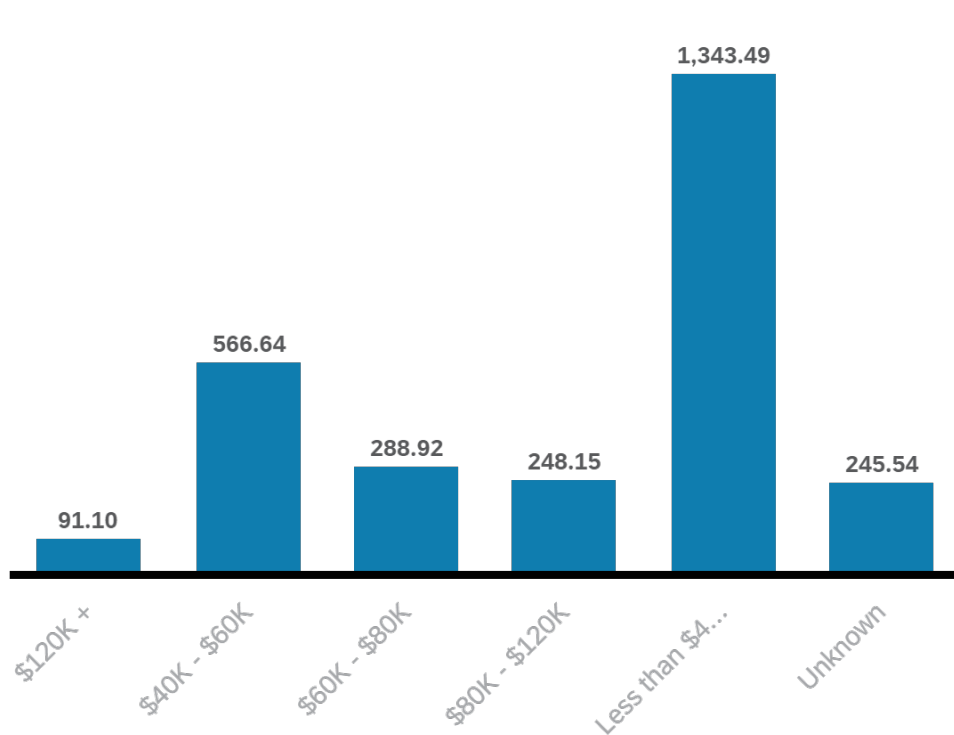


Credit\_Limit per Education\_Level for Actual

in Million



Avg\_Utilization\_Ratio per Income\_Category for Actual



Aug 1, 2023

Card\_Category

- ☒ All
- ☒ Blue
- ☒ Gold
- ☒ Platinum
- ☒ Silver

# Appendix

## Customer Churn

https://guided-experience-sac-us10.cfapps.us10.hana.ondemand.com/sap/fpa/ui/tenants/f9f30/bo/story/55F95D8746AEEA1A0E0B9504AB1855DB

Page 1

Page Filter

Model	Dimension	Value
BankChurners Model	Card_Category	(All)

Utilization corresponding to Gender

Model	Dimension	Value
BankChurners Model	Category	Actual

Total\_Ct\_Chng\_Q4\_Q1 for Actual

Model	Dimension	Value
BankChurners Model	Category	Actual

Credit\_Limit per Education\_Level for Actual

Model	Dimension	Value
BankChurners Model	Category	Actual

Avg\_Utilization\_Ratio per Income\_Category for Actual

Model	Dimension	Value
BankChurners Model	Category	Actual

Total\_Amt\_Chng\_Q4\_Q1 for Actual

Model	Dimension	Value
BankChurners Model	Category	Actual

Avg\_Open\_To\_Buy per Income\_Category for Actual

Model	Dimension	Value
BankChurners Model	Category	Actual