



Overall



Vehicle Type



Revenue



Cancellation



Ratings

Date

7/1/2024



7/30/2024



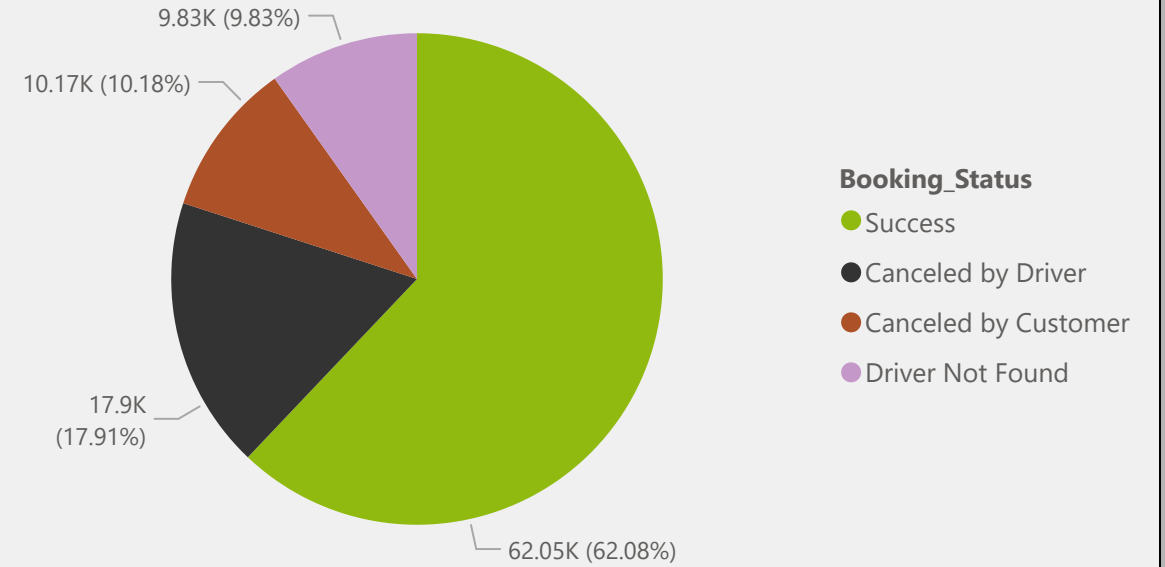
Total Bookings

99952

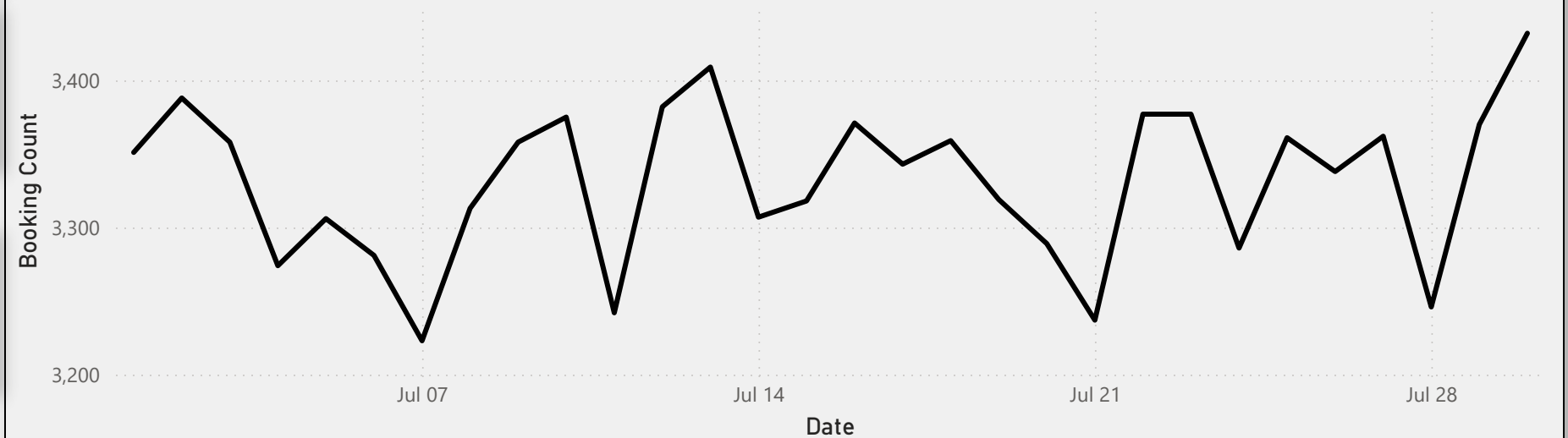
Total Booking Value

34M

Booking Status Breakdown



Ride Volume Over Time





Overall



Vehicle Type



Revenue



Cancellation



Ratings

7/1/2024



7/30/2024



Vehicle Type	Total Booking Value	Success Booking Value	Avg. Distance Travelled	Total Distance Travelled
 Prime Sedan	5.07M	5.07M	25.00	228K
 Prime SUV	4.72M	4.72M	24.91	217K
 Prime Plus	4.88M	4.88M	25.01	221K
 Mini	4.75M	4.75M	24.99	220K
 Auto	4.87M	4.87M	10.04	89K
 Bike	4.84M	4.84M	24.93	221K
 E-Bike	4.90M	4.90M	25.14	224K



Overall



Vehicle Type



Revenue

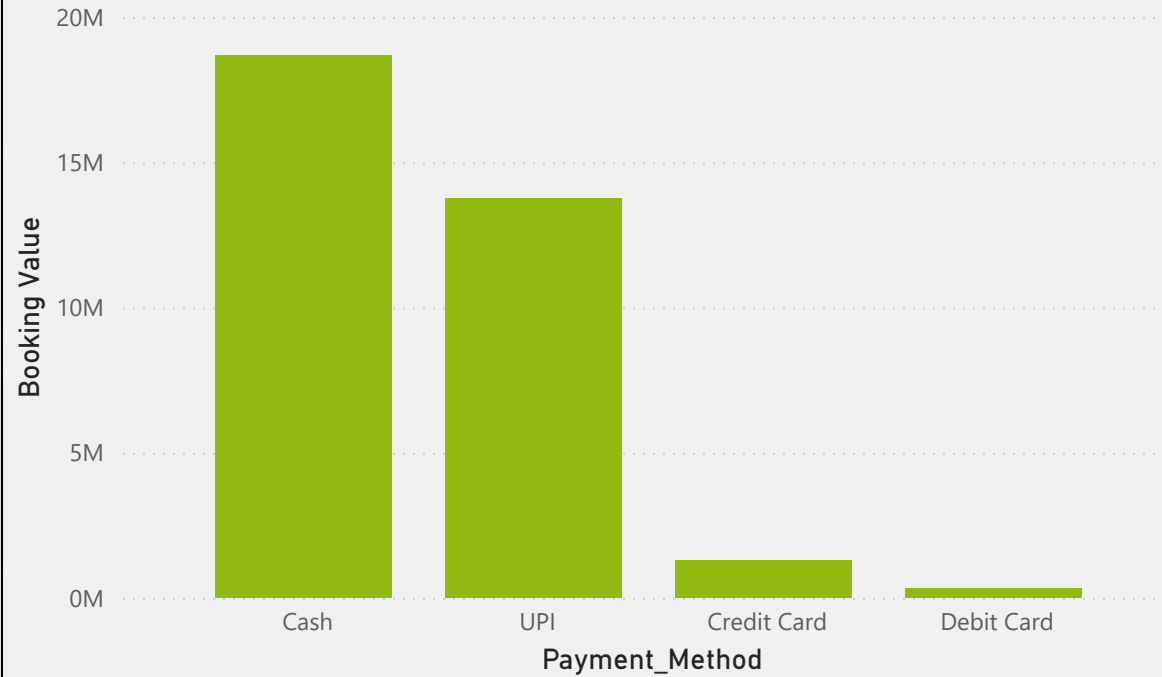


Cancellation



Ratings

Revenue by Payment method



Date

7/1/2024



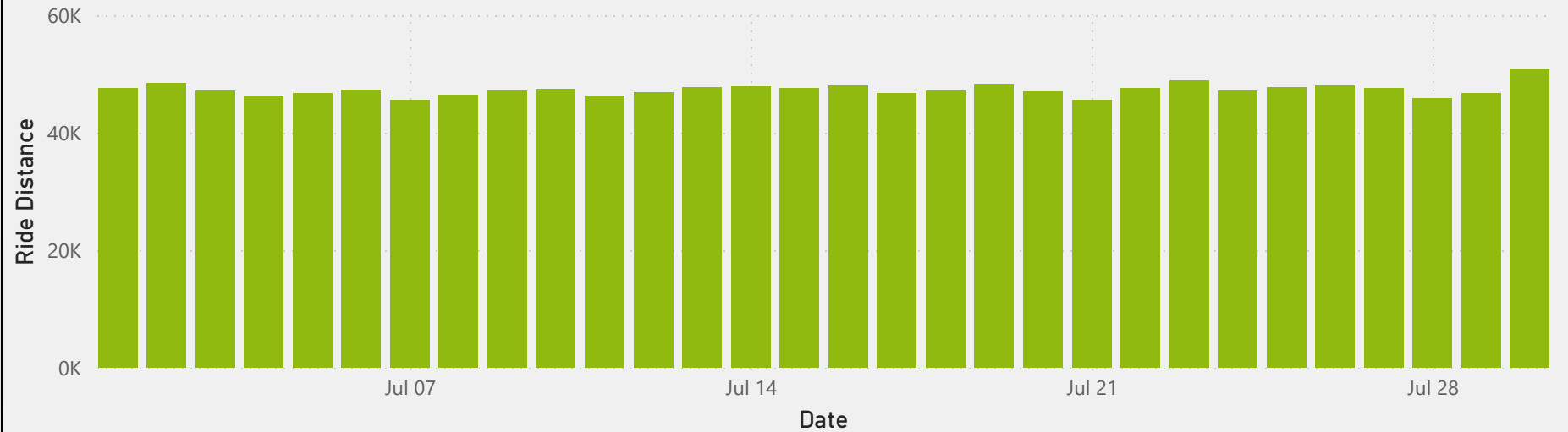
7/30/2024



Top 5 Customers

Customer_ID	Sum of Booking_Value
CID588543	5007
CID635848	4976
CID785112	5081
CID933539	5314
CID974848	5107
Total	25485

Revenue by Payment method





Overall



Vehicle Type



Revenue



Cancellation



Ratings

Date

7/1/2024



7/30/2024



Total Bookings

99952

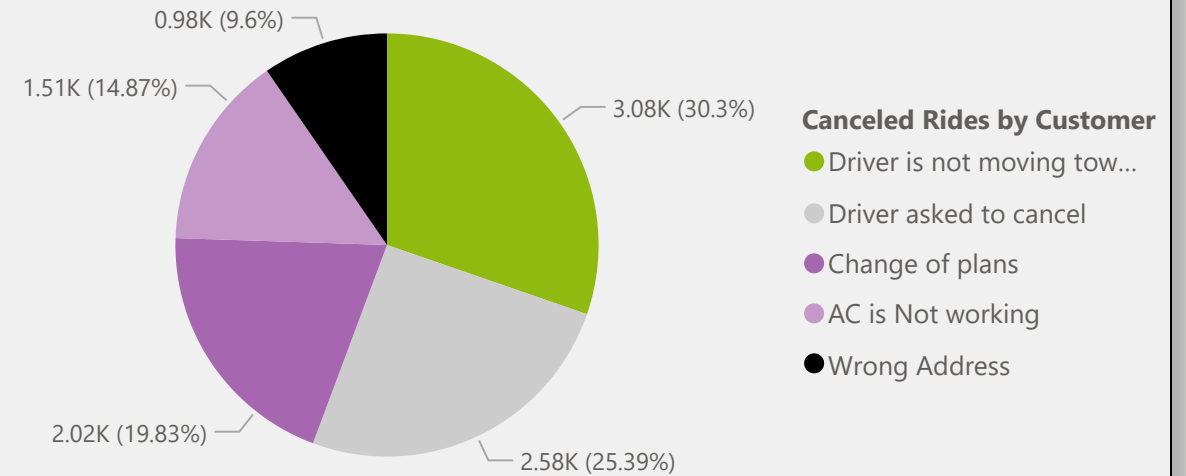
Success Bookings

62053

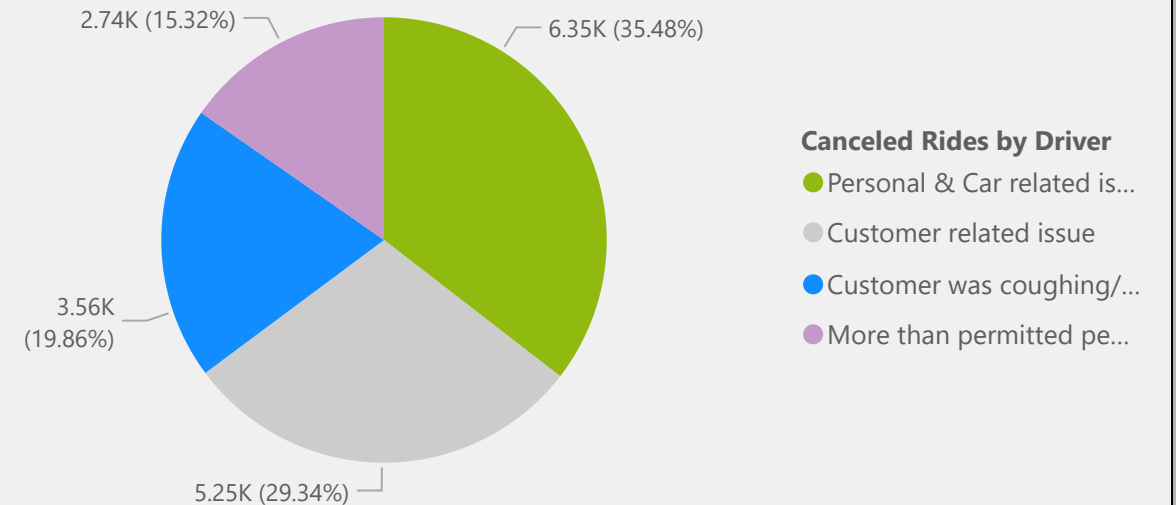
Canceled Bookings

28073

Canceled Rides by Customer



Canceled Rides by Driver





Overall



Vehicle Type



Revenue



Cancellation



Ratings

Date

7/1/2024



7/30/2024



Driver Ratings

Prime Sedan	Prime SUV	Prime Plus	Mini	Auto	Bike	E-Bike
3.99	4.01	4.00	3.99	4.00	3.98	4.01

Customer Ratings

Prime Sedan	Prime SUV	Prime Plus	Mini	Auto	Bike	E-Bike
4.00	4.00	4.01	4.00	4.00	3.99	3.99