

Bank Data Analysis

62M

Total Balance

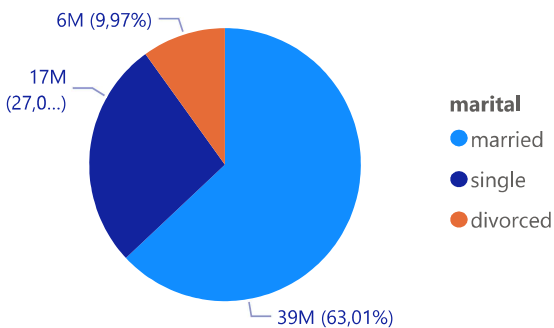
102K

Max of balance

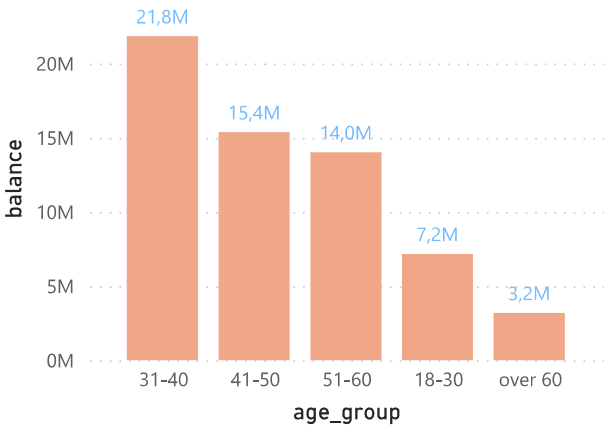
-8019

Min of balance

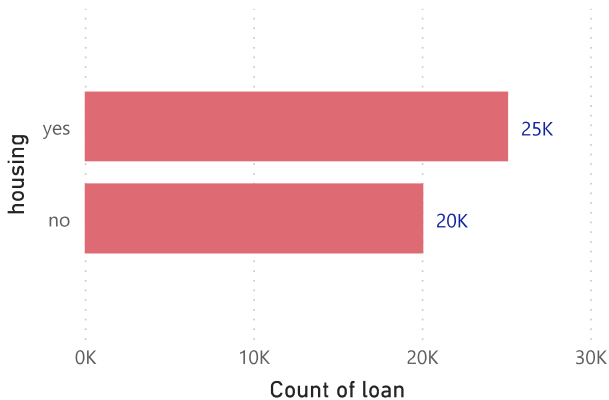
balance by marital



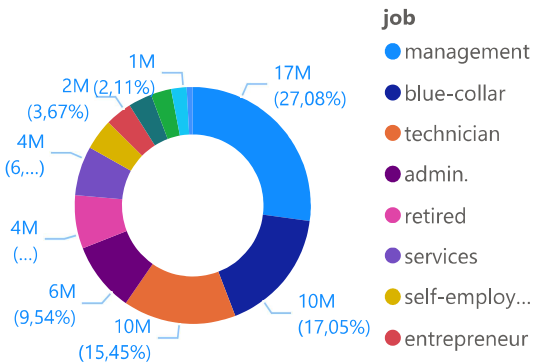
balance by age_group




Count of loan by housing



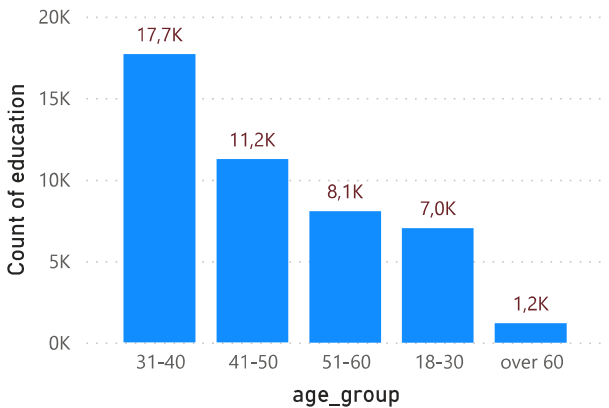
balance by job



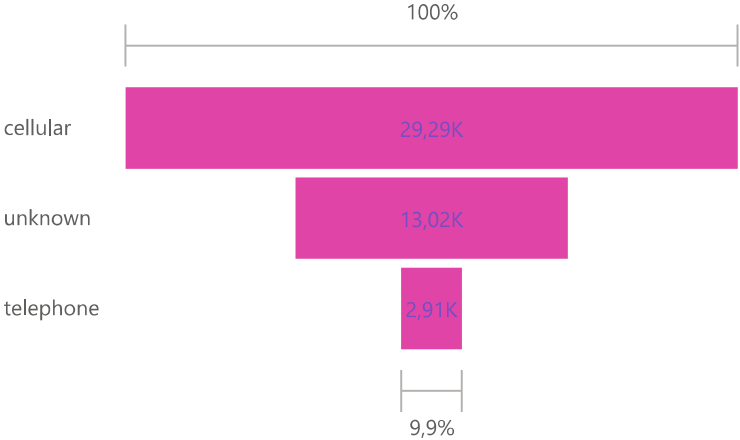
balance by education



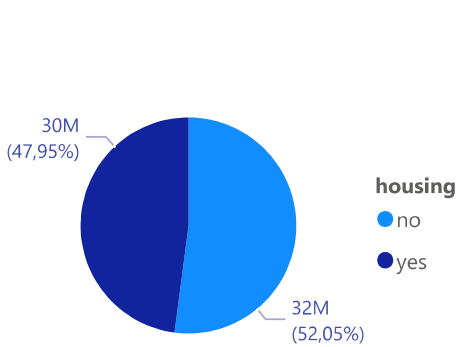
Count of education by age_group



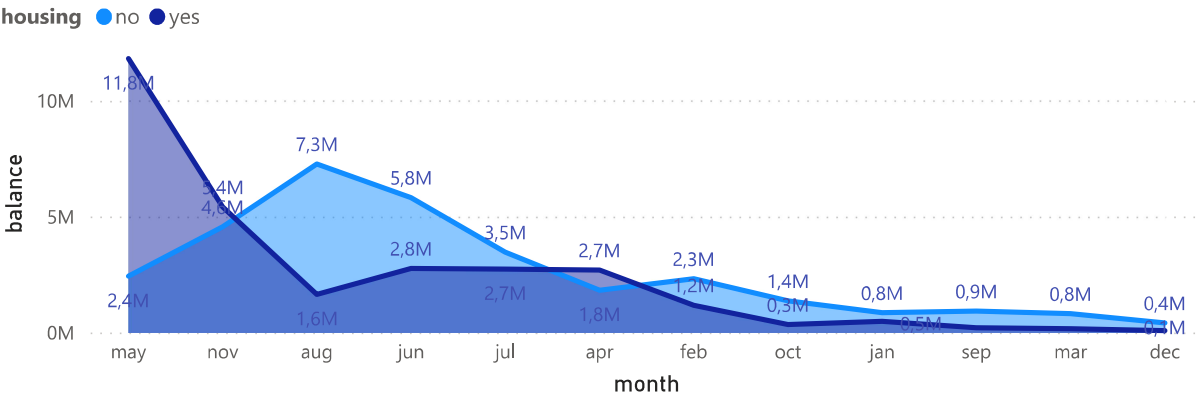
Count of loan by contact



balance by housing



balance by month and housing



age_group	job	balance	Average of balance	loan
18-30	admin.	633476	817,39	no
18-30	admin.	100994	528,76	yes
31-40	admin.	1920015	1094,65	no
31-40	admin.	259789	690,93	yes
41-50	admin.	1490620	1454,26	no
41-50	admin.	191034	702,33	yes
51-60	admin.	1068346	1777,61	no
51-60	admin.	135733	892,98	yes
over 60	admin.	73416	2936,64	no
18-30	blue-collar	901964	787,74	no
18-30	blue-collar	159770	545,29	yes
31-40	blue-collar	3616705	1099,30	no
31-40	blue-collar	469787	697,01	yes
41-50	blue-collar	2750228	1166,34	no
41-50	blue-collar	311828	660,65	yes
51-60	blue-collar	2008612	1634,35	no
51-60	blue-collar	223219	911,10	yes
over 60	blue-collar	57028	2193,38	no
18-30	entrepreneur	58618	580,38	no
18-30	entrepreneur	44239	1301,15	yes
31-40	entrepreneur	618407	1441,51	no
31-40	entrepreneur	83843	644,95	yes
41-50	entrepreneur	510765	1438,77	no
41-50	entrepreneur	159436	1398,56	yes
51-60	entrepreneur	597901	2566,10	no
51-60	entrepreneur	134619	1725,88	yes
over 60	entrepreneur	54598	4199,85	no
18-30	housemaid	33758	636,94	no
18-30	housemaid	5500	392,86	yes
31-40	housemaid	452822	1550,76	no
31-40	housemaid	45118	1127,95	yes
41-50	housemaid	439183	1403,14	no
41-50	housemaid	13917	296,11	yes
Total		61589682	1362,27	