

Super Store Sales Dashboard


Central

East

South

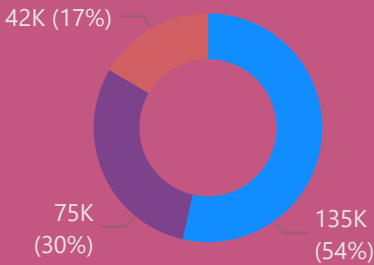
West

Sum of Sales by Region



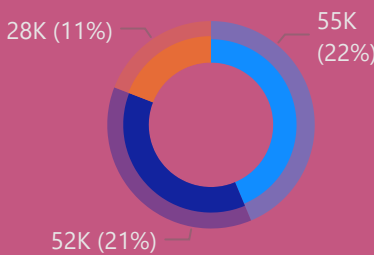
135K (54%)

Sum of Sales by Segment



135K (54%)

Sum of Sales by Payment Mode



52K (21%)

Sales

135K

Profit

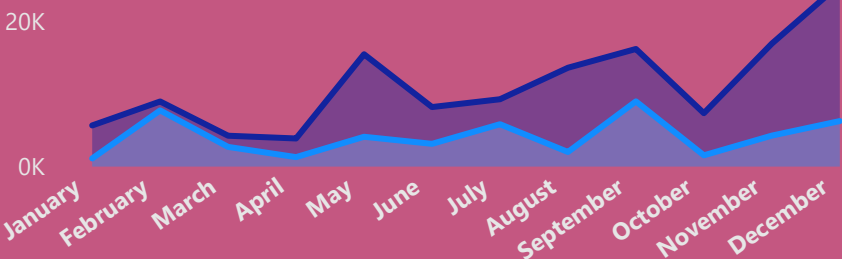
17.99K

Ship Days

4


Monthly Sales

Year ● 2019 ● 2020



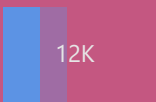
Sales by Ship Mode

Standard Class




25K

Second Class



12K

First Class



6K

Same Day



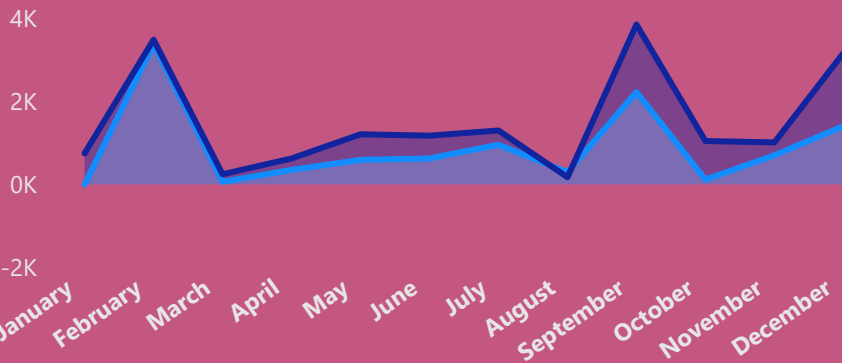
4K

Sum of Sales and Sum of Profit by State



Monthly Profit

Year ● 2019 ● 2020




Sales by Category

Office Supplies




47K

Technology



41K


Furniture



46K


Sales by SubCategory

Phones



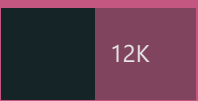
21K

Tables



13K

Storage



12K