

## FILTER PANEL

Outlet Location Type

All

Outlet Size

Medium

Item Type

All

\$507.90K

TOTAL SALES



\$140

AVG SALES



3631

NO OF ITEMS

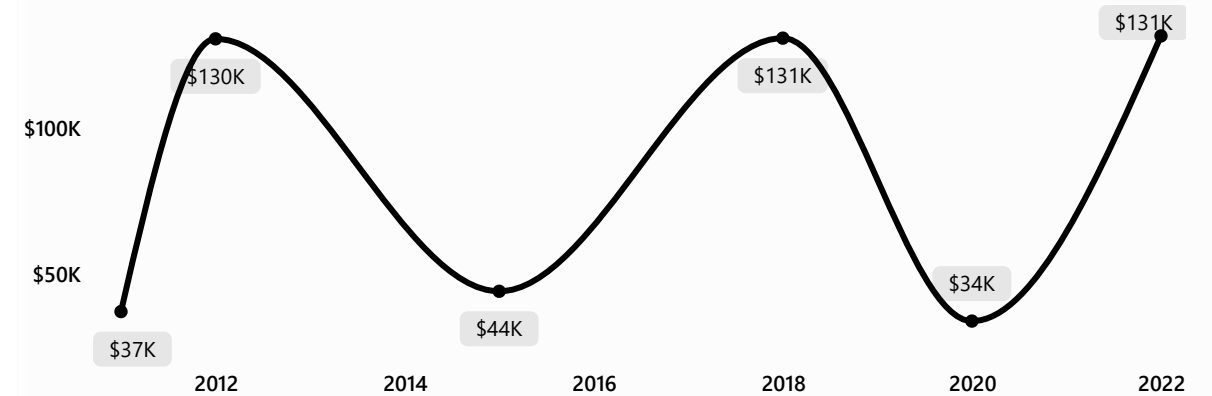


3.9

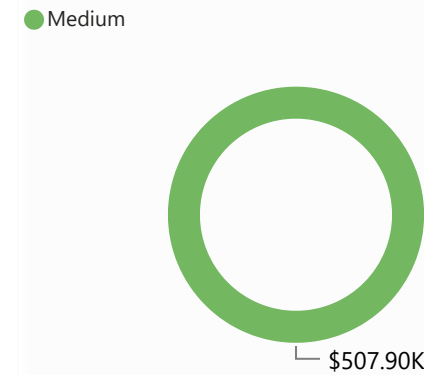
AVG RATING



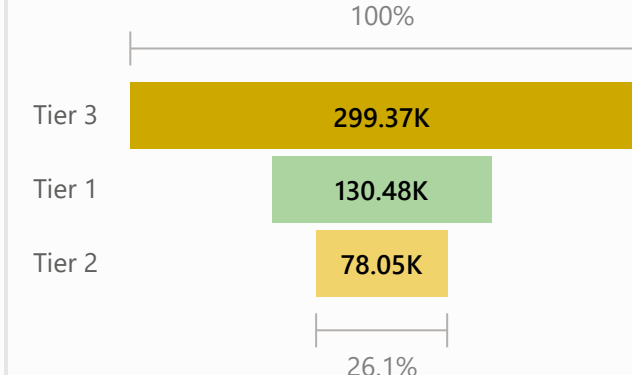
## OUTLET ESTABLISHMENT



## OUTLET SIZE



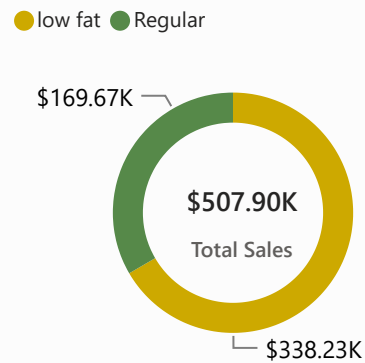
## OUTLET LOCATION



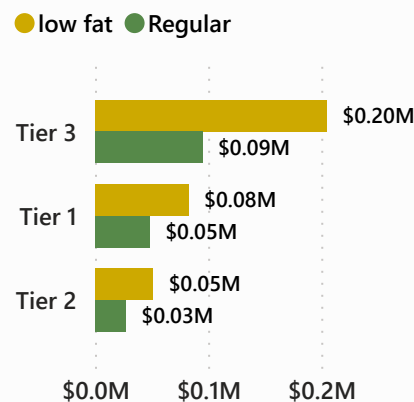
## OUTLET TYPE

Outlet Type	Total Sales	No Of Items	Avg Sales	Avg Rating	Item Visibility
Grocery Store	\$37.18K	265	\$140	4	0.10
Supermarket Type1	\$208.53K	1503	\$139	4	0.06
Supermarket Type2	\$131.48K	928	\$142	4	0.06
Supermarket Type3	\$130.71K	935	\$140	4	0.06
Total	\$507.90K	3631	\$140	4	0.06

## FAT CONTENT



## FAT BY OUTLET



## ITEM TYPE

