


CREDIT CARD TRANSACTION REPORT



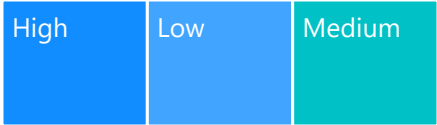
Week Start Date
☐ Select all

Transactions
1M

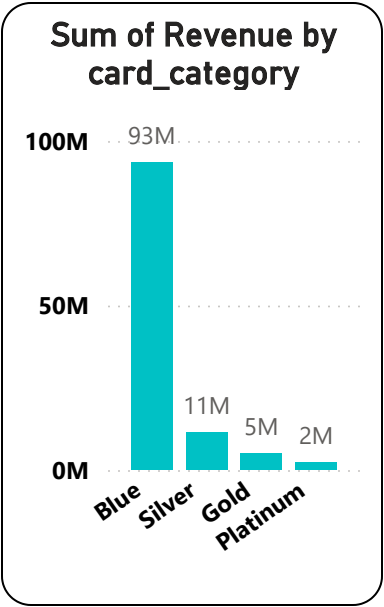
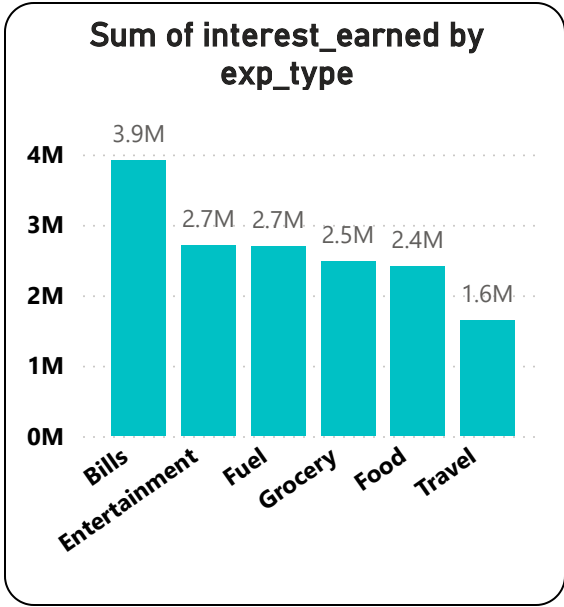
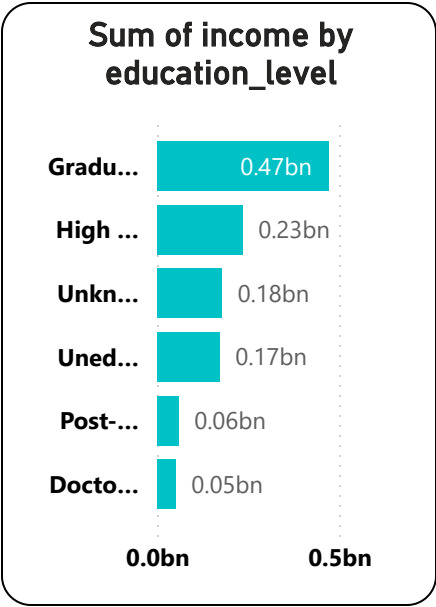
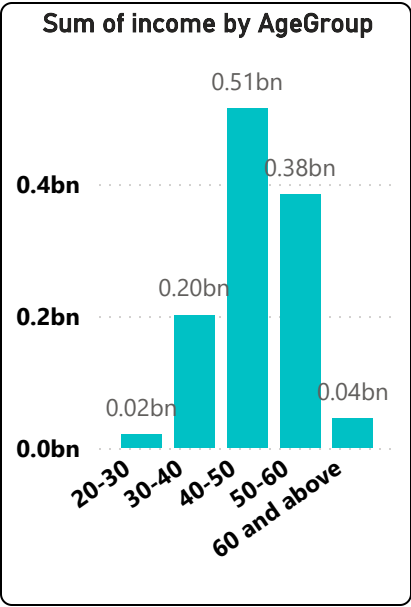
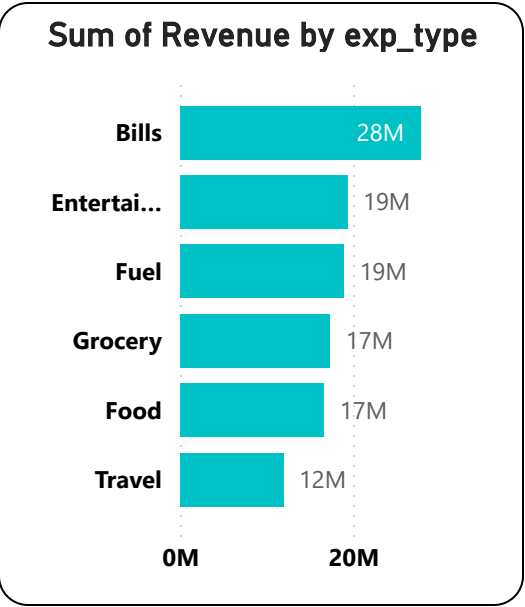
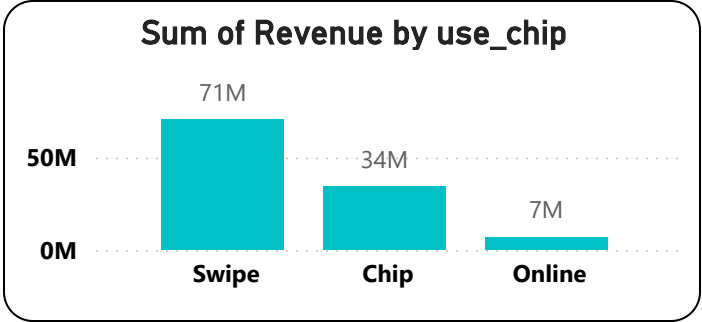
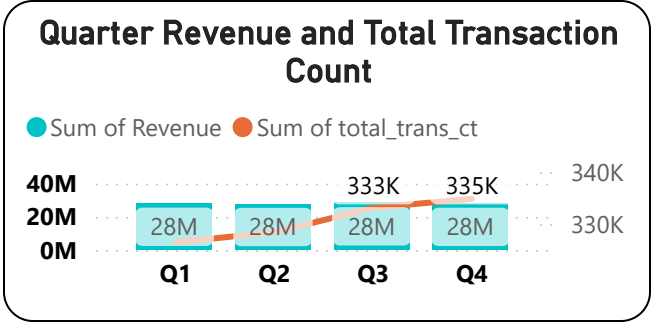
Interests
15.83M

Resolving Balances
24M

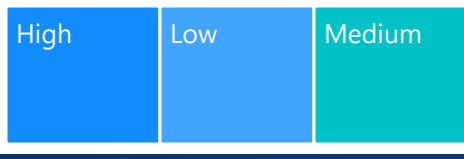

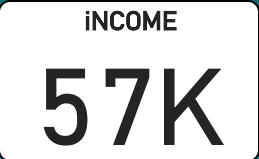
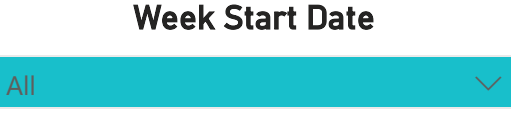

Revenue
112M



card_category	Sum of interest_earned	Sum of total_trans_amt	Sum of Revenue
Blue	1,31,10,060.36	74798624	93328009
Gold	7,58,539.32	4115440	4987754
Platinum	3,23,258.10	1906628	2271216
Silver	16,34,004.26	9234342	11245441
Total	1,58,25,862.04	90055034	111832421

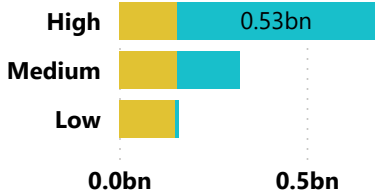


CREDIT CARD CUSTOMER REPORT

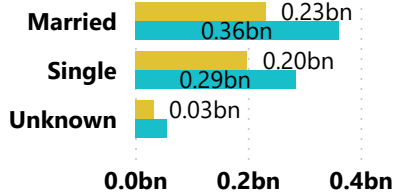


customer_job	Sum of interest_earned	Sum of income	Sum of Revenue
Blue-collar	1,58,25,862.04	145779069	111832421
Businessman	1,58,25,862.04	377310350	111832421
Govt	1,58,25,862.04	179608716	111832421
Retirees	1,58,25,862.04	98294338	111832421
Selfemployeed	1,58,25,862.04	152973219	111832421
Total	1,58,25,862.04	1163514222	111832421

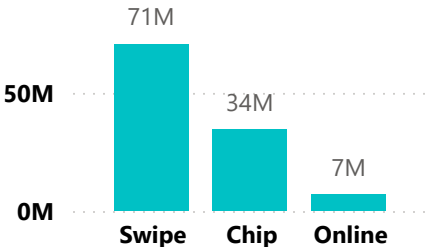
Sum of income by IncomeGroup and gender



Sum of income by marital_status and gender



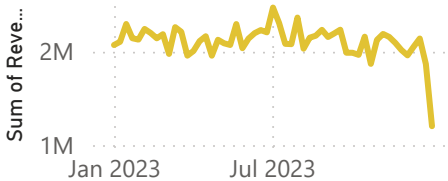
Sum of Revenue by use_chip



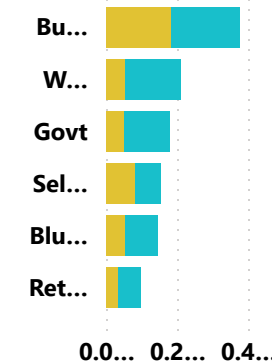
Count of car_owner by car_owner and gender



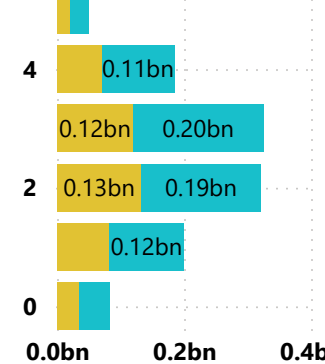
Sum of Revenue by Year, Quarter, Month and Day



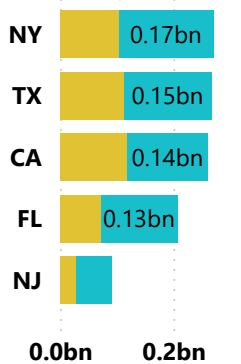
Sum of income by customer_job and gender



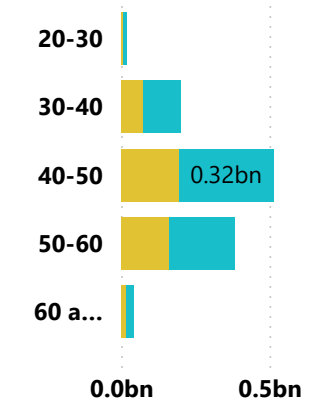
Sum of income by dependent_count and gender



Sum of income by state_cd and gender



Sum of income by AgeGroup and gender



Sum of income by education_level and gender

