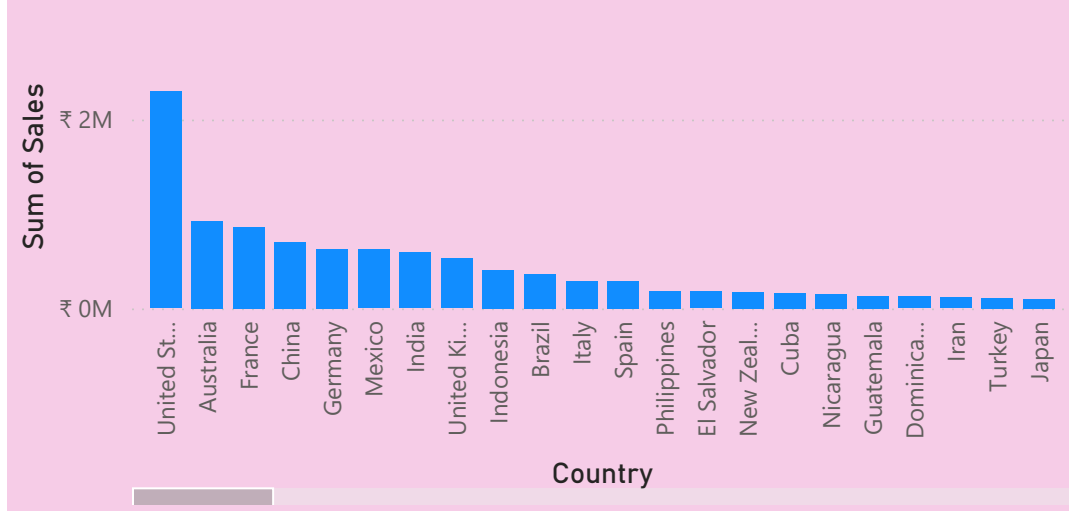


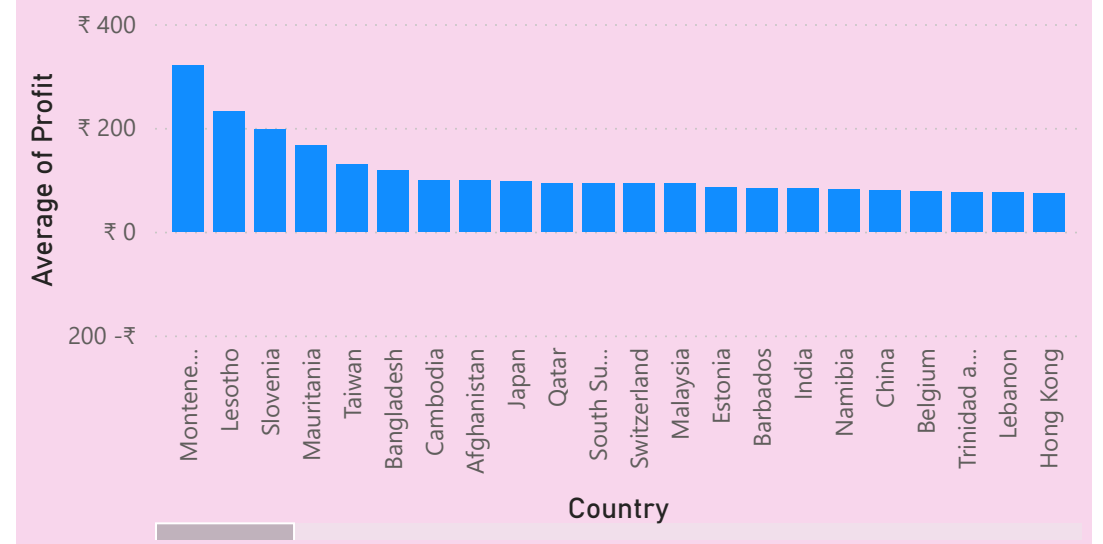


## VISUALIZATIONS ON COUNTRY

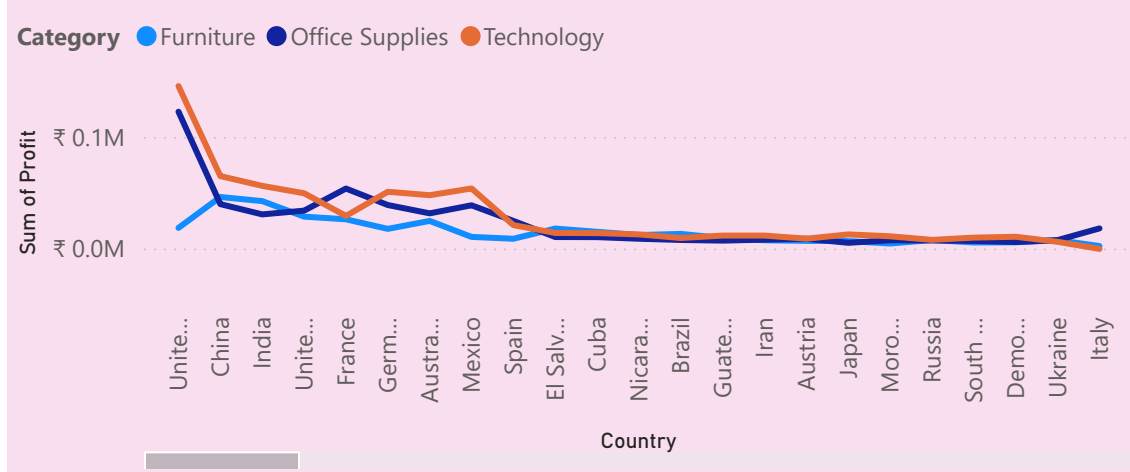
### Sum of Sales by Country



### Average of Profit by Country

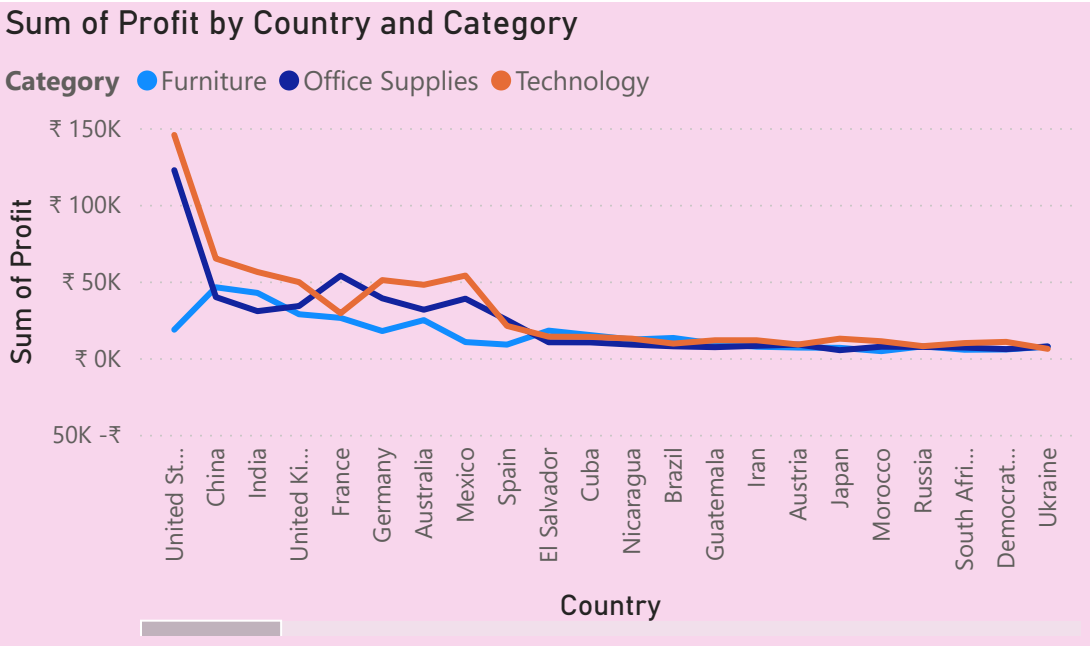
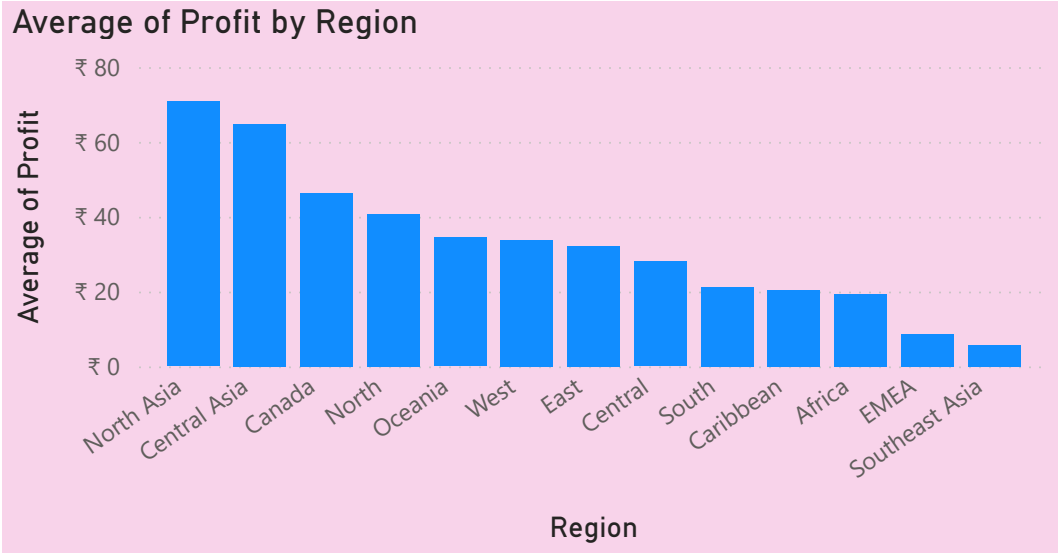
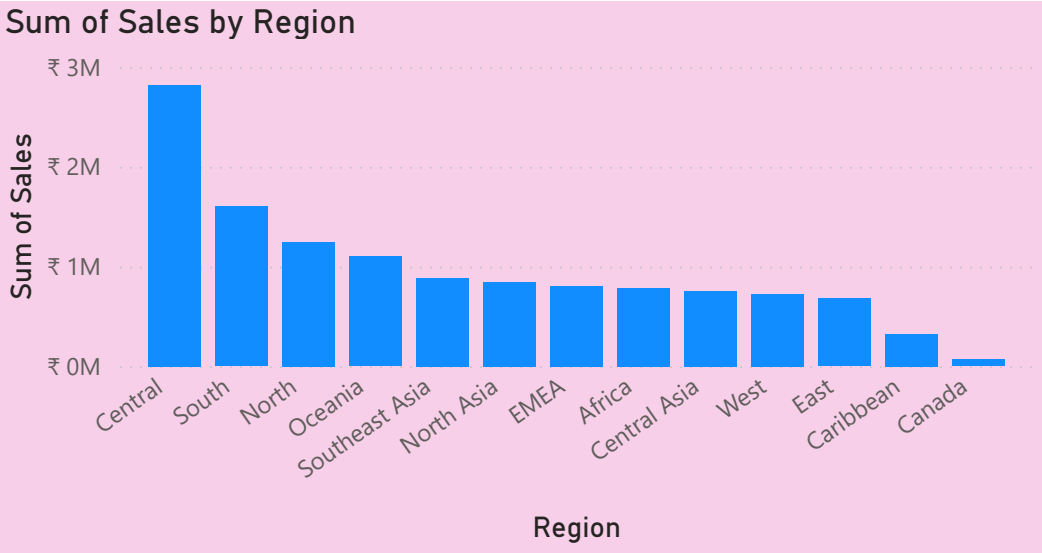


### Sum of Profit by Country and Category



Country	Category	Sum of Sales	Sum of Profit
Afghanistan	Furniture	₹ 11,285.19	₹ 2,797.89
Afghanistan	Office Supplies	₹ 3,925.56	₹ 1,125.69
Afghanistan	Technology	₹ 6,462.57	₹ 1,536.72
Albania	Furniture	₹ 835.95	₹ 246.33
Albania	Office Supplies	₹ 611.82	₹ 141.12
Albania	Technology	₹ 2,440.35	₹ 321.87
Algeria	Furniture	₹ 8,425.86	₹ 2,095.35
Algeria	Office Supplies	₹ 14,075.67	₹ 3,464.7
Algeria	Technology	₹ 13,590.06	₹ 3,546.45
Angola	Furniture	₹ 8,721.68	₹ 2,056.17
Total		₹ 1,26,42,501.9108	₹ 14,67,457.2922

# VISUALIZATIONS ON REGION

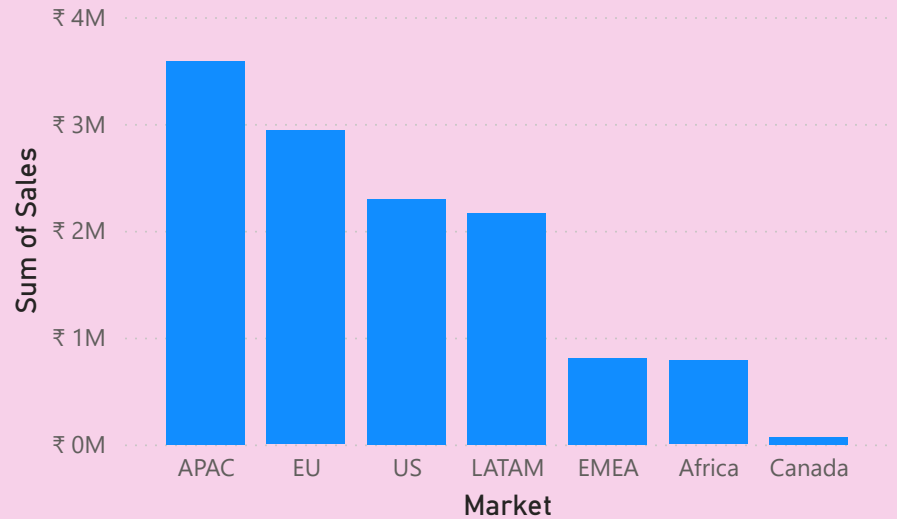


Region	Category	Sum of Sales	Sum of Profit
Central	Technology	₹ 10,38,449.661	₹ 1,35,538.421
Central	Office Supplies	₹ 9,23,435.276	₹ 1,21,314.7209
Central	Furniture	₹ 8,60,417.5833	₹ 54,550.8401
South	Technology	₹ 5,69,996.086	₹ 50,208.1394
South	Furniture	₹ 5,15,749.616	₹ 22,651.6281
South	Office Supplies	₹ 5,15,161.339	₹ 67,495.9988
North	Technology	₹ 4,95,802.2318	₹ 99,272.4918
Oceania	Furniture	₹ 4,10,468.004	₹ 32,048.904
Oceania	Technology	₹ 4,08,002.982	₹ 54,734.022
North	Furniture	₹ 3,77,629.918	₹ 30,922.068
North	Office Supplies	₹ 3,74,733.453	₹ 64,403.393
North Asia	Furniture	₹ 3,35,716.461	₹ 52,181.301
Southeast Asia	Technology	₹ 3,29,751.384	₹ 20,948.844
Total		₹ 1,26,42,501.9108	₹ 14,67,457.2922

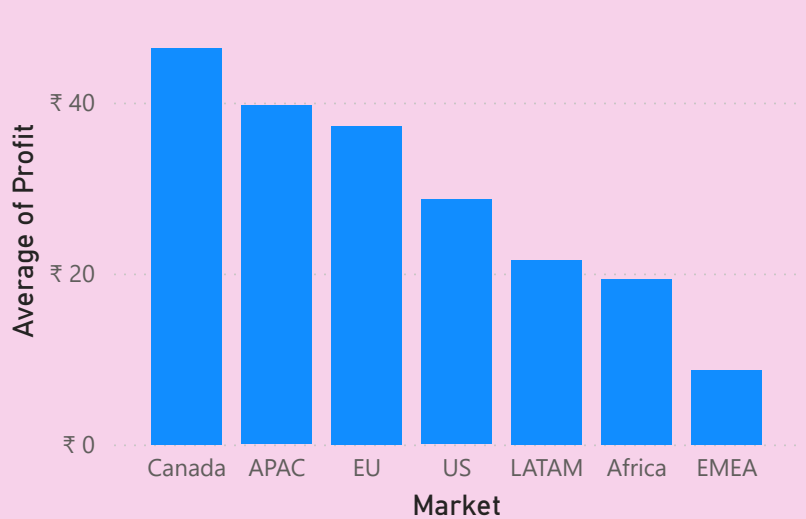
# VISUALIZATIONS ON MARKET



### Sum of Sales by Market

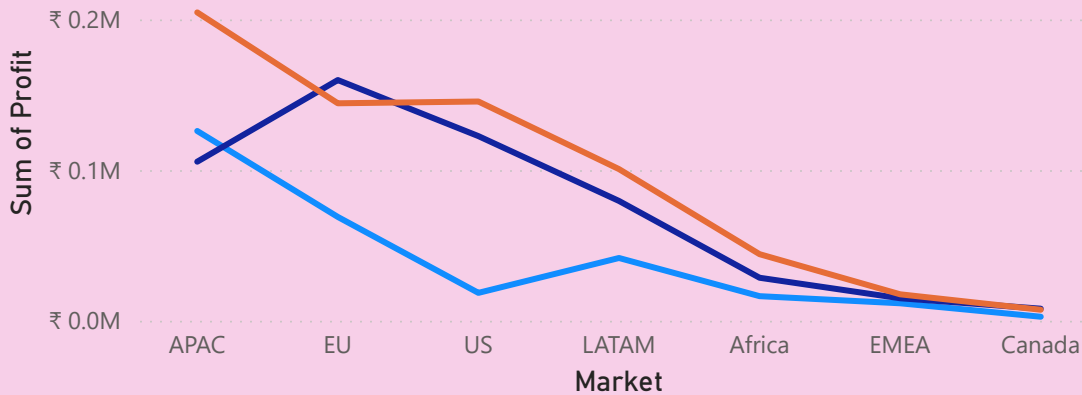


### Average of Profit by Market



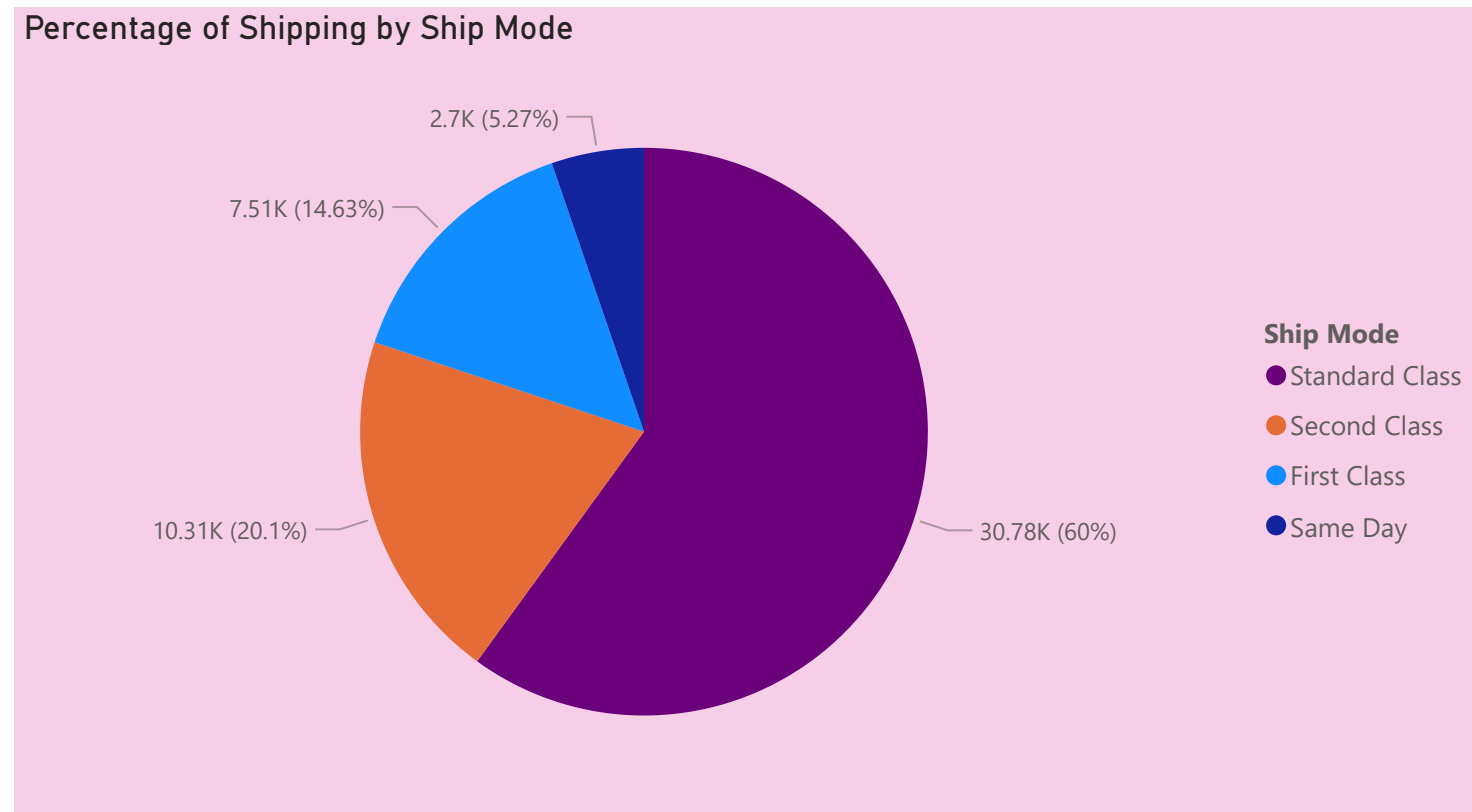
### Sum of Profit by Market and Category

Category ● Furniture ● Office Supplies ● Technology



Market	Category	Sum of Sales	Sum of Profit
Africa	Furniture	₹ 1,94,650.635	₹ 16,262.085
Africa	Office Supplies	₹ 2,66,755.533	₹ 28,480.053
Africa	Technology	₹ 3,22,367.043	₹ 44,129.493
APAC	Furniture	₹ 13,43,934.0705	₹ 1,25,896.1505
APAC	Office Supplies	₹ 8,84,319.8325	₹ 1,05,510.0425
APAC	Technology	₹ 13,57,490.226	₹ 2,04,593.856
Canada	Furniture	₹ 10,595.28	₹ 2,613.24
Canada	Office Supplies	₹ 30,034.08	₹ 7,957.53
Canada	Technology	₹ 26,298.81	₹ 7,246.62
EMEA	Furniture	₹ 2,28,620.736	₹ 11,534.136
EMEA	Office Supplies	₹ 2,76,685.992	₹ 14,869.392
Total		₹ 1,26,42,501.9108	₹ 14,67,457.2922

## PERCENTAGE OF SHIPPING BASED ON SHIPPING MODE



# SALES REPORT

