

Year

2012

2013

2014

2015

Sales

\$13M

Quantity

178K

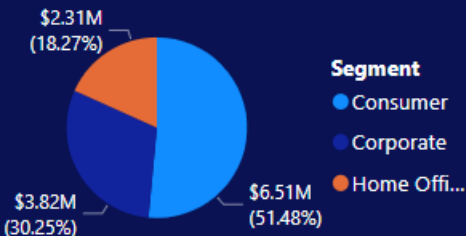
Avg. Delivery Days

4

Returned Orders

1079

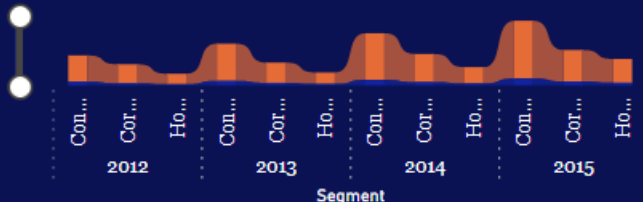
Sum of Sales by Segment



Sum of Profit and Sum of Quantity

by Year and Segment

Sum of Profit Sum of Quantity



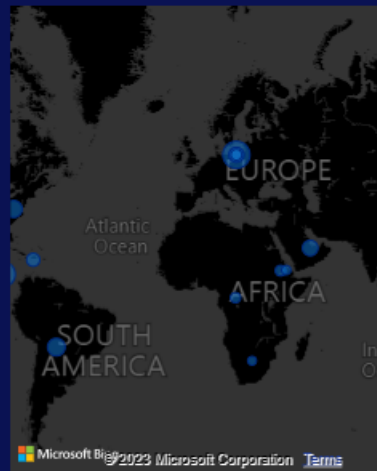
Tot Sales by Region

Re... Western ... Central ...

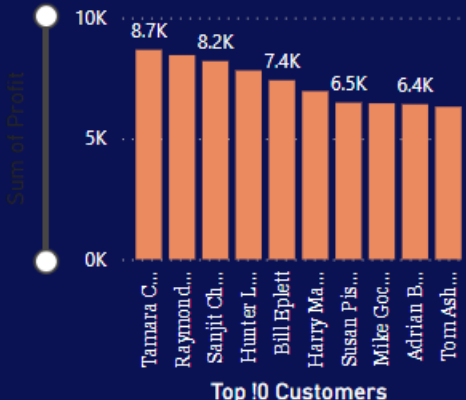


Sum of Quantity

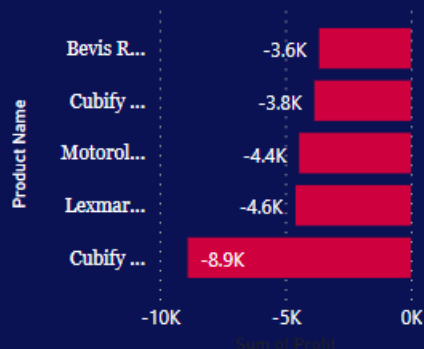
by Region



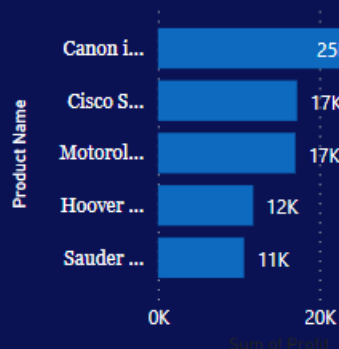
Profit By Customer Name



Top 5 products with least profit



Top 5 products with most profit



Sum of Sales by Market

