

Product type

cosmetics

haircare

skincare

Location

Bangalore

Chennai

Delhi

Kolkata

Mumbai

Customer d...

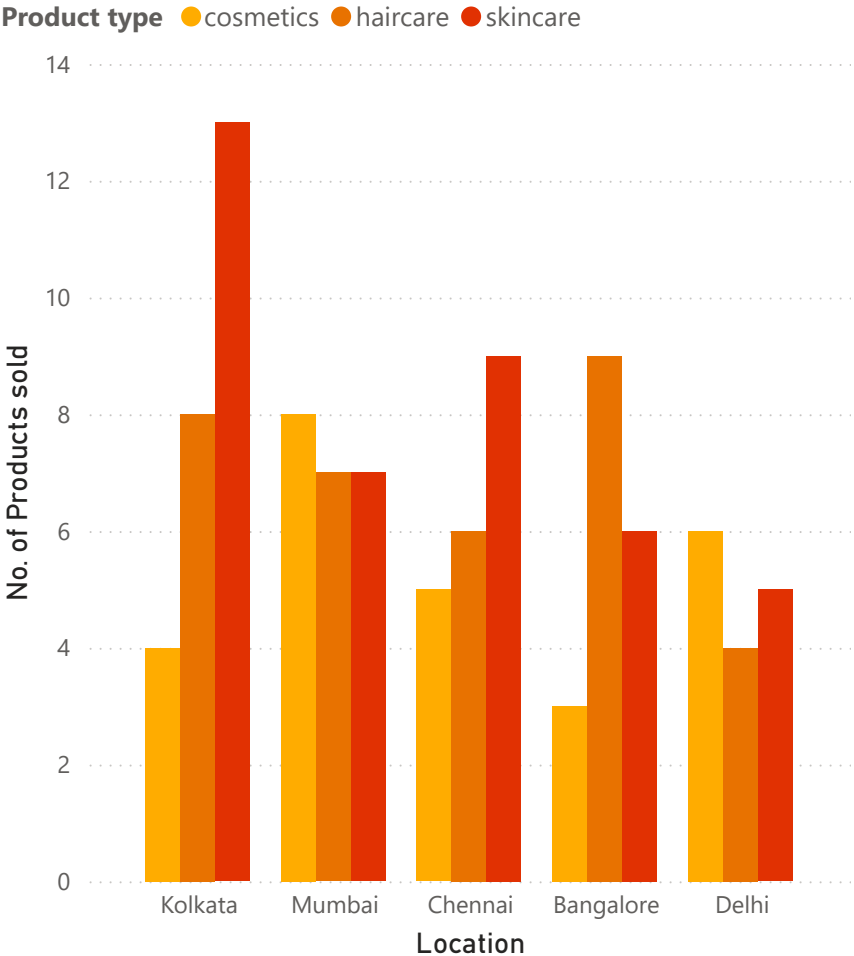
Female

Male

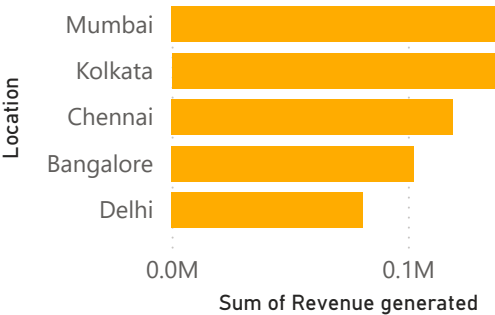
Non-binary

Unknown

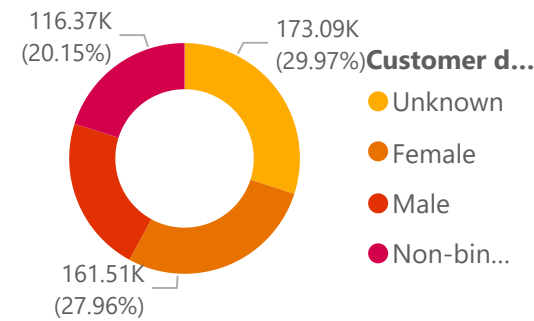
No. of Products sold by Location and Product type



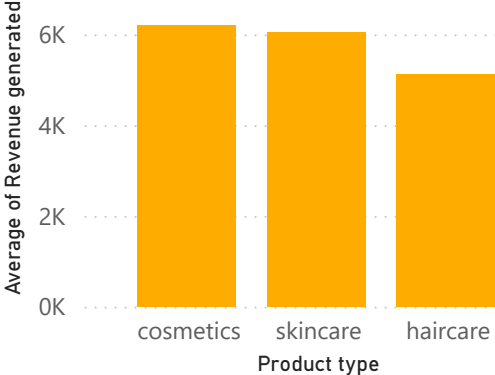
Sum of Revenue generated by Location



Sum of Revenue generated by Customer demographics



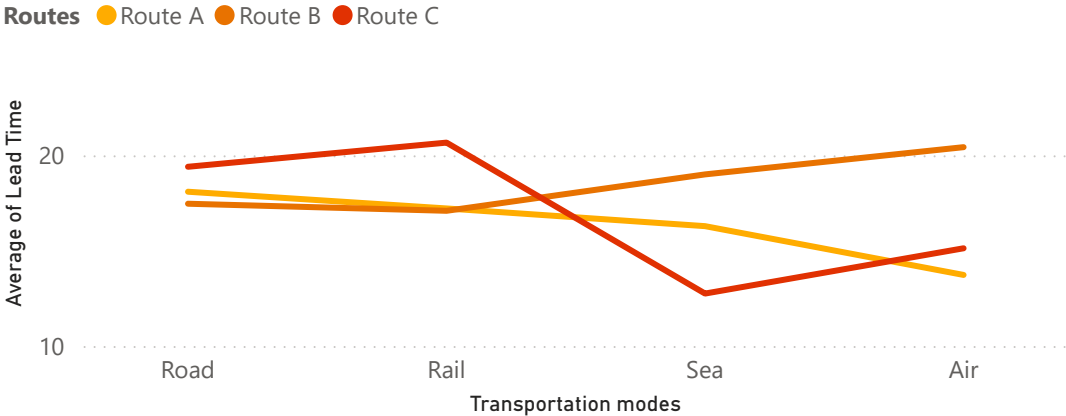
Average of Revenue generated by Product type



Location	Product type	Defect Percentage
Chennai	haircare	83.33
Delhi	haircare	75.00
Chennai	skincare	66.67
Kolkata	haircare	62.50
Delhi	cosmetics	50.00
Mumbai	haircare	42.86
Mumbai	skincare	42.86
Chennai	cosmetics	40.00
Delhi	skincare	40.00

SKU	Product type	Location	Profit
SKU11	skincare	Kolkata	77,021.61
SKU52	skincare	Mumbai	73,721.80
SKU47	skincare	Kolkata	68,094.72
SKU80	skincare	Chennai	63,917.73
SKU14	skincare	Kolkata	52,502.67
SKU91	cosmetics	Delhi	48,661.57
SKU0	haircare	Mumbai	46,035.85
SKU67	skincare	Mumbai	43,621.08
SKU101	haircare	Delhi	42,518.88
Total			77,021.61

Average of Lead Time by Transportation modes and Routes



Supplier	Lead Time	Defect Rates
Supplier 1	14.78	1.7
Supplier 4	15.22	2.3
Supplier 5	18.06	2.7
Supplier 2	18.55	2.4
Supplier 3	20.13	2.6
Total	17.08	2.3

77.02K

cosmetics	
26	48,767.59
No. of Prod	Total Profit
haircare	
34	-3,62,982.70
No. of Prod	Total Profit
skincare	
40	-1,23,100.16