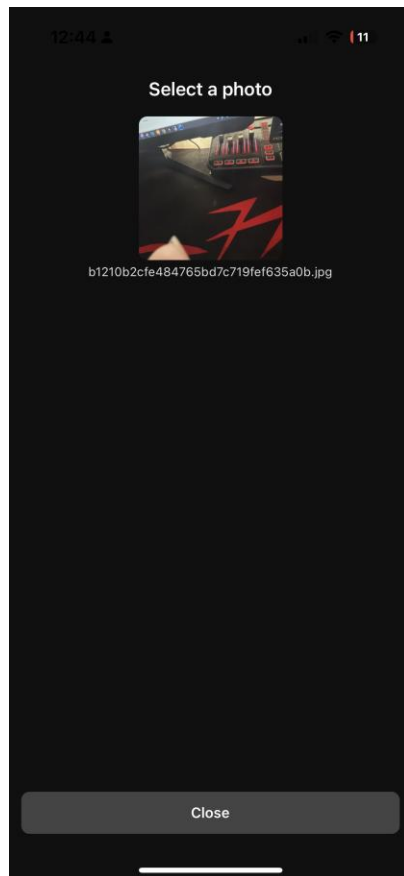



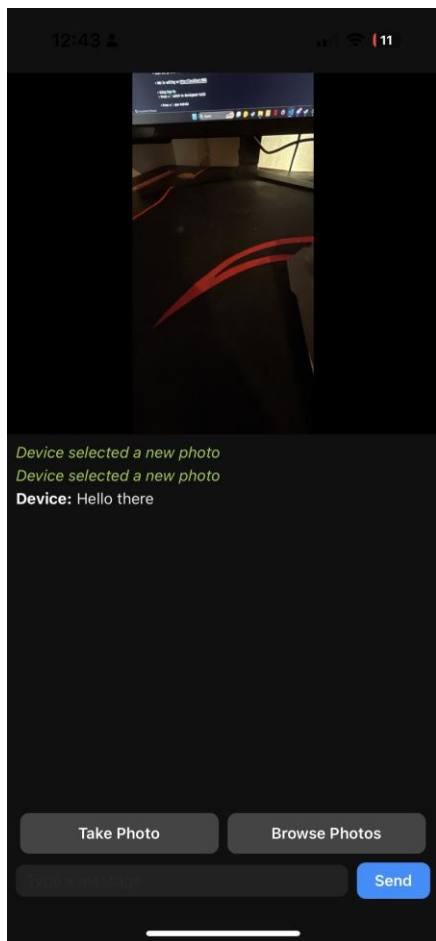
David Touray and Ben Kobiske
CS 3720-02 Mobil Application Development
Exam 3
Professor Abraham Aldaco
22 November 2025



Select Photo Screen: This is the screen where the user selects their images after capturing or an existing image.



Take Photo Screen: This is the screen the user captures or takes a picture from



Chat Screen:

This is the screen where users can interact and it has a chat box below the image as well as a take photo, browse photo and send button