

# AdventureWorks DW

## Order Quantity

Somma	Media	Massimo
911,3 Mln	4,2	44,0

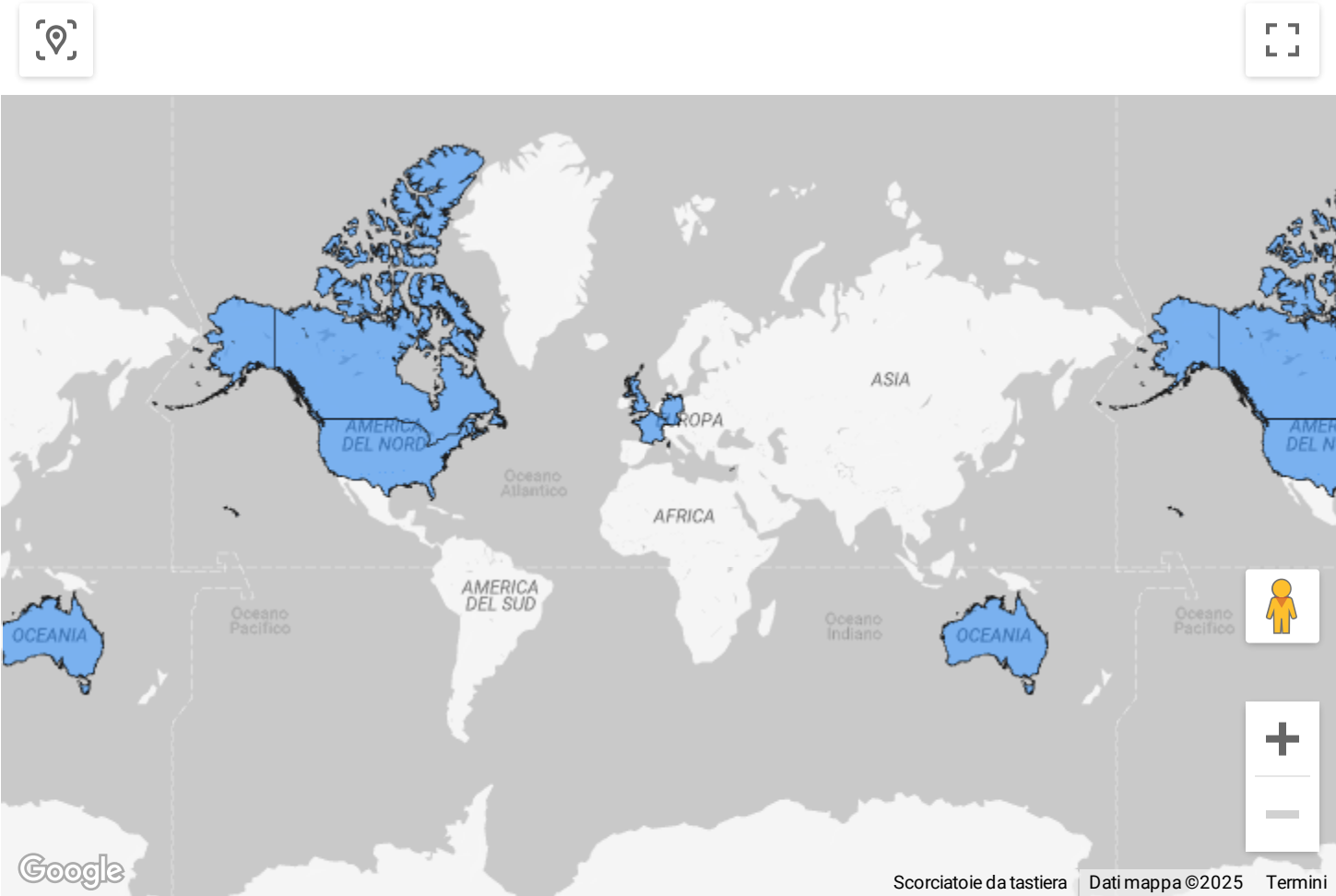
Paese

Categoria	SalesAmount
Bikes	220.863.683.347,82
Clothing	10.867.623.436,06
Components	28.940.446.903,86
Accessories	3.377.355.302,05

1 - 4 / 4

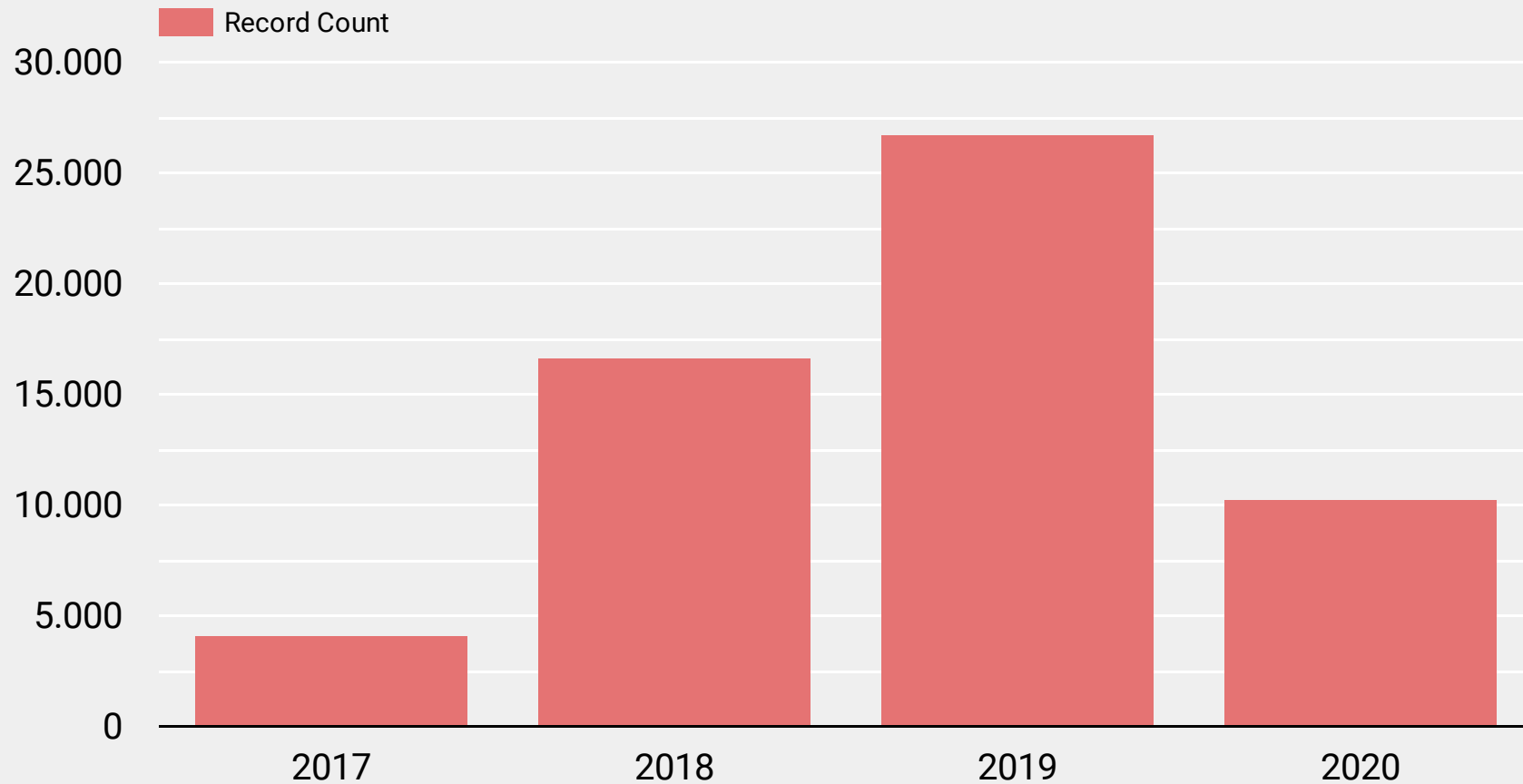
	EnglishCountryRegion...	SalesAmount
1.	United States	200.241.837.921,28
2.	Canada	28.969.152.540,22
3.	France	13.091.063.054,75
4.	United Kingdom	11.906.676.589,04
5.	Germany	5.940.082.902,87
6.	Australia	3.900.295.991,99

1 - 6 / 6



# AdventureWorks DW

## Ordini per anno



OrderQuantity  
204.114,0

SalesAmount  
77,5 Mln

### Filtro trimestre

☒ OrderDate (Anno e trimestre)

☒ T3, 2017

☒ T4, 2017

☒ T1, 2018

☒ T2, 2018

### Filtro categoria

☒ EnglishProductCategoryName

☒ Components

☒ Clothing

☒ Bikes

☒ Accessories

### Filtro prodotto

☒ EnglishProductName

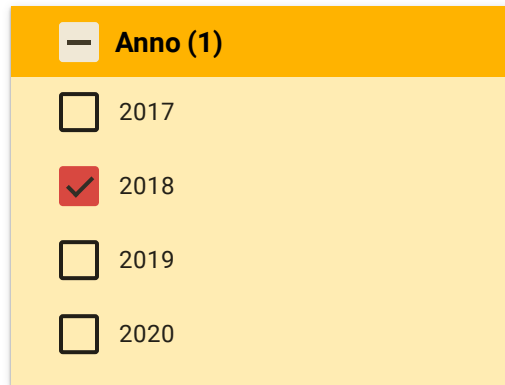
☒ Women's Tights, S

☒ Women's Tights, M

☒ Women's Tights, L

☒ Women's Mountain Shorts, S

# AdventureWorks DW



**SalesAmount per OrderDate (Anno e mese)**

