


# Credit Card Transaction Report



Week\_Start\_Date

All



F

M

low

Med

High

Revenue

57M

Transaction Count

667K

Transaction Amt

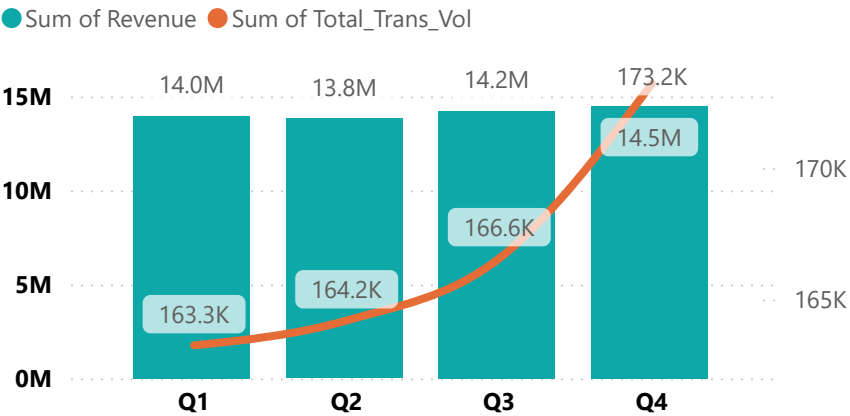
46M

Total Interest

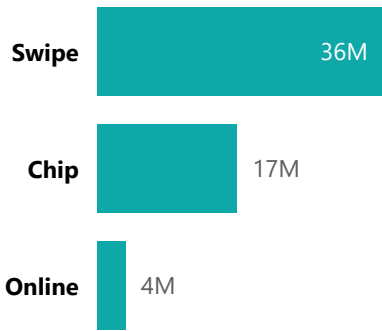
8.0M

Card_Category	Sum of Revenue	Sum of Total_Trans_Amt	Sum of Interest_Earned
Blue	47188612	37840749	6614173
Silver	5659109	4647596	821923
Gold	2533682	2091362	384755
Platinum	1135608	953314	161629
Total	56517011	45533021	7982480

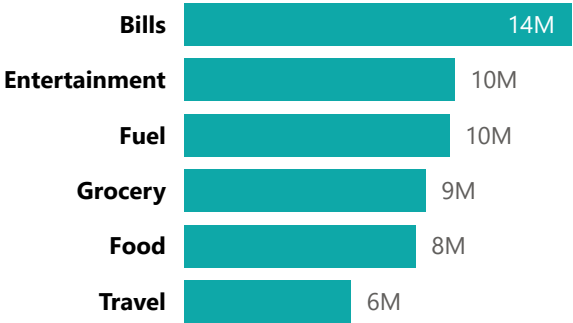
QTR Revenue and Total Trans count



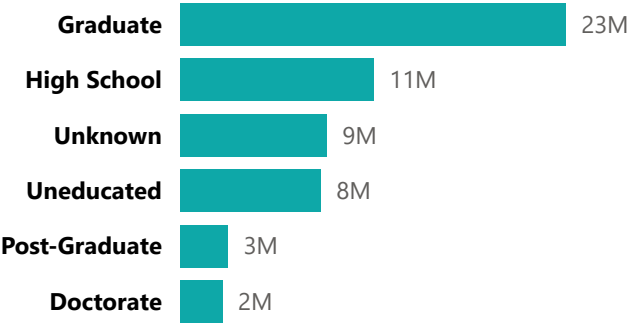
Revenue by Chip Usage



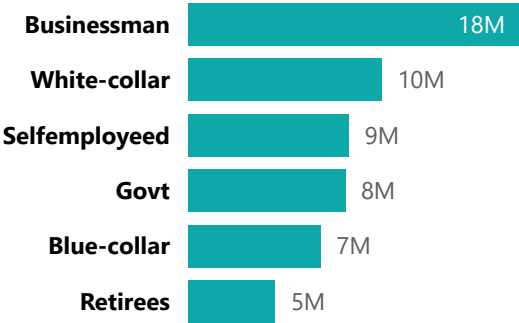
Revenue by Expenditure Type



Revenue by Education level



Revenue by Customer job



Revenue by Card Category

