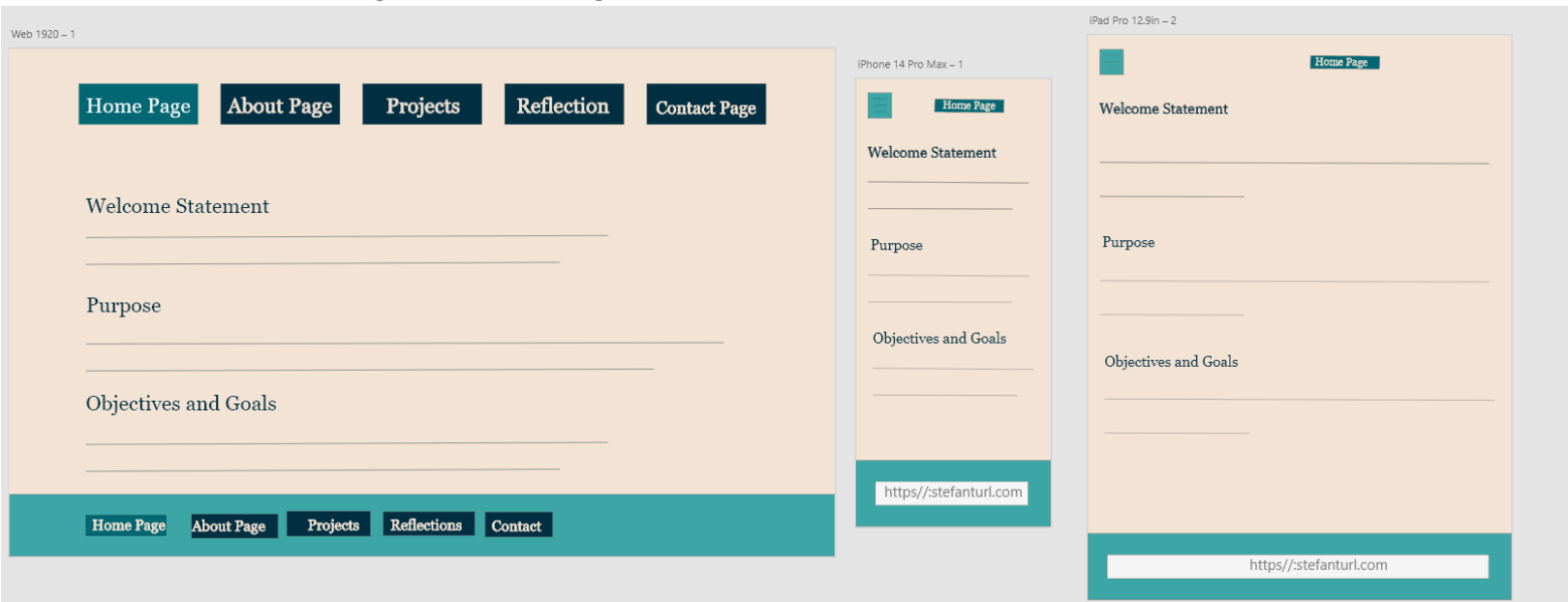


1 . Website Design Plan – Home Page



Include the Hex Codes for all colors used in your website design.



Include the fonts you will use on your website.

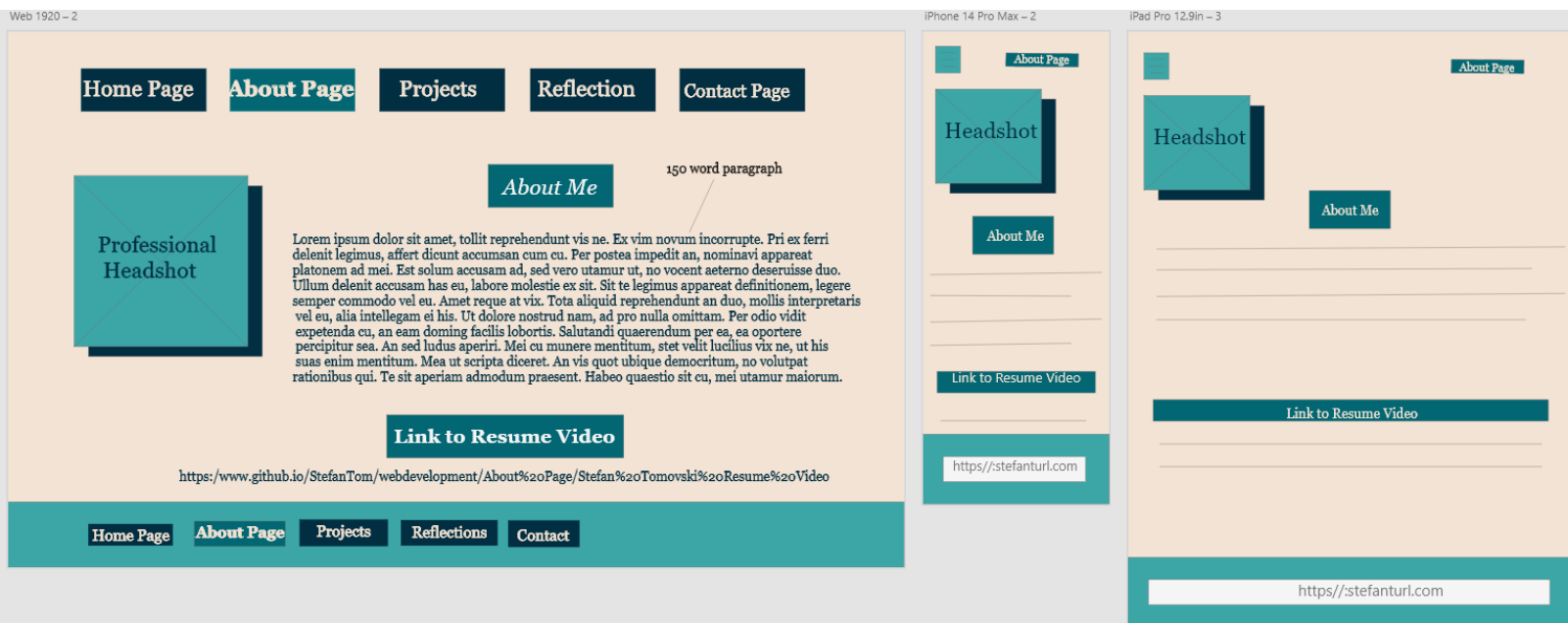
For headers and titles in my home page I will be using the text font **Georgia** because it is a traditional and professional fashion of presenting text. As for the body paragraphs I will be using a common body font such as **Lato**.

Content Inventory – For my content inventory I will be including a welcome statement section, a purpose statement, and an objective and goal statement. A header will guide you to other pages as well as a footer that does the same thing in case one scrolls away from the header.

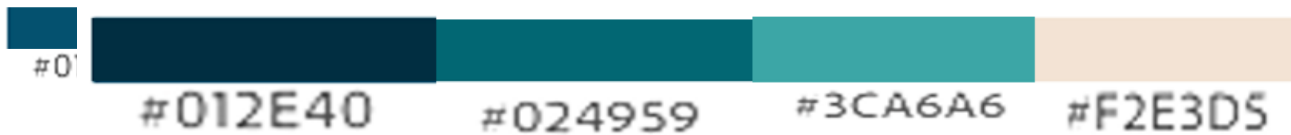
Make a note of any background colors, images, or icons you want to include and where (you don't have to have these yet)

As for the home page, I do not have any icons or symbols relating to my name or professional self, other than a professional headshot which will be on my about page. My background color is going to be an off-white color as well.

2. Website Design Plan – About Page



Include the Hex Codes for all colors used in your website design.



Include the fonts you will use on your website.

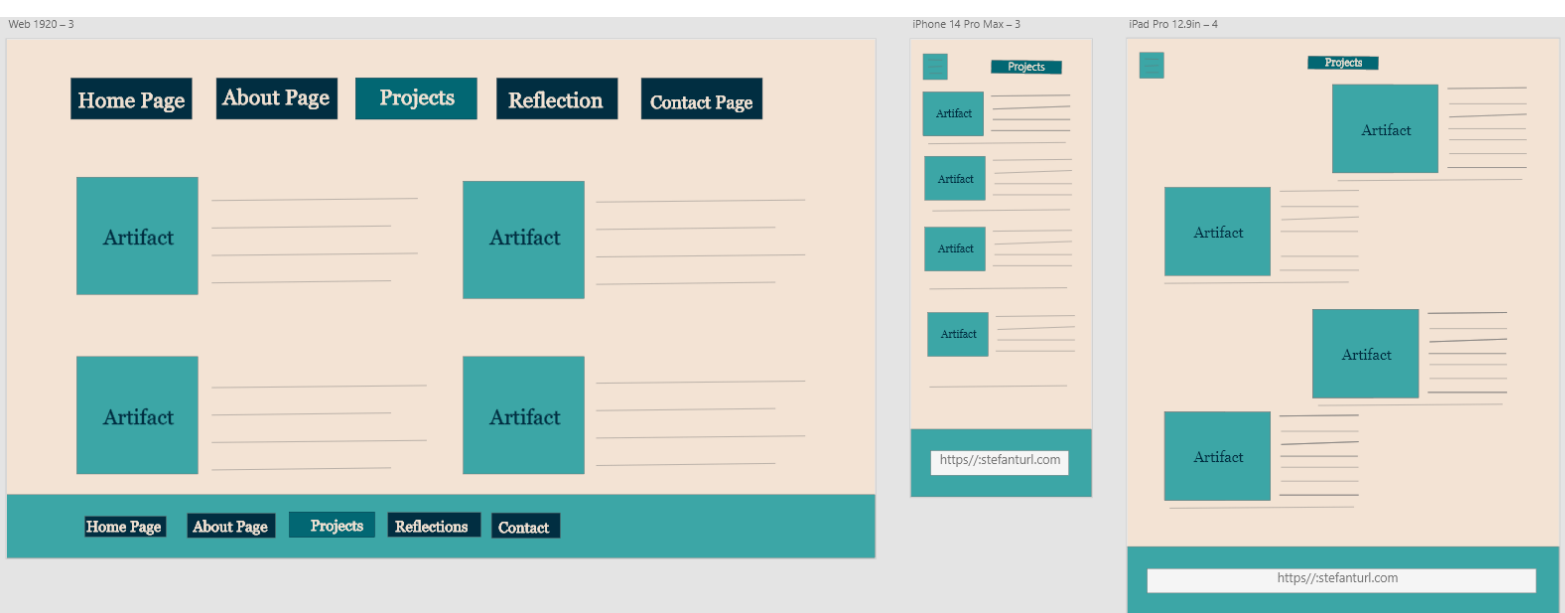
For headers and titles in my about page I will be using the text font **Georgia** because it is a traditional and professional fashion of presenting text. As for the body paragraphs I will be using a common body font such as **Lato**.

Content Inventory – For my content inventory I will be including a professional headshot on the page that will catch the eye of viewers first. I will also include an about me text section with at least 150 words, I will also include a link to the resume video as well as a header and footer with links to other pages.

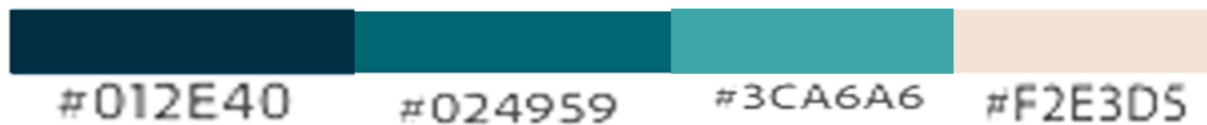
Make a note of any background colors, images, or icons you want to include and where (you don't have to have these yet)

As for the about page I will be using a professional head shot, and my background color is going to be off-white for every page. I cannot think of any icons to put on my about page. I feel that any Mizzou signage may be wrong as I am not representing Mizzou.

3. Website Design Plan – Projects Page



Include the Hex Codes for all colors used in your website design.



a. Include the fonts you will use on your website.

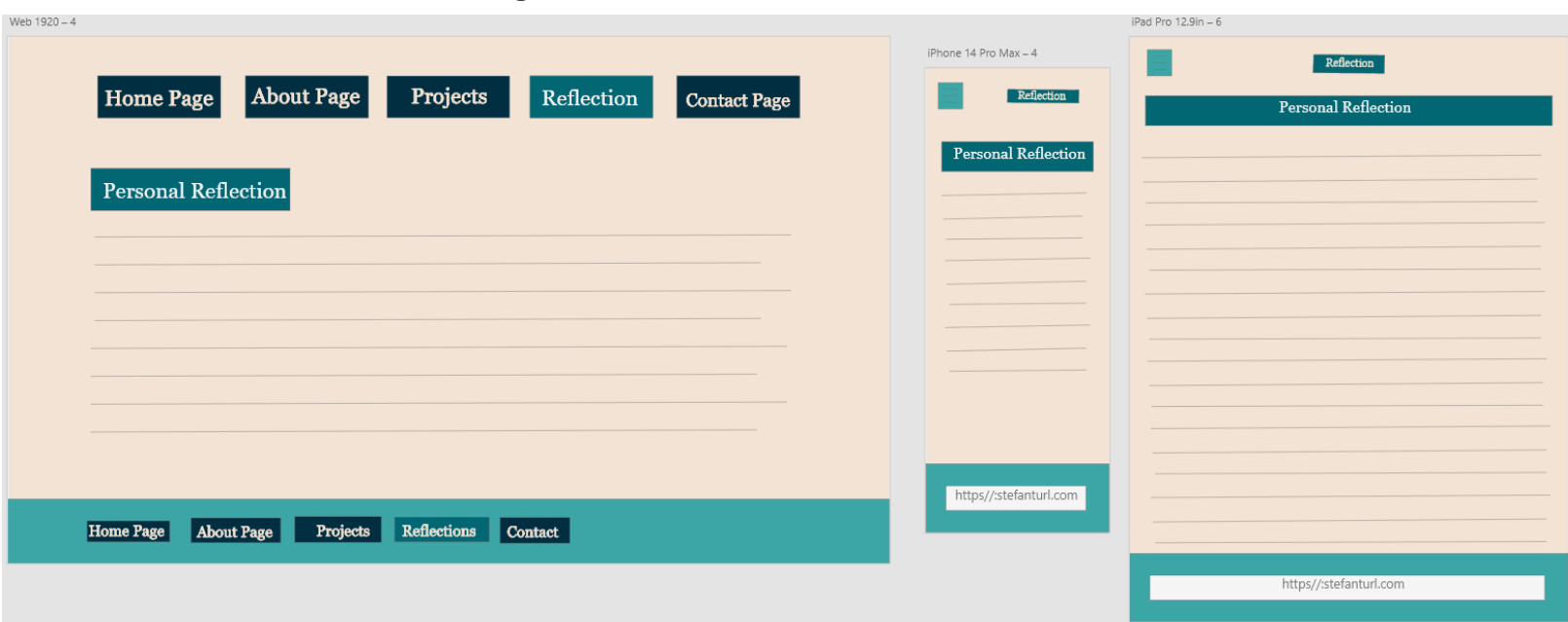
For headers and titles in my projects page I will be using the text font **Georgia** because it is a traditional and professional fashion of presenting text. As for the body paragraphs I will be using a common body font such as **Lato**.

Content Inventory – For my content inventory I will be including a header and footer with reference links. Other things I will include on this page are 4 artifacts as well as 4 blurbs of text aside each artifact describing what the project and experience was like.

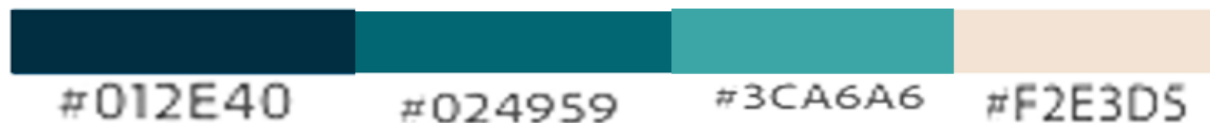
Make a note of any background colors, images, or icons you want to include and where (you don't have to have these yet)

As for the projects page, I will be using photos and other sources of media as my artifacts to show my projects. My background color is going to be off-white for every page. I cannot think of any icons to put on my projects page. I will also include a copyright logo at the bottom of the page.

4. Website Design Plan – Reflection



Include the Hex Codes for all colors used in your website design.



Include the fonts you will use on your website.

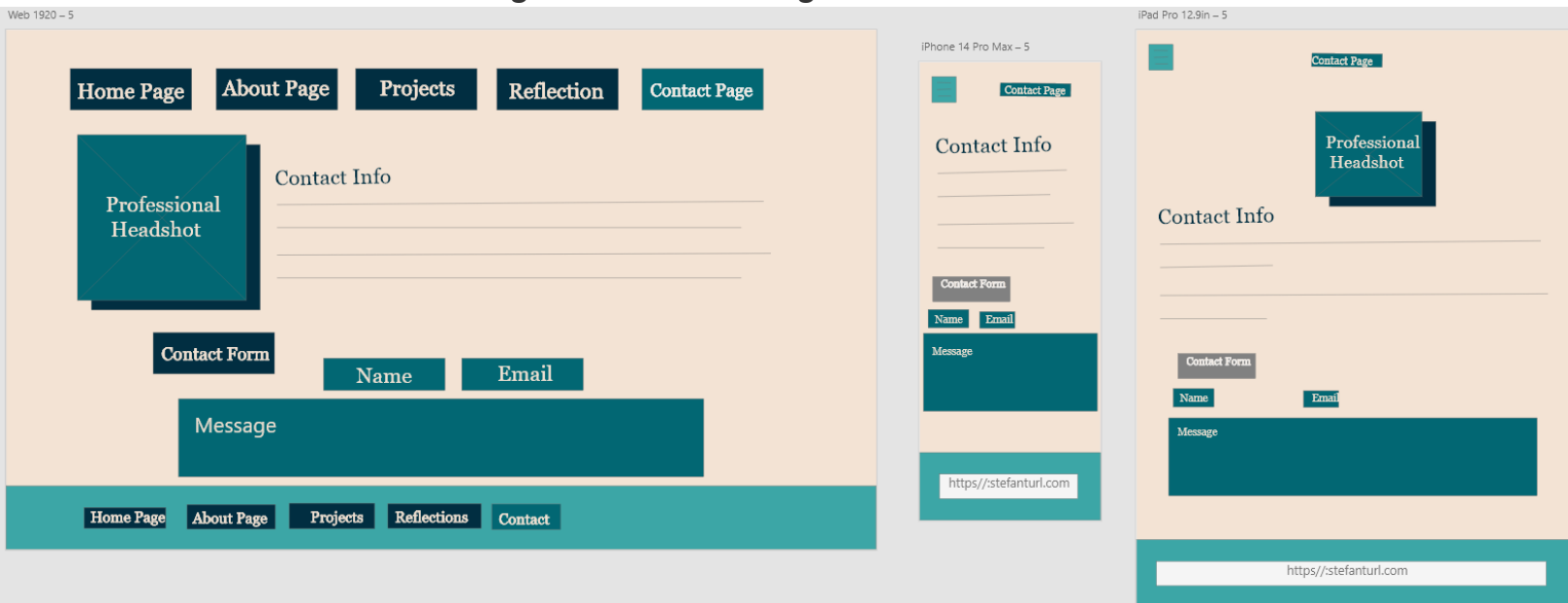
For headers and titles in my reflection page I will be using the text font **Georgia** because it is a traditional and professional fashion of presenting text. As for the body paragraphs I will be using a common body font such as **Lato**.

Content Inventory – For my content inventory I will be including a header and footer with reference links. The only other thing on this page will be a body of text title personal reflection with a reflection of my job and career experience.

Make a note of any background colors, images, or icons you want to include and where (you don't have to have these yet)

As for the reflection page, I cannot think of any images that would help support my personal reflection that are not on my projects page as artifacts. I will include a off-white or eggshell background color.

5. Website Design Plan – Contact Page



Include the Hex Codes for all colors used in your website design.



Include the fonts you will use on your website.

For headers and titles in my contact page I will be using the text font **Georgia** because it is a traditional and professional fashion of presenting text. As for the body paragraphs I will be using a common body font such as **Lato**.

Content Inventory – For my content inventory I will be including a header and footer with reference links. This page's content inventory also includes a professional headshot, contact info that includes my name, number, email, and city. Also will include a contact form with a location to enter your email, name, and message.

Make a note of any background colors, images, or icons you want to include and where (you don't have to have these yet)

As for the contact page, I will be using headshots to help people identify the creator of the page and who they may be contacting. I will also include a phone icon next to my phone number and a mail icon next to my email. The background will be an eggshell or off-white color as each other one was.