

The 'SCHEMATIC1' properties window displays the following table:

		Location X-Coordinate	Location Y-Coordinate	Name	Part Reference	PCB Footprint	Power Pins Visible	Primitive
1	SCHEMATIC1 : PAGE1	480	320	INS92	C1	CAPCK05	<input type="checkbox"/>	DEFAULT
2	SCHEMATIC1 : PAGE1	240	300	INS26	J1	JUMPER2	<input type="checkbox"/>	DEFAULT
3	SCHEMATIC1 : PAGE1	370	270	INS51	L1	RES1000	<input type="checkbox"/>	DEFAULT
4	SCHEMATIC1 : PAGE1	540	300	INS67	L2	RES1000	<input type="checkbox"/>	DEFAULT

A small note window titled '*Fără titlu - Note...' is also visible in the background.

VASILE_STEFANIA - Notepad

Fișier Editare Format Vizualizare Ajutor

Revised: Thursday, January 27, 2022
Revision:

Bill Of Materials January 27,2022 19:28:15 Page1

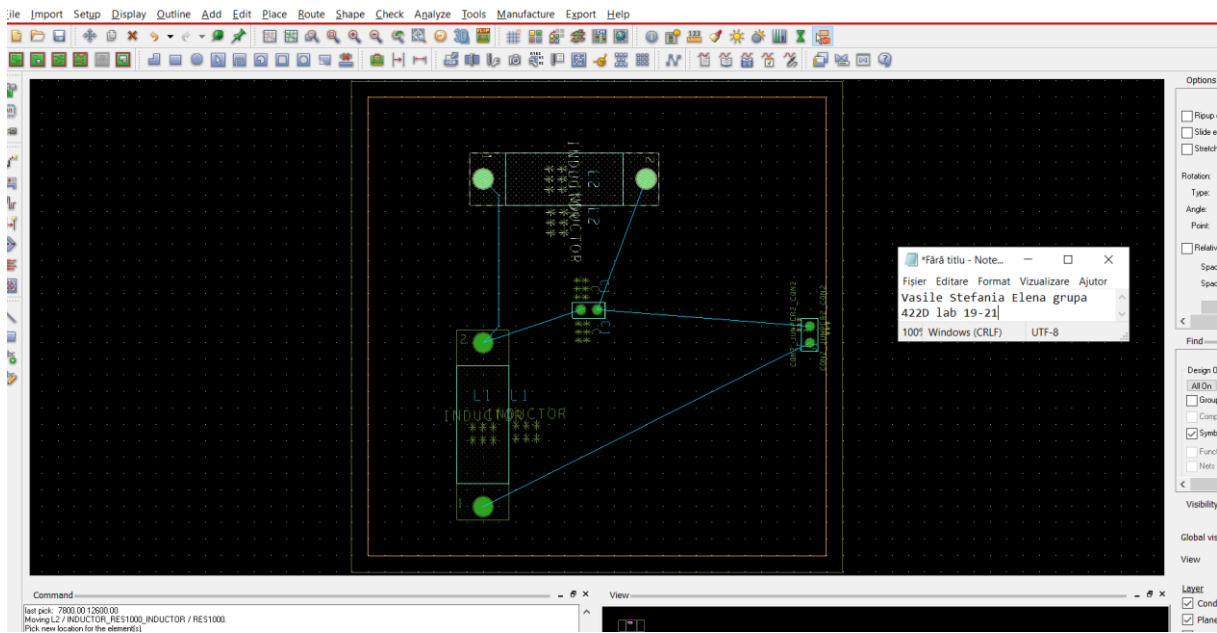
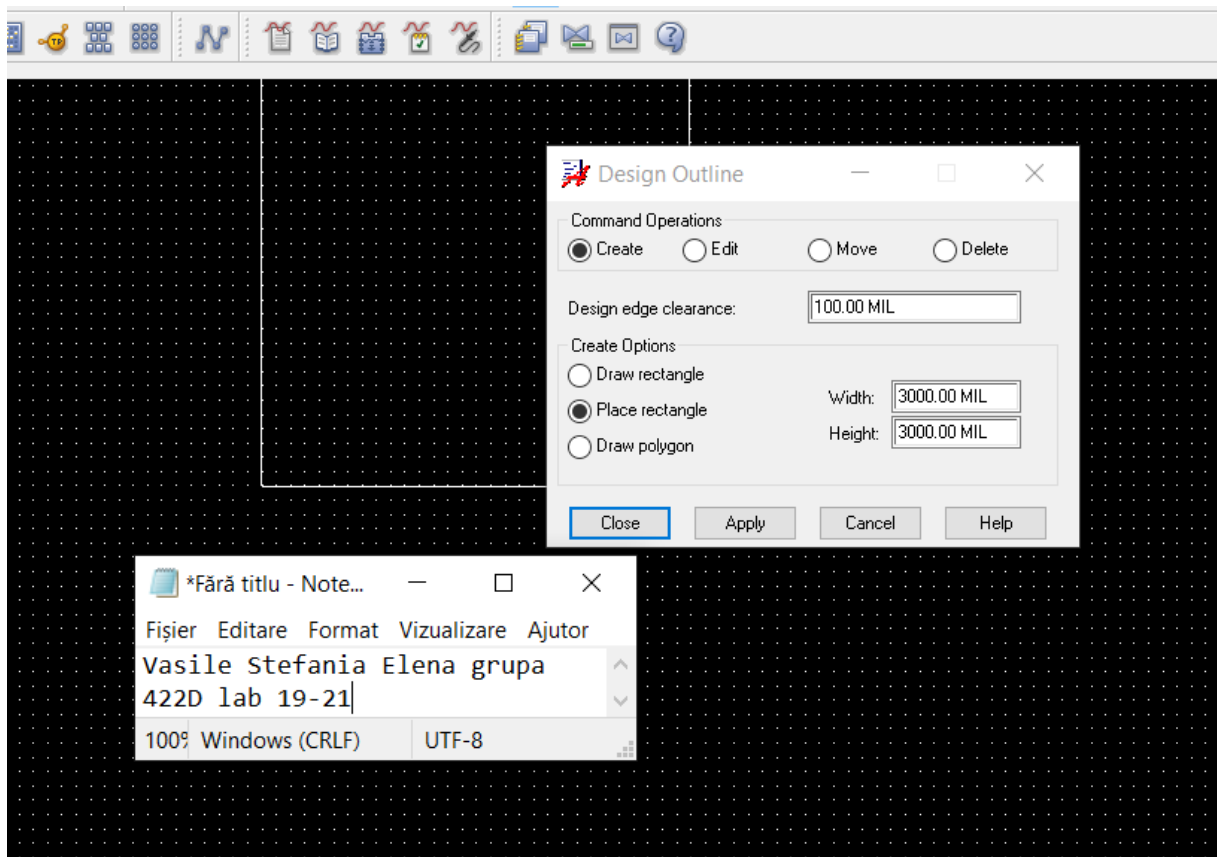
Item	Quantity	Reference	Part
1	1	C1	C
2	1	J1	CON2
3	2	L1,L2	INDUCTOR

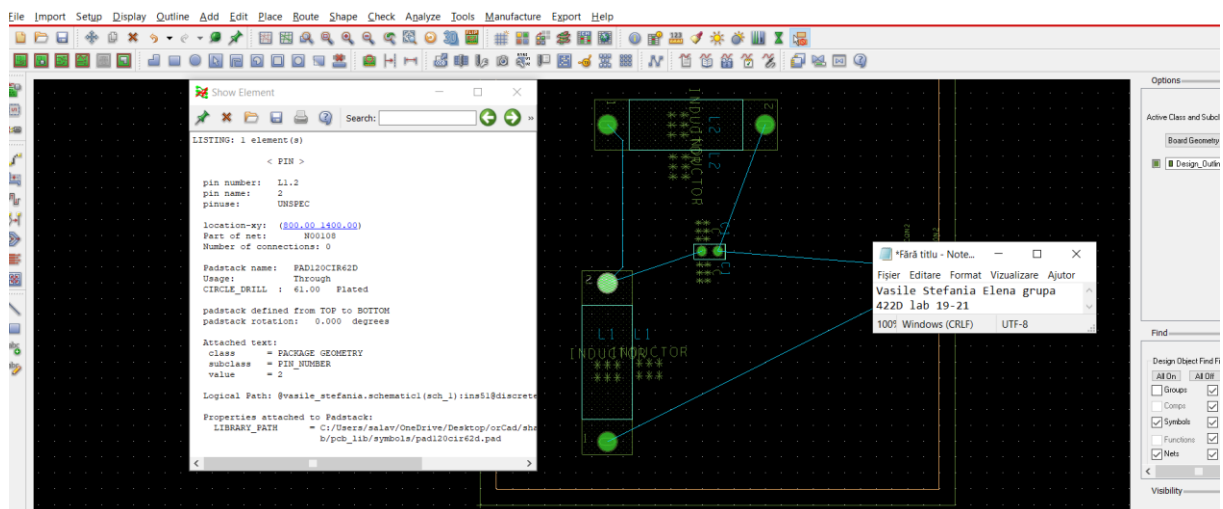
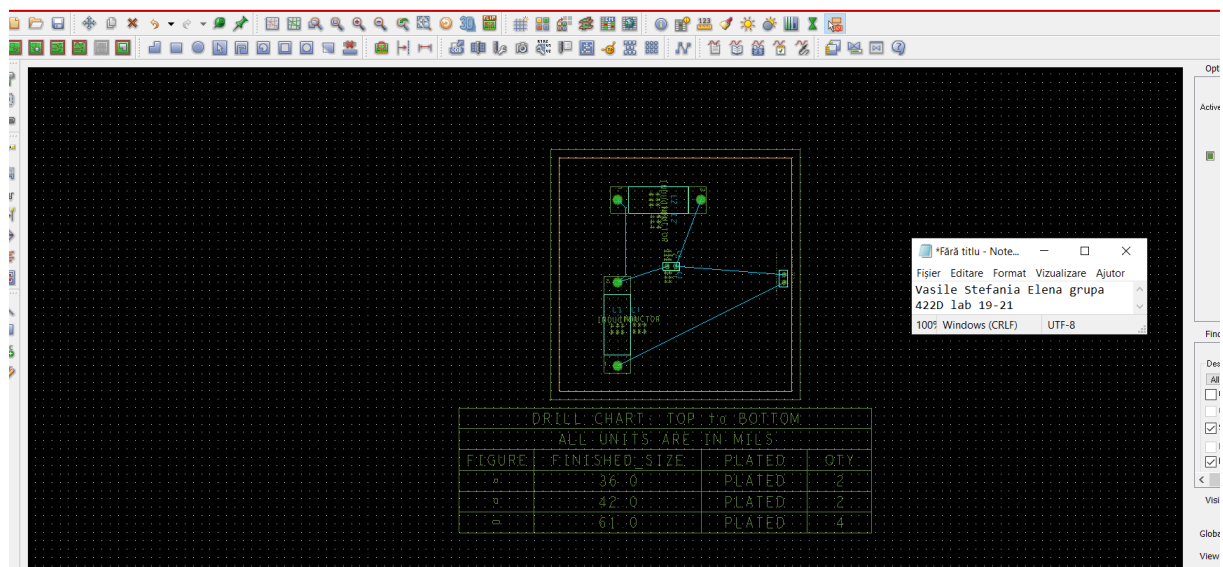
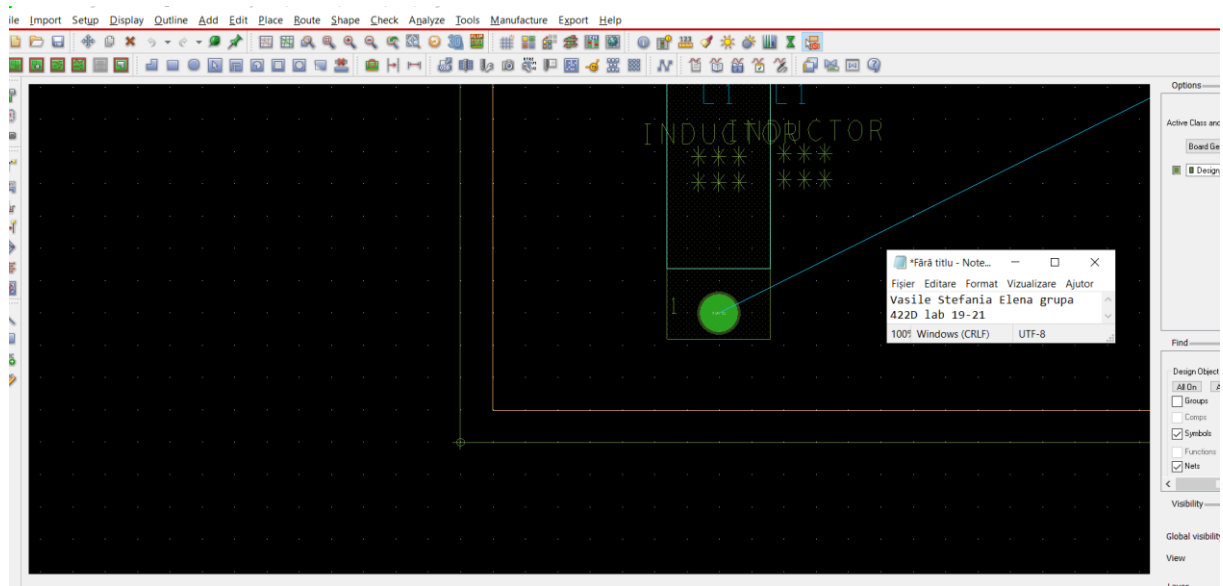
*Fără titlu - Note...
Fișier Editare Format Vizualizare Ajutor
Vasile Stefania Elena grupa
422D lab 19-21
100% Windows (CRLF) UTF-8

File Import Setup Display Route Add Edit Place Route Shape Check Analyze Tools Measurement Export Help



*Fără titlu - Note...
Fișier Editare Format Vizualizare Ajutor
Vasile Stefania Elena grupa
422D lab 19-21
100% Windows (CRLF) UTF-8





Allegro Constraint Manager (connected to OrCAD PCB Designer Lite 17.2) [VASILE_STEFANIA] - [Physical / Net / ...]

File Edit Objects Column View Analyze Audit Tools Window Help

Worksheet Selector

- Electrical
- Physical
- Physical Constraint Set
 - All Layers
- Net
 - All Layers
- Region
 - All Layers

Objects		Referenced Physical CSet	Line Width		Neck		Gather
Type	Name		Min mil	Max mil	Min Width mil	Max Length mil	
Dsn	VASILE_STEFANIA	DEFAULT	5.00	0.00	5.00	0.00	
Net	N00108	DEFAULT	5.00	0.00	5.00	0.00	
Net	N00126	DEFAULT	19.68	0.00	5.00	0.00	
Net	N00133	DEFAULT	5.00	0.00	5.00	0.00	

*Fără titlu - Note...

Fișier Editare Format Vizualizare Ajutor

Vasile Stefania Elena grupa

422D lab 19-21

100% Windows (CRLF) UTF-8

File Import Setup Display Outline Add Edit Place Route Shape Check Analyze Tools Manufacture Export Help

Options

- Top
- Bottom
- N00133
- 100

Subtle Show prefer

Show vis: Off

☒ Grids

☒ Clip dangling c

Smooths Minima

Find

Design Object Find Filter

All On: All Off

☐ Groups ☐ Bo

☐ Comps ☒ She

☐ Symbols ☐ Vol

☐ Functions ☒ Cl

☐ Nets ☐ Di

Visibility

Global visibility On

View

DRILL CHART: TOP to BOTTOM

