

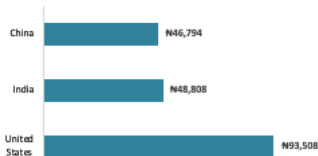
GLOBAL SUPERSTORE DASHBOARD

Least Profitable Product in Sounteast Asia
Table
-N18,618

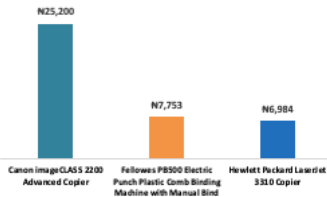
Least Profitable City in U.S
Lancaster
-N157.37

Highest Avg. Profitable Subcategory in Australia
Appliances
N139.01

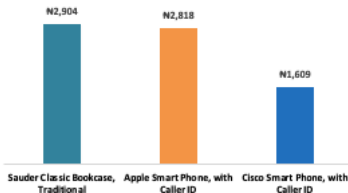
Top 3 Countries by Profit in Global Superstore 2014



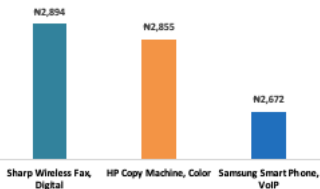
Top 3 Profitable Products in United State



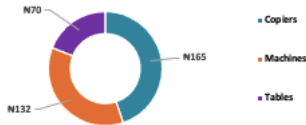
Top 3 Profitable Prodcts in India



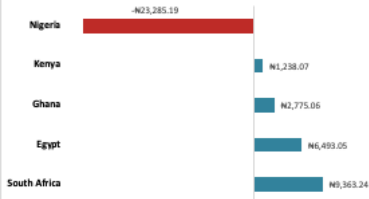
Top 3 Profitable Products in China



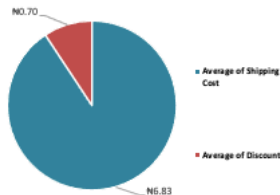
Top 3 U.S Subcategories by Avg. Shipping Cost in U.S



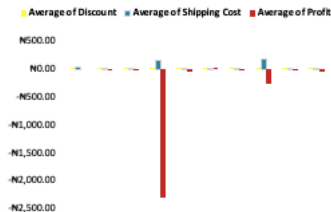
Nigeria's Profit vs Other African Countries (2014)



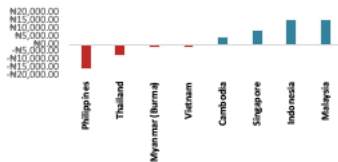
Nigeria's Performance: Shipping Costs & Discounts



Factors Contribution to Low Average Profit in Lancaster

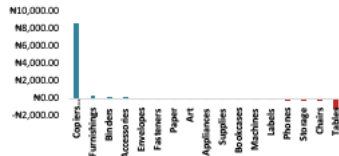


Least Profitable Sub-category by Country in Southeast Asia



Top Customer Profit and Purchases

TC-20980



Order ID

CA-2011-100006
CA-2011-100090
CA-2011-100293
CA-2011-100328
CA-2011-100363
CA-2011-100391
CA-2011-100678
CA-2011-100706
CA-2011-100762
CA-2011-100860
CA-2011-100867
CA-2011-100881
CA-2011-100895
CA-2011-100916
CA-2011-100972
CA-2011-101147
CA-2011-101175
CA-2011-101266
CA-2011-101364