

# SALES REPORT DASHBOARD

Date

All

Product Category

All

Store Name

All

Store City

All

Store Location

All

829K

Total Orders

5

Total Category

\$4.01M

Total Profit

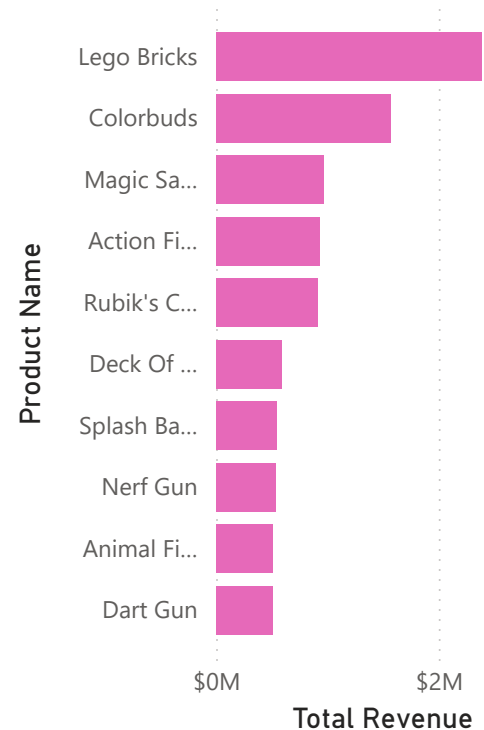
\$14.44M

Total Revenue

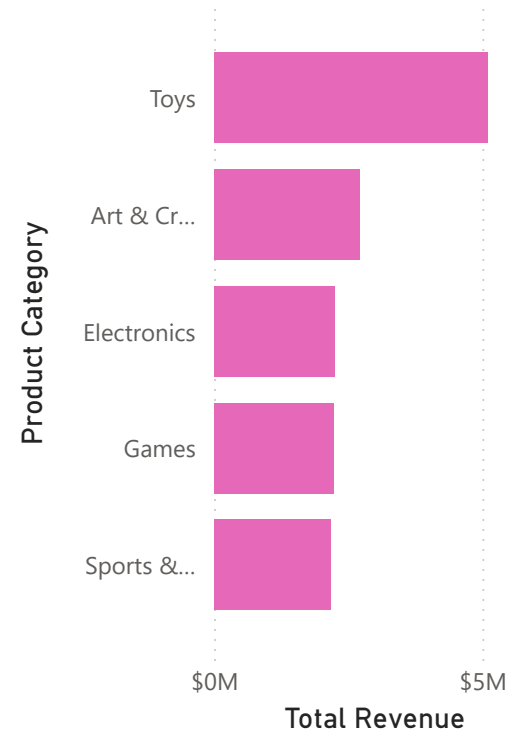
1M

Total Unit


## Best Selling Product



## Total Revenue by Product Category



## Total Revenue by Start of Month, Start of Week and Date



## Total Revenue by Store Location

