

### Source 1 - Zhang 21 Paper

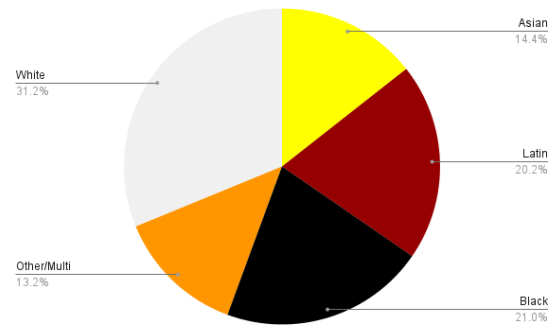
The Zhang paper examines hate crimes against Asian Americans from \*\*1992 to 2014\*\* using data from the National Incident-Based Reporting System (NIBRS), comparing them with crimes targeting African Americans and Hispanics. It explores two theoretical models: the \*\*minority-general model\*\*, which posits that hate crimes against all minorities share similar characteristics, and the \*\*minority-specific model\*\*, which argues that Asian Americans experience unique hate crime patterns due to stereotypes like the "model minority" myth. The findings reveal significant differences in offender demographics and incident characteristics for Asian Americans, supporting the minority-specific model. Unlike hate crimes against African Americans or Hispanics, which are often perpetrated by White offenders, those targeting Asians are more likely to involve non-White perpetrators, often strangers, and occur in neighborhoods where Asians are not the majority.

However, the study's temporal focus (1992–2014) limits its relevance to more recent trends, particularly the surge in anti-Asian hate crimes during the COVID-19 pandemic. The pandemic introduced a dramatic escalation in public, violent attacks against Asians, fueled by xenophobic rhetoric like "China virus." While the study underscores longstanding challenges such as underreporting and systemic invisibility, it does not address the contemporary political and social climate, including intensified scapegoating and heightened visibility of anti-Asian violence. This gap highlights the importance of extending research beyond 2014 to capture the evolving dynamics of hate crimes against Asian Americans in light of recent crises.

<https://pmc.ncbi.nlm.nih.gov/articles/PMC7790522/>

## Source 2 - NYPD Hate Crime Complaints 2020 through 2023

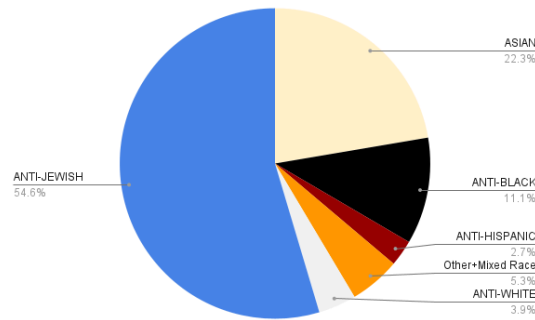
Figure 1 - 2020 NYC Racial Demographics



Caption 1 - These stay about the same for years 2020-2023. White is plurality.

[https://www.nyc.gov/assets/planning/download/pdf/planning-level/nyc-population/census2020/dcp\\_2020-census-briefing-booklet-1.pdf?r=3#%5B%7B%22num%22%3A103%2C%22gen%22%3A0%7D%2C%7B%22name%22%3A%22FtR%22%7D%2C-20%2C-197%2C1856%2C991%5D](https://www.nyc.gov/assets/planning/download/pdf/planning-level/nyc-population/census2020/dcp_2020-census-briefing-booklet-1.pdf?r=3#%5B%7B%22num%22%3A103%2C%22gen%22%3A0%7D%2C%7B%22name%22%3A%22FtR%22%7D%2C-20%2C-197%2C1856%2C991%5D)

Figure 2 - 2020-2023 Combined NYPD Hate Crime Complaints (Exactly 2000 total)



Caption 2 - Asian consolidated complaints are 22.3% but are only 14% of the population. Jewish Complaints are majority.

Data pulled from NYPD.

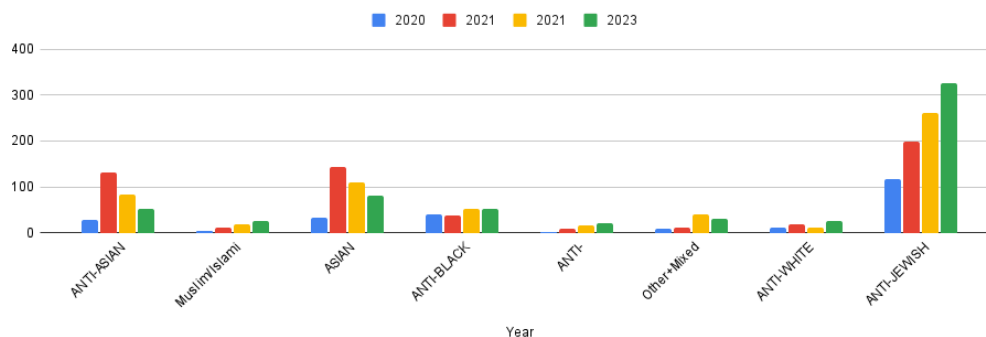
<https://www.nyc.gov/site/nypd/stats/reports-analysis/hate-crimes.page>

Consolidated here.

<https://docs.google.com/spreadsheets/d/1qH1AQ-DfWinw8MCoe6-CY3QbrFcrTIOP71ilvHxG-Tk/edit?gid=114648416#gid=114648416>

Figure 3 - 2020-2023 NYPD Hate Crime Complaints

2020, 2021, 2021 and 2023



Caption 3 - Same data as Figure 2 but parsed by year. Anti Asian complaints peaked in 2021. Anti Muslim and Jewish complaints are increasing.

Figure 3 - 2020 Anti Asian Hate Crime Arrests

Bias-Motivation	Race	Gender	Age	Number	Precinct
ANTI-ASIAN	BLACK	FEMALE	15	27	044
ANTI-ASIAN	BLACK	FEMALE	15	28	044
ANTI-ASIAN	BLACK	FEMALE	15	29	044
ANTI-ASIAN	BLACK	FEMALE	18	31	046
ANTI-ASIAN	BLACK	FEMALE	19	21	028
ANTI-ASIAN	BLACK	FEMALE	50	5	007
ANTI-ASIAN	BLACK	MALE	19	54	078
ANTI-ASIAN	BLACK	MALE	38	3	006
ANTI-ASIAN	BLACK	MALE	53	58	084
ANTI-ASIAN	BLACK	MALE	53	59	084
ANTI-ASIAN	BLACK	MALE	60	46	066
ANTI-ASIAN	BLACK HISPANIC	MALE	38	1	005
ANTI-ASIAN	BLACK HISPANIC	MALE	39	24	040
ANTI-ASIAN	WHITE	FEMALE	33	14	013
ANTI-ASIAN	WHITE	MALE	50	11	010
ANTI-ASIAN	WHITE HISPANIC	MALE	13	18	023
ANTI-ASIAN	WHITE HISPANIC	MALE	13	19	023
ANTI-ASIAN	WHITE HISPANIC	MALE	44	82	112
ANTI-ASIAN	WHITE HISPANIC	MALE	50	83	112
ANTI-ASIAN	WHITE HISPANIC	FEMALE	70	89	120
ANTI-HINDU	ASIAN / PACIFIC ISLANDER	MALE	47	80	110
ANTI-BLACK	ASIAN / PACIFIC ISLANDER	MALE	34	20	023
ANTI-BLACK	ASIAN / PACIFIC ISLANDER	MALE	54	73	101
ANTI-JEWISH	ASIAN / PACIFIC ISLANDER	MALE	53	17	019
ANTI-JEWISH	ASIAN / PACIFIC ISLANDER	MALE	25	39	060
ANTI-JEWISH	ASIAN / PACIFIC ISLANDER	MALE	15	67	090

Caption 3 - 93 total arrests, 21 Anti Asian, 6 Asian perpetrators. 13/21, the majority Anti Asian offenders, are Black.

<https://www.nyc.gov/site/nypd/stats/reports-analysis/hate-crimes.page>

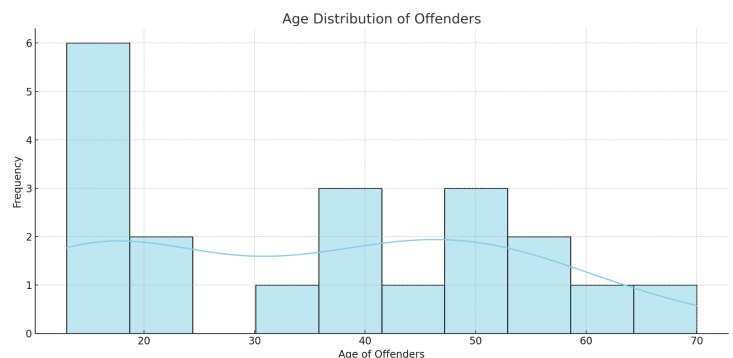
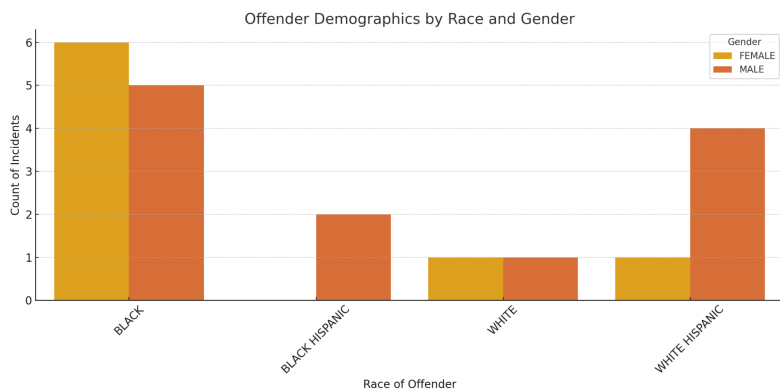


Figure 4 - 2021 Anti Asian Hate Crime Arrests

Bias Motivation	Race	Gender	Age	Precinct	Number
ANTI-ASIAN	ASIAN / PACIFIC ISLANDER	MALE	32	109	23
ANTI-ASIAN	ASIAN / PACIFIC ISLANDER	MALE	32	109	22
ANTI-ASIAN	ASIAN / PACIFIC ISLANDER	MALE	32	109	24
ANTI-ASIAN	ASIAN / PACIFIC ISLANDER	MALE	32	109	25
ANTI-ASIAN	ASIAN / PACIFIC ISLANDER	MALE	42	070	44
ANTI-ASIAN	BLACK	FEMALE	14	007	1
ANTI-ASIAN	BLACK	FEMALE	15	071	3
ANTI-ASIAN	BLACK	FEMALE	16	071	4
ANTI-ASIAN	BLACK	FEMALE	25	120	8
ANTI-ASIAN	BLACK	FEMALE	25	107	9
ANTI-ASIAN	BLACK	FEMALE	25	107	10
ANTI-ASIAN	BLACK	FEMALE	25	107	11
ANTI-ASIAN	BLACK	FEMALE	25	107	12
ANTI-ASIAN	BLACK	FEMALE	29	007	19
ANTI-ASIAN	BLACK	FEMALE	31	007	21
ANTI-ASIAN	BLACK	FEMALE	38	072	37
ANTI-ASIAN	BLACK	FEMALE	50	005	53
ANTI-ASIAN	BLACK	MALE	15	007	2
ANTI-ASIAN	BLACK	MALE	21	007	6
ANTI-ASIAN	BLACK	MALE	26	062	13
ANTI-ASIAN	BLACK	MALE	34	007	30
ANTI-ASIAN	BLACK	MALE	35	077	32
ANTI-ASIAN	BLACK	MALE	35	077	33
ANTI-ASIAN	BLACK	MALE	35	014	34
ANTI-ASIAN	BLACK	MALE	37	014	36
ANTI-ASIAN	BLACK	MALE	38	007	39
ANTI-ASIAN	BLACK	MALE	38	007	40
ANTI-ASIAN	BLACK	MALE	38	007	41
ANTI-ASIAN	BLACK	MALE	42	007	45
ANTI-ASIAN	BLACK	MALE	46	010	47
ANTI-ASIAN	BLACK	MALE	47	007	49
ANTI-ASIAN	BLACK	MALE	49	025	52
ANTI-ASIAN	BLACK	MALE	52	061	54
ANTI-ASIAN	BLACK	MALE	55	024	55
ANTI-ASIAN	BLACK	MALE	55	014	56
ANTI-ASIAN	BLACK	MALE	58	005	58
ANTI-ASIAN	HISPANIC	MALE	20	014	5
ANTI-ASIAN	HISPANIC	MALE	27	007	14
ANTI-ASIAN	HISPANIC	MALE	27	007	15
ANTI-ASIAN	HISPANIC	MALE	31	007	20
ANTI-ASIAN	HISPANIC	MALE	32	114	26
ANTI-ASIAN	HISPANIC	MALE	32	014	27
ANTI-ASIAN	HISPANIC	MALE	33	005	28
ANTI-ASIAN	HISPANIC	MALE	35	014	31
ANTI-ASIAN	HISPANIC	MALE	38	007	38

ANTI-ASIAN	HISPANIC	MALE	38	084	42
ANTI-ASIAN	HISPANIC	MALE	41	007	43
ANTI-ASIAN	HISPANIC	MALE	47	109	48
ANTI-ASIAN	HISPANIC	MALE	48	014	51
ANTI-ASIAN	HISPANIC	MALE	58	009	57
ANTI-ASIAN	HISPANIC	MALE	63	014	59
ANTI-ASIAN	UNKNOWN	MALE	23	005	7
ANTI-ASIAN	WHITE	MALE	28	062	16
ANTI-ASIAN	WHITE	MALE	28	062	17
ANTI-ASIAN	WHITE	MALE	28	062	18
ANTI-ASIAN	WHITE	FEMALE	34	007	29
ANTI-ASIAN	WHITE	MALE	36	014	35
ANTI-ASIAN	WHITE	FEMALE	44	019	46
ANTI-ASIAN	WHITE	MALE	47	013	50
ANTI-BLACK	ASIAN / PACIFIC ISLANDER	MALE	18	122	61
ANTI-BLACK	ASIAN / PACIFIC ISLANDER	MALE	19	122	62
ANTI-BLACK	ASIAN / PACIFIC ISLANDER	MALE	22	122	63
ANTI-CATHOLIC	ASIAN / PACIFIC ISLANDER	MALE	29	062	81
ANTI-CATHOLIC	ASIAN / PACIFIC ISLANDER	MALE	29	072	82
ANTI-JEWISH	ASIAN / PACIFIC ISLANDER	MALE	19	066	101
ANTI-JEWISH	ASIAN / PACIFIC ISLANDER	MALE	19	066	102
ANTI-JEWISH	ASIAN / PACIFIC ISLANDER	MALE	20	066	104
ANTI-JEWISH	ASIAN / PACIFIC ISLANDER	MALE	20	066	105
ANTI-JEWISH	ASIAN / PACIFIC ISLANDER	MALE	20	066	106
ANTI-JEWISH	ASIAN / PACIFIC ISLANDER	MALE	20	066	107
ANTI-JEWISH	ASIAN / PACIFIC ISLANDER	MALE	20	066	108
ANTI-JEWISH	ASIAN / PACIFIC ISLANDER	MALE	20	066	109
ANTI-JEWISH	ASIAN / PACIFIC ISLANDER	MALE	20	066	110
ANTI-JEWISH	ASIAN / PACIFIC ISLANDER	MALE	23	018	112
ANTI-JEWISH	ASIAN / PACIFIC ISLANDER	MALE	23	007	113
ANTI-JEWISH	ASIAN / PACIFIC ISLANDER	MALE	24	007	114
ANTI-JEWISH	ASIAN / PACIFIC ISLANDER	MALE	24	007	115
ANTI-JEWISH	ASIAN / PACIFIC ISLANDER	MALE	24	007	116
ANTI-MALE HOMOSEXUAL (GAY)	ASIAN / PACIFIC ISLANDER	MALE	32	025	178
ANTI-MALE HOMOSEXUAL (GAY)	ASIAN / PACIFIC ISLANDER	MALE	30	025	181
ANTI-MALE HOMOSEXUAL (GAY)	ASIAN / PACIFIC ISLANDER	MALE	30	025	182
ANTI-MALE HOMOSEXUAL (GAY)	ASIAN / PACIFIC ISLANDER	MALE	24	025	188
ANTI-TRANSGENDER	ASIAN / PACIFIC ISLANDER	MALE	25	013	206

Caption 4 - 219 total arrests, 59 Anti Asian, 22 Asian Perpetrators. 31/59, the majority of Anti Asian offenders, are black. <https://www.nyc.gov/site/nypd/stats/reports-analysis/hate-crimes.page>

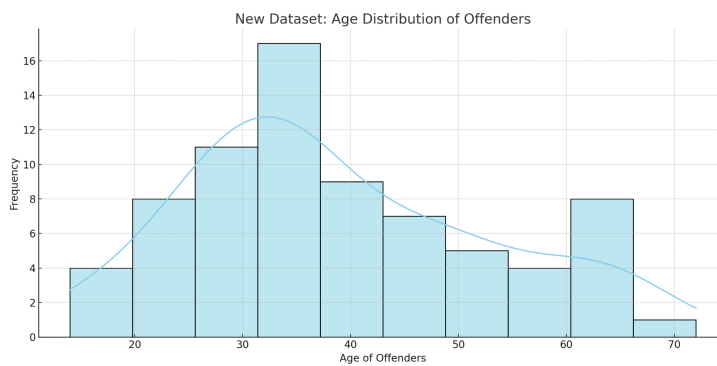
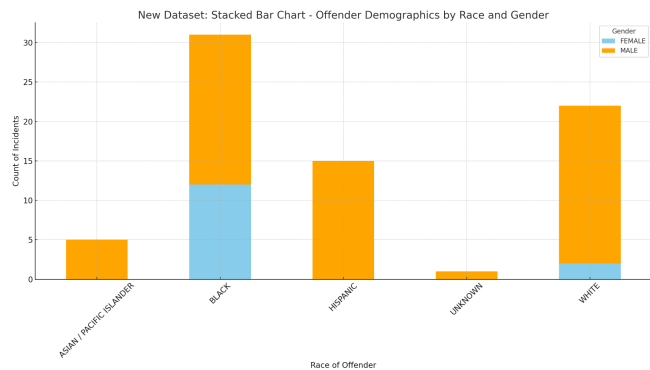


Figure 4 - 2022 Arrests

<b>Bias Motive Description</b>	<b>Arrestee Race Description</b>	<b>Arrestee Reported Age</b>	<b>Arrestee Sex Code</b>	<b>Number</b>	<b>Arrest Precinct Code</b>
ANTI-ASIAN	ASIAN / PACIFIC ISLANDER	23	MALE	7	062
ANTI-ASIAN	ASIAN / PACIFIC ISLANDER	27	MALE	29	014
ANTI-ASIAN	BLACK	14	FEMALE	47	121
ANTI-ASIAN	BLACK	14	FEMALE	48	121
ANTI-ASIAN	BLACK	16	FEMALE	32	007
ANTI-ASIAN	BLACK	19	FEMALE	78	023
ANTI-ASIAN	BLACK	35	FEMALE	4	007
ANTI-ASIAN	BLACK	36	FEMALE	75	075
ANTI-ASIAN	BLACK	41	FEMALE	2	028
ANTI-ASIAN	BLACK	43	FEMALE	49	079
ANTI-ASIAN	BLACK	17	MALE	79	007
ANTI-ASIAN	BLACK	23	MALE	76	109
ANTI-ASIAN	BLACK	24	MALE	38	105
ANTI-ASIAN	BLACK	26	MALE	6	005
ANTI-ASIAN	BLACK	26	MALE	58	007
ANTI-ASIAN	BLACK	28	MALE	51	007
ANTI-ASIAN	BLACK	30	MALE	40	062
ANTI-ASIAN	BLACK	30	MALE	41	062
ANTI-ASIAN	BLACK	30	MALE	42	062
ANTI-ASIAN	BLACK	30	MALE	57	014
ANTI-ASIAN	BLACK	32	MALE	30	005
ANTI-ASIAN	BLACK	38	MALE	53	109
ANTI-ASIAN	BLACK	39	MALE	73	005
ANTI-ASIAN	BLACK	40	MALE	22	007
ANTI-ASIAN	BLACK	40	MALE	36	010
ANTI-ASIAN	BLACK	40	MALE	37	018
ANTI-ASIAN	BLACK	41	MALE	27	009
ANTI-ASIAN	BLACK	43	MALE	34	014
ANTI-ASIAN	BLACK	45	MALE	10	005
ANTI-ASIAN	BLACK	45	MALE	55	014
ANTI-ASIAN	BLACK	45	MALE	56	014
ANTI-ASIAN	BLACK	47	MALE	20	025
ANTI-ASIAN	BLACK	47	MALE	21	025
ANTI-ASIAN	BLACK	48	MALE	23	013
ANTI-ASIAN	BLACK	48	MALE	24	013
ANTI-ASIAN	BLACK	50	MALE	9	025
ANTI-ASIAN	BLACK	51	MALE	3	088
ANTI-ASIAN	BLACK	52	MALE	52	023
ANTI-ASIAN	BLACK	56	MALE	61	049

ANTI-ASIAN	BLACK	59	MALE	5	104
ANTI-ASIAN	BLACK	59	MALE	50	007
ANTI-ASIAN	BLACK HISPANIC	40	MALE	31	030
ANTI-ASIAN	WHITE HISPANIC	16	FEMALE	35	007
ANTI-ASIAN	WHITE HISPANIC	16	FEMALE	68	114
ANTI-ASIAN	WHITE HISPANIC	47	FEMALE	43	007
ANTI-ASIAN	WHITE HISPANIC	47	FEMALE	44	007
ANTI-ASIAN	WHITE HISPANIC	47	FEMALE	45	007
ANTI-ASIAN	WHITE HISPANIC	47	FEMALE	46	007
ANTI-ASIAN	WHITE HISPANIC	52	FEMALE	39	073
ANTI-ASIAN	WHITE HISPANIC	15	MALE	62	107
ANTI-ASIAN	WHITE HISPANIC	16	MALE	63	107
ANTI-ASIAN	WHITE HISPANIC	17	MALE	64	107
ANTI-ASIAN	WHITE HISPANIC	25	MALE	74	001
ANTI-ASIAN	WHITE HISPANIC	28	MALE	25	007
ANTI-ASIAN	WHITE HISPANIC	30	MALE	26	013
ANTI-ASIAN	WHITE HISPANIC	31	MALE	67	060
ANTI-ASIAN	WHITE HISPANIC	32	MALE	77	010
ANTI-ASIAN	WHITE HISPANIC	36	MALE	71	013
ANTI-ASIAN	WHITE HISPANIC	36	MALE	72	013
ANTI-ASIAN	WHITE HISPANIC	41	MALE	1	107
ANTI-ASIAN	WHITE HISPANIC	41	MALE	66	114
ANTI-ASIAN	WHITE HISPANIC	52	MALE	65	084
ANTI-ASIAN	WHITE	43	FEMALE	69	020
ANTI-ASIAN	WHITE	43	FEMALE	70	060
ANTI-ASIAN	WHITE	28	MALE	8	078
ANTI-ASIAN	WHITE	28	MALE	13	014
ANTI-ASIAN	WHITE	28	MALE	14	014
ANTI-ASIAN	WHITE	28	MALE	15	014
ANTI-ASIAN	WHITE	28	MALE	16	014
ANTI-ASIAN	WHITE	28	MALE	17	014
ANTI-ASIAN	WHITE	28	MALE	18	014
ANTI-ASIAN	WHITE	28	MALE	19	014
ANTI-ASIAN	WHITE	37	MALE	28	006
ANTI-ASIAN	WHITE	43	MALE	33	109
ANTI-ASIAN	WHITE	44	MALE	54	072
ANTI-ASIAN	WHITE	54	MALE	11	007
ANTI-ASIAN	WHITE	60	MALE	12	007
ANTI-ASIAN	WHITE	74	MALE	59	013
ANTI-ASIAN	WHITE	77	MALE	60	013
ANTI-OTHER ETHNICITY	ASIAN / PACIFIC ISLANDER	29	MALE	290	019



ANTI-OTHER ETHNICITY	ASIAN / PACIFIC ISLANDER	29	MALE	291	019
ANTI-OTHER RELIGION	ASIAN / PACIFIC ISLANDER	32	MALE	295	109
ANTI-OTHER RELIGION	ASIAN / PACIFIC ISLANDER	32	MALE	296	109
ANTI-OTHER RELIGION	ASIAN / PACIFIC ISLANDER	32	MALE	297	109
ANTI-HINDU	ASIAN / PACIFIC ISLANDER	49	MALE	111	103
ANTI-HINDU	ASIAN / PACIFIC ISLANDER	27	MALE	112	007
ANTI-SIKH	ASIAN / PACIFIC ISLANDER	21	MALE	298	113
ANTI-ISLAMIC(MUSLIM)	ASIAN / PACIFIC ISLANDER	50	MALE	122	066
ANTI-MULTI RACIAL GROUPS	ASIAN / PACIFIC ISLANDER	46	MALE	258	007
ANTI-OTHER ETHNICITY	ASIAN / PACIFIC ISLANDER	41	MALE	263	005
ANTI-BLACK	ASIAN / PACIFIC ISLANDER	44	FEMALE	85	109
ANTI-BLACK	ASIAN / PACIFIC ISLANDER	28	FEMALE	86	033
ANTI-CATHOLIC	ASIAN / PACIFIC ISLANDER	37	MALE	93	109
ANTI-HISPANIC	ASIAN / PACIFIC ISLANDER	27	MALE	116	075
ANTI-JEHOVAH'S WITNESS	ASIAN / PACIFIC ISLANDER	23	MALE	133	109
ANTI-JEWISH	ASIAN / PACIFIC ISLANDER	27	MALE	134	068
ANTI-JEWISH	ASIAN / PACIFIC ISLANDER	17	MALE	141	063
ANTI-JEWISH	ASIAN / PACIFIC ISLANDER	14	MALE	164	061
ANTI-JEWISH	ASIAN / PACIFIC ISLANDER	28	MALE	167	007
ANTI-JEWISH	ASIAN / PACIFIC ISLANDER	16	MALE	168	061
ANTI-JEWISH	ASIAN / PACIFIC ISLANDER	40	MALE	174	007
ANTI-JEWISH	ASIAN / PACIFIC ISLANDER	40	MALE	175	007
ANTI-JEWISH	ASIAN / PACIFIC ISLANDER	14	MALE	184	120

ANTI-JEWISH	ASIAN / PACIFIC ISLANDER	20	MALE	188	063
ANTI-JEWISH	ASIAN / PACIFIC ISLANDER	46	MALE	192	007
ANTI-JEWISH	ASIAN / PACIFIC ISLANDER	46	MALE	193	007
ANTI-JEWISH	ASIAN / PACIFIC ISLANDER	46	MALE	194	044
ANTI-JEWISH	ASIAN / PACIFIC ISLANDER	46	MALE	195	044
ANTI-JEWISH	ASIAN / PACIFIC ISLANDER	46	MALE	196	044
ANTI-JEWISH	ASIAN / PACIFIC ISLANDER	46	MALE	197	044
ANTI-JEWISH	ASIAN / PACIFIC ISLANDER	32	MALE	198	007
ANTI-JEWISH	ASIAN / PACIFIC ISLANDER	22	MALE	201	079
ANTI-MALE HOMOSEXUA L(GAY)	ASIAN / PACIFIC ISLANDER	15	MALE	230	075
ANTI-MALE HOMOSEXUA L(GAY)	ASIAN / PACIFIC ISLANDER	19	MALE	236	007
ANTI-OTHER ETHNICITY	ASIAN / PACIFIC ISLANDER	29	MALE	289	019

Caption 4 - 320 total arrests, 79 Anti Asian Arrests and 27 Asian Perpetrators. POC

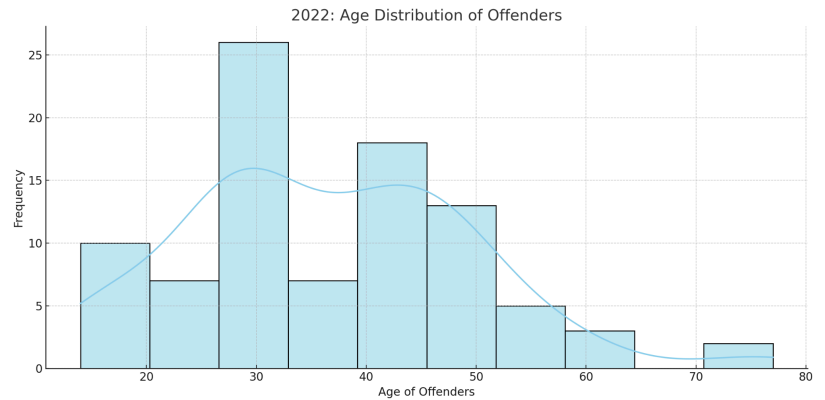
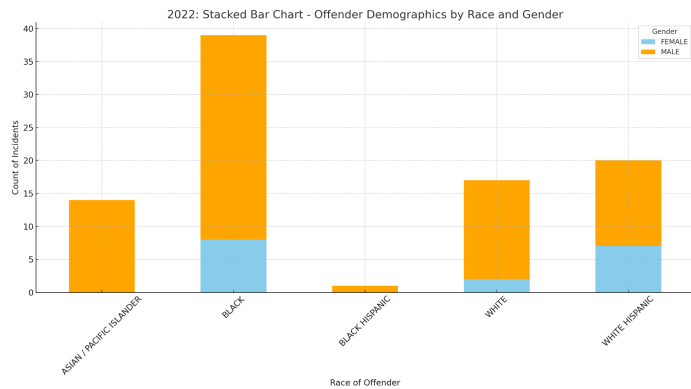


Figure 5 - 2023

Bias Motivation	Race	Age	Gender	Number	Precinct
ANTI-ASIAN	ASIAN / PACIFIC ISLANDER	28	M	18	107
ANTI-ASIAN	ASIAN / PACIFIC ISLANDER	30	M	19	110
ANTI-ASIAN	ASIAN / PACIFIC ISLANDER	46	M	37	109
ANTI-ASIAN	BLACK	13	F	1	060
ANTI-ASIAN	BLACK	32	F	24	107
ANTI-ASIAN	BLACK	34	F	27	084
ANTI-ASIAN	BLACK	38	F	31	023
ANTI-ASIAN	BLACK	24	M	6	014
ANTI-ASIAN	BLACK	25	M	7	108
ANTI-ASIAN	BLACK	28	M	17	084
ANTI-ASIAN	BLACK	31	M	20	010
ANTI-ASIAN	BLACK	31	M	23	090
ANTI-ASIAN	BLACK	36	M	28	018
ANTI-ASIAN	BLACK	36	M	29	094
ANTI-ASIAN	BLACK	38	M	30	007
ANTI-ASIAN	BLACK	40	M	34	005
ANTI-ASIAN	BLACK	51	M	38	078
ANTI-ASIAN	BLACK	54	M	39	005
ANTI-ASIAN	BLACK	38	U	32	110
ANTI-ASIAN	BLACK	39	U	33	014
ANTI-ASIAN	BLACK HISPANIC	43	F	35	078
ANTI-ASIAN	WHITE HISPANIC	18	F	2	115
ANTI-ASIAN	WHITE HISPANIC	28	F	11	024
ANTI-ASIAN	WHITE HISPANIC	28	F	12	024
ANTI-ASIAN	WHITE HISPANIC	28	F	13	024
ANTI-ASIAN	WHITE HISPANIC	28	F	14	024
ANTI-ASIAN	WHITE HISPANIC	28	F	15	024
ANTI-ASIAN	WHITE HISPANIC	28	F	16	024
ANTI-ASIAN	WHITE HISPANIC	21	M	3	115
ANTI-ASIAN	WHITE HISPANIC	21	M	4	115
ANTI-ASIAN	WHITE HISPANIC	27	M	8	115
ANTI-ASIAN	WHITE HISPANIC	27	M	9	115
ANTI-ASIAN	WHITE HISPANIC	28	U	10	024
ANTI-ASIAN	WHITE HISPANIC	43	U	36	101
ANTI-ASIAN	WHITE	22	M	5	006
ANTI-ASIAN	WHITE	31	M	21	013
ANTI-ASIAN	WHITE	31	M	22	062
ANTI-ASIAN	WHITE	32	M	25	112
ANTI-ASIAN	WHITE	33	M	26	007
ANTI-ASIAN	WHITE	56	M	40	007
ANTI-MUSLIM	ASIAN / PACIFIC ISLANDER	30	F	111	103
ANTI-MUSLIM	ASIAN / PACIFIC ISLANDER	30	F	112	103
ANTI-MUSLIM	ASIAN / PACIFIC ISLANDER	49	M	125	107
ANTI-MUSLIM	ASIAN / PACIFIC ISLANDER	30	F	110	103
ANTI-BLACK	ASIAN / PACIFIC ISLANDER	14	M	41	103
ANTI-HISPANIC	ASIAN / PACIFIC ISLANDER	34	M	89	034
ANTI-JEWISH	ASIAN / PACIFIC ISLANDER	13	M	134	107
ANTI-JEWISH	ASIAN / PACIFIC ISLANDER	13	M	135	107
ANTI-JEWISH	ASIAN / PACIFIC ISLANDER	13	M	136	107
ANTI-JEWISH	ASIAN / PACIFIC ISLANDER	14	M	138	007

ANTI-JEWISH	ASIAN / PACIFIC ISLANDER	14	M	141	070
ANTI-JEWISH	ASIAN / PACIFIC ISLANDER	14	M	142	070
ANTI-JEWISH	ASIAN / PACIFIC ISLANDER	14	M	143	070
ANTI-JEWISH	ASIAN / PACIFIC ISLANDER	15	M	149	107
ANTI-JEWISH	ASIAN / PACIFIC ISLANDER	17	M	152	062
ANTI-JEWISH	ASIAN / PACIFIC ISLANDER	25	M	174	005
ANTI-JEWISH	ASIAN / PACIFIC ISLANDER	26	F	178	020
ANTI-JEWISH	ASIAN / PACIFIC ISLANDER	28	M	184	018
ANTI-JEWISH	ASIAN / PACIFIC ISLANDER	29	M	186	049
ANTI-JEWISH	ASIAN / PACIFIC ISLANDER	30	M	187	070
ANTI-JEWISH	ASIAN / PACIFIC ISLANDER	39	M	208	090
ANTI-MALE HOMOSEXUAL (GAY)	ASIAN / PACIFIC ISLANDER	19	M	261	010
ANTI-MALE HOMOSEXUAL (GAY)	ASIAN / PACIFIC ISLANDER	28	M	269	102
ANTI-MALE HOMOSEXUAL (GAY)	ASIAN / PACIFIC ISLANDER	35	M	277	102
ANTI-FEMALE HOMOSEXUAL (LESBIAN)	ASIAN / PACIFIC ISLANDER	18	M	77	068
ANTI-TRANSGENDER	ASIAN / PACIFIC ISLANDER	29	M	343	090

