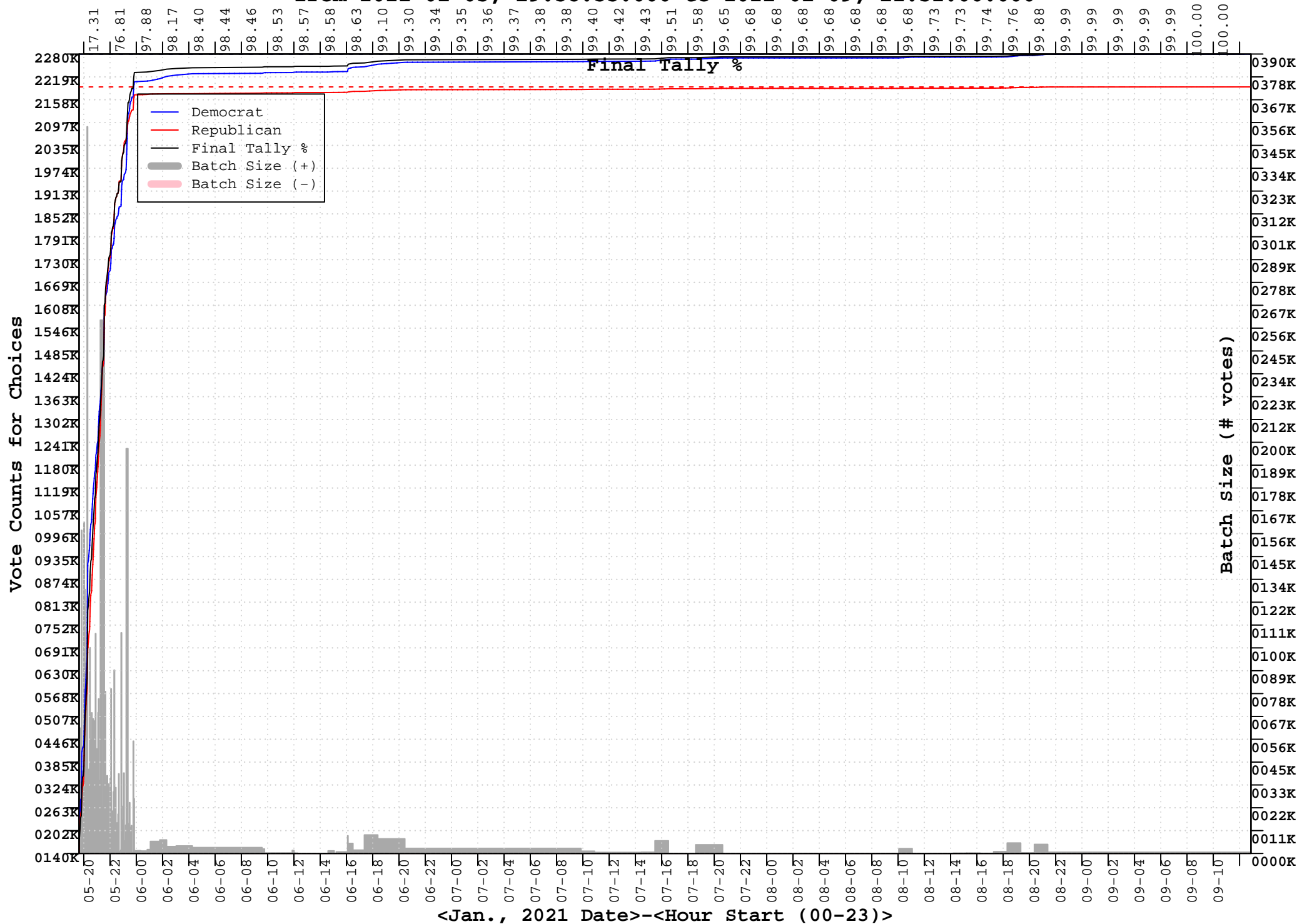


Cumulative votes results in US Senate Runoff Election 2021 in GA from 2021-01-05, 19:38:33:000 to 2021-01-09, 12:52:06:000

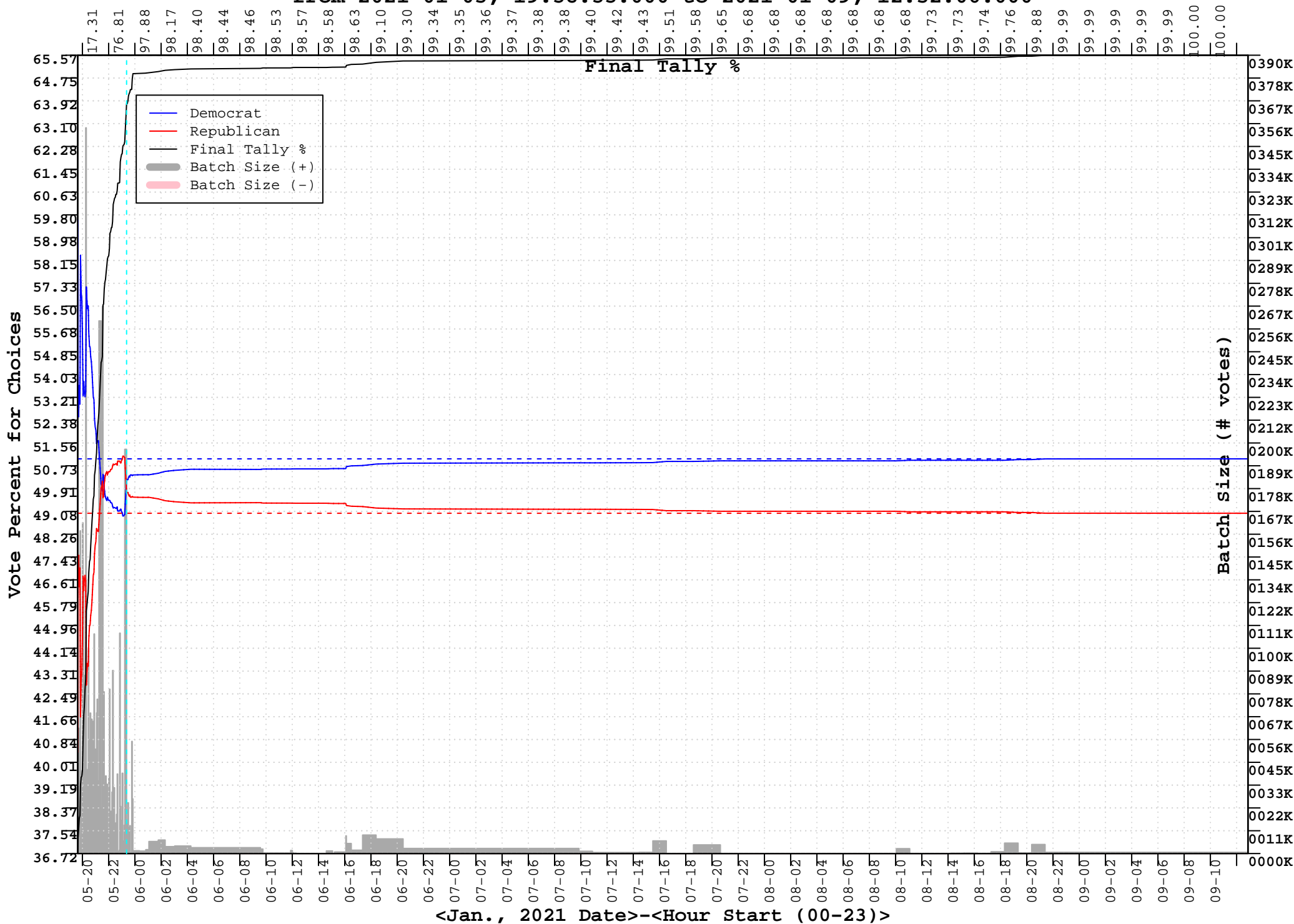


Data Source (replace "-"): <https://static01.nyt.com/elections-assets/2020/data/api/2021-01-05/precincts/GASenateSpecialRunoff-latest.json>

Code source: <https://github.com/StopTheSteal/StopTheSteal/tree/main/Analytics/Scripts/r>

Current time: 2021:01:13:13:40:24:210

Cumulative vote percent results in US Senate Runoff Election 2021 in GA
from 2021-01-05, 19:38:33:000 to 2021-01-09, 12:52:06:000

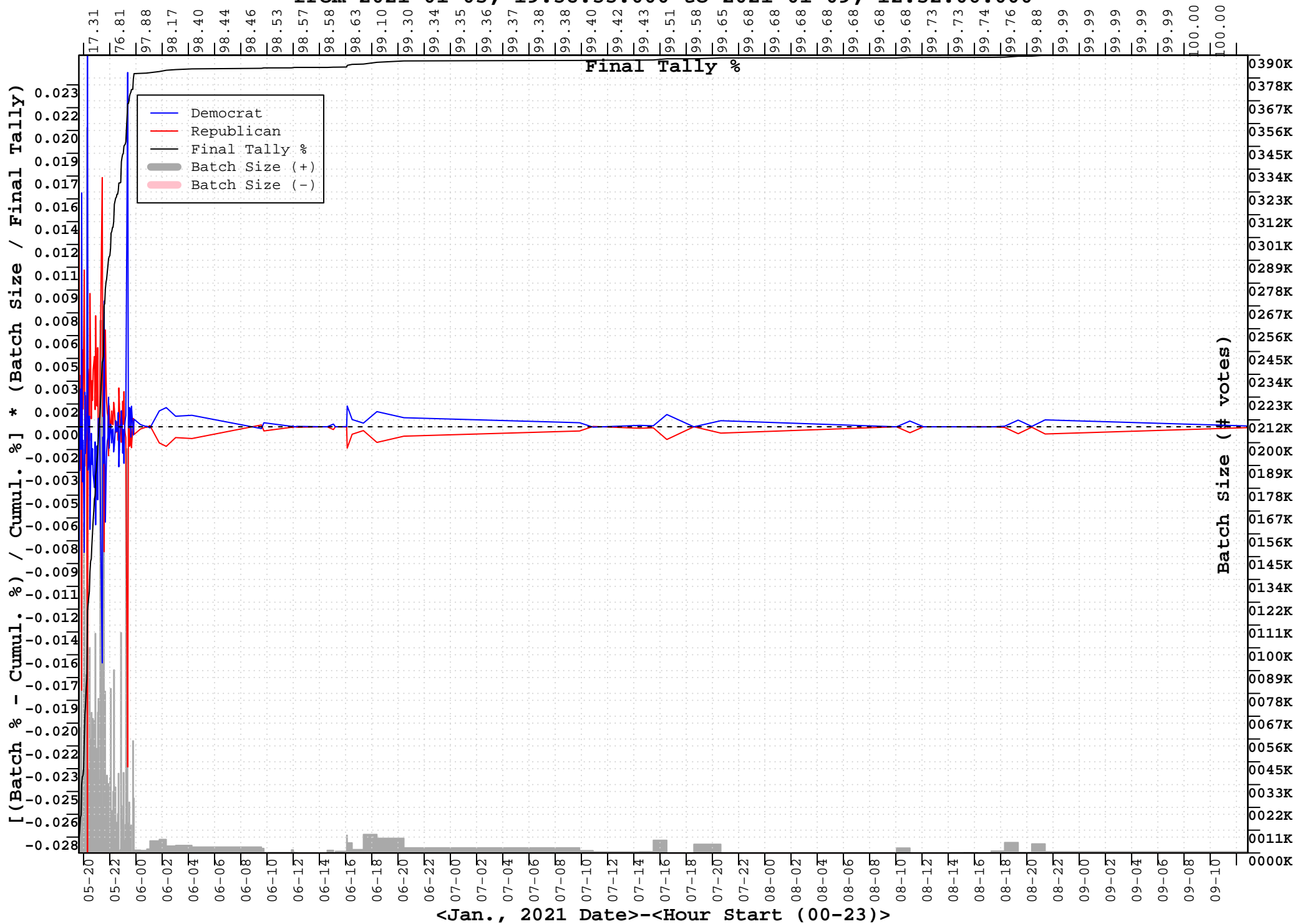


Data Source (replace "-"): <https://static01.nyt.com/elections-assets/2020/data/api/2021-01-05/precincts/GASenateSpecialRunoff-latest.json>

Code source: <https://github.com/StopTheSteal/StopTheSteal/tree/main/Analytics/Scripts/r>

Current time: 2021:01:13:13:40:24:432

Vote batch impact on US Senate Runoff Election 2021 results in GA
from 2021-01-05, 19:38:33:000 to 2021-01-09, 12:52:06:000

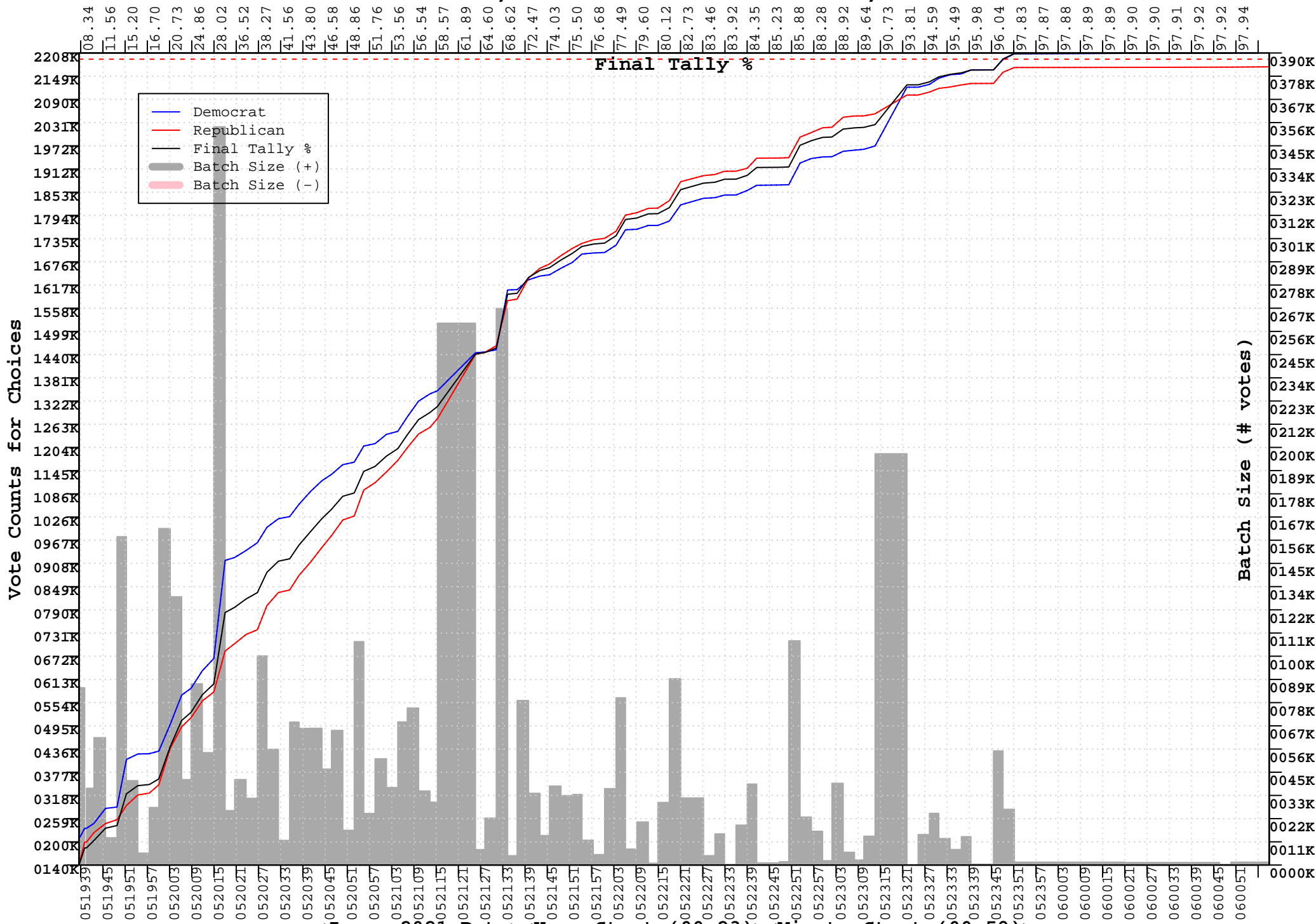


Data Source (replace "-"): <https://static01.nyt.com/elections-assets/2020/data/api/2021-01-05/precincts/GASenateSpecialRunoff-latest.json>

Code source: <https://github.com/StopTheSteal/StopTheSteal/tree/main/Analytics/Scripts/r>

Current time: 2021:01:13:13:40:24:594

Cumulative votes results in US Senate Runoff Election 2021 in GA from 2021-01-05, 19:38:33:000 to 2021-01-06, 01:00:00:000



Data Source (replace "-"): <https://static01.nyt.com/elections-assets/2020/data/api/2021-01-05/precincts/GASenateSpecialRunoff-latest.json>

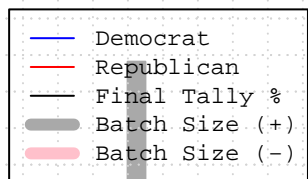
Code source: <https://github.com/StopTheSteal/StopTheSteal/tree/main/Analytics/Scripts/r>

Current time: 2021:01:13:13:40:24:611

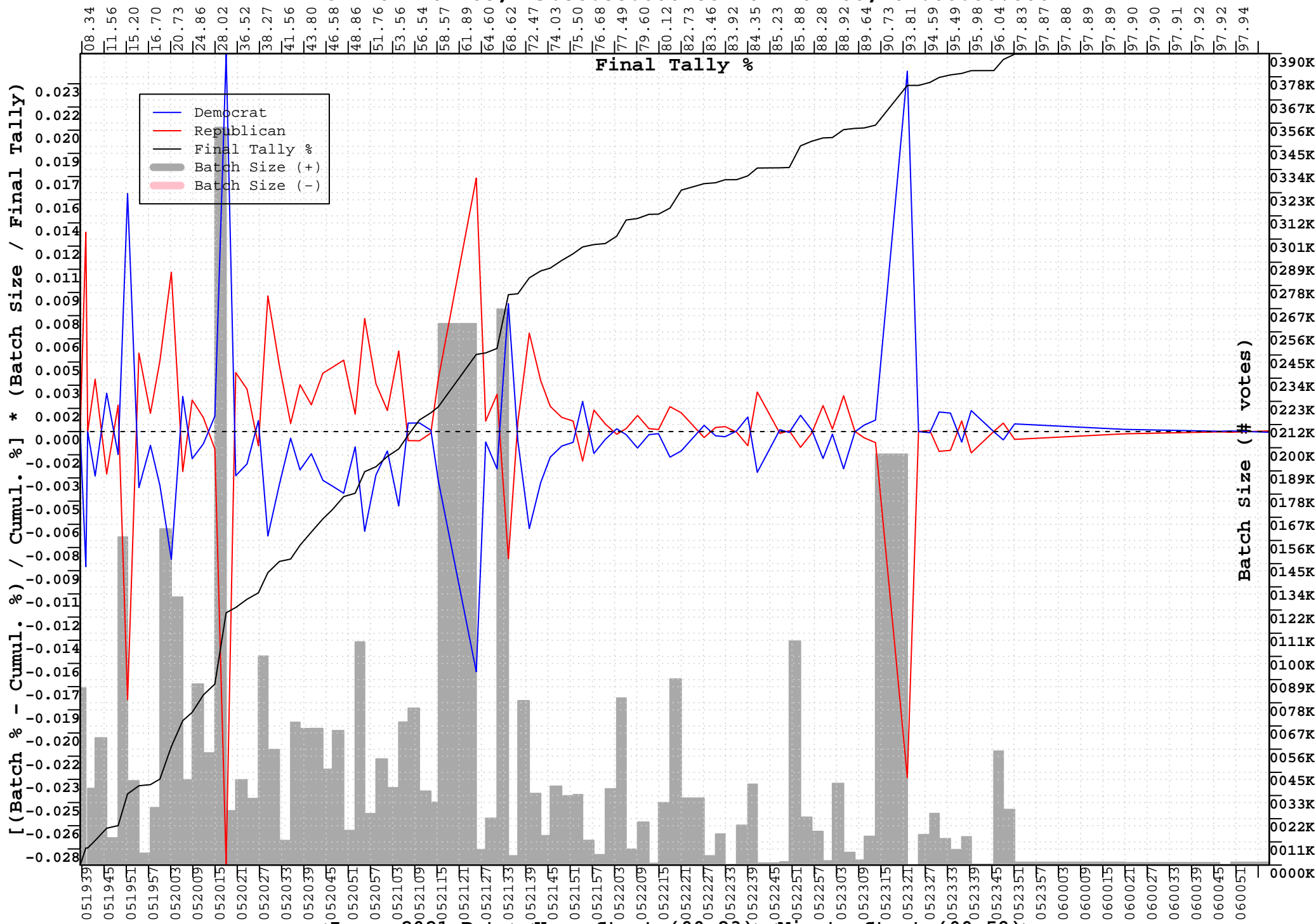
The chart displays the following data series:

- Democrat:** Blue line showing the percentage of votes for the Democratic candidate.
- Republican:** Red line showing the percentage of votes for the Republican candidate.
- Final Tally %:** Black line showing the final tally percentage.
- Batch Size (+/-):** Shaded area representing the batch size for the tally.

The x-axis is labeled with the date and time: <Jan., 2021 Date><Hour Start (00-23)><Minute Start (00-59)>. The y-axis is labeled with the percentage of votes, ranging from 0.000K to 0.390K. A vertical dashed line at 0.189K indicates the winning threshold.



Vote batch impact on US Senate Runoff Election 2021 results in GA from 2021-01-05, 19:38:33:000 to 2021-01-06, 01:00:00:000

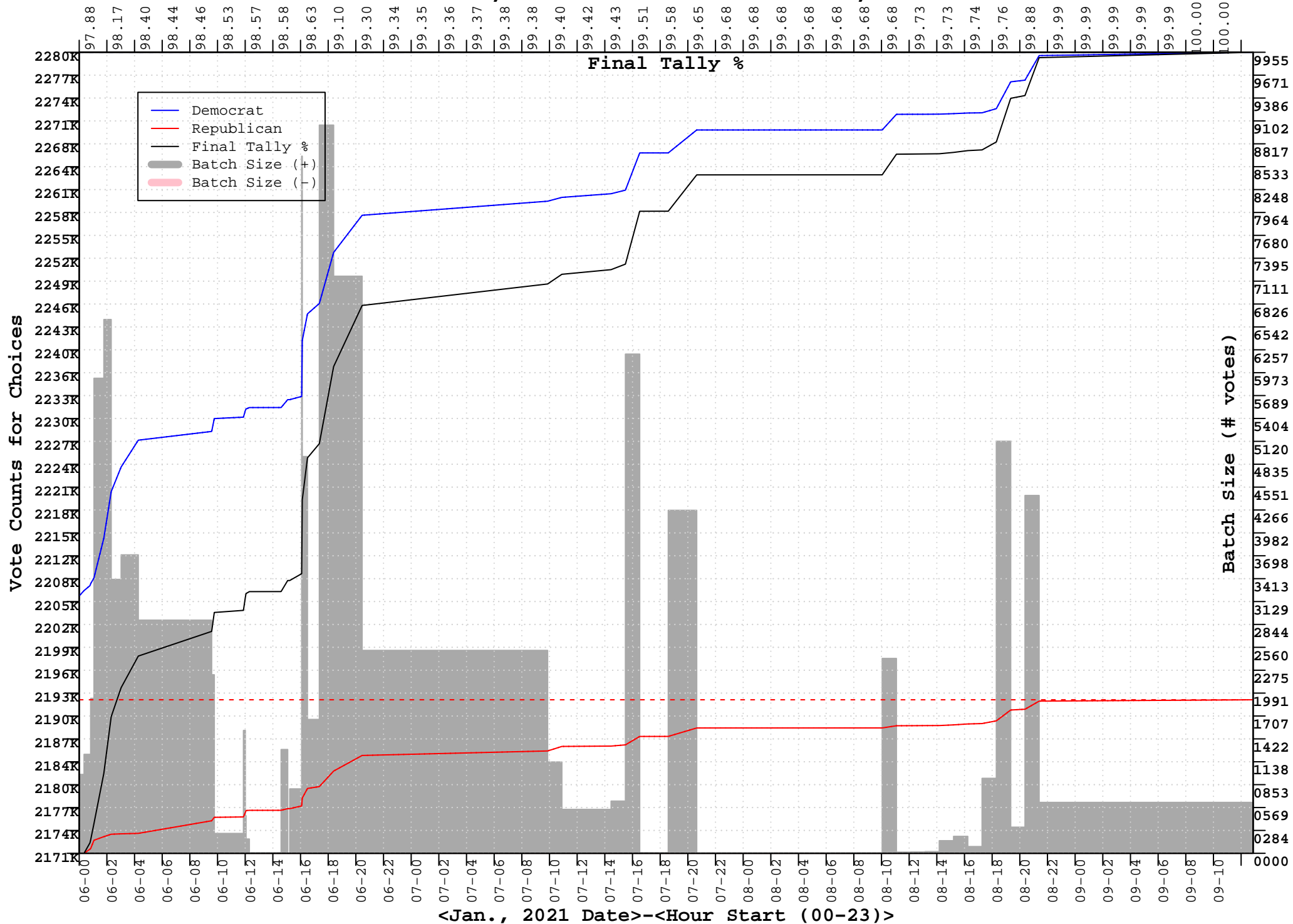


Data Source (replace "-"): <https://static01.nyt.com/elections-assets/2020/data/api/2021-01-05/precincts/GASenateSpecialRunoff-latest.json>

Code source: <https://github.com/StopTheSteal/StopTheSteal/tree/main/Analytics/Scripts/r>

Current time: 2021:01:13:13:40:24:646

Cumulative votes results in US Senate Runoff Election 2021 in GA from 2021-01-06, 00:00:00:000 to 2021-01-09, 12:52:06:000

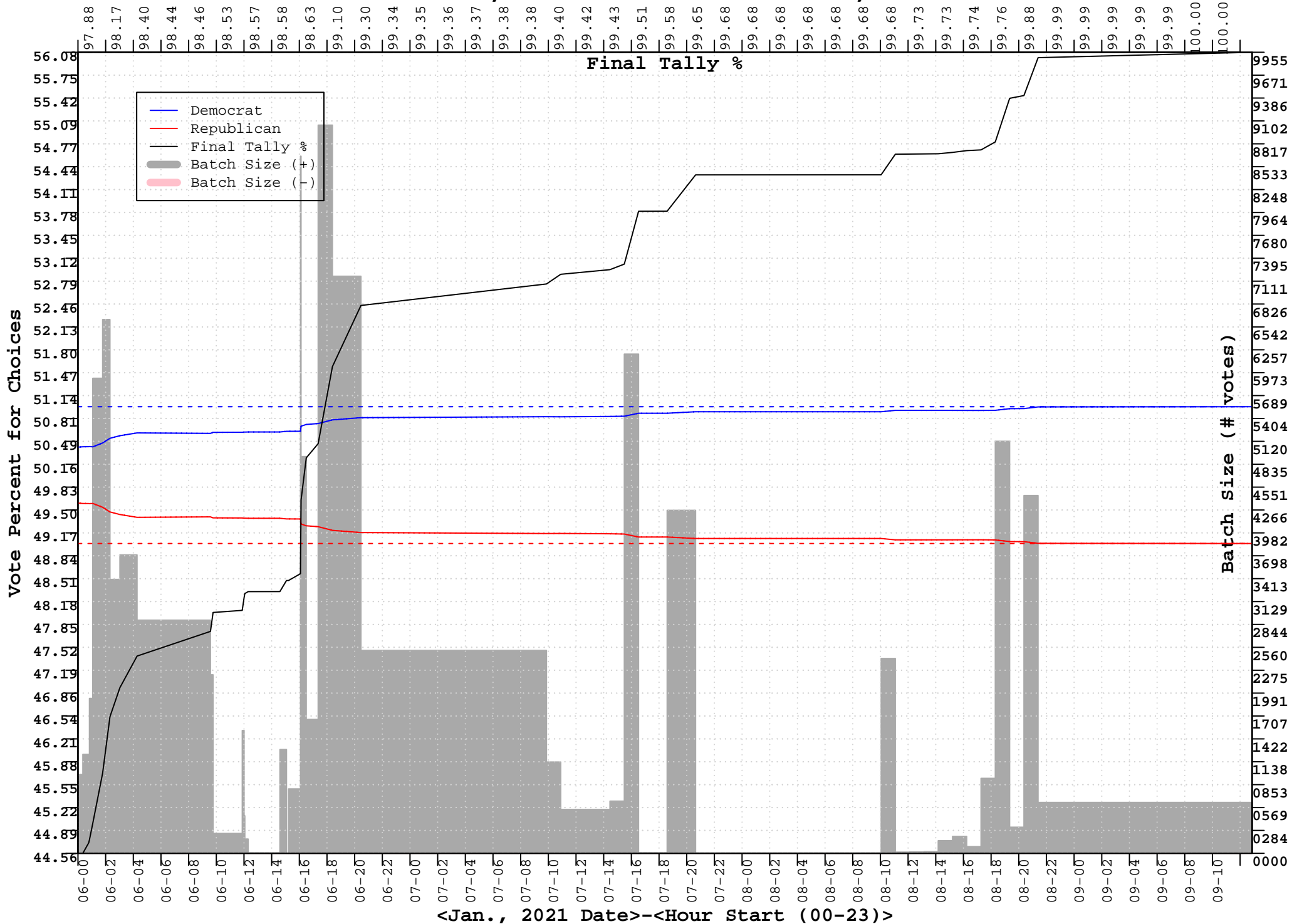


Data Source (replace "-"): <https://static01.nyt.com/elections-assets/2020/data/api/2021-01-05/precincts/GASenateSpecialRunoff-latest.json>

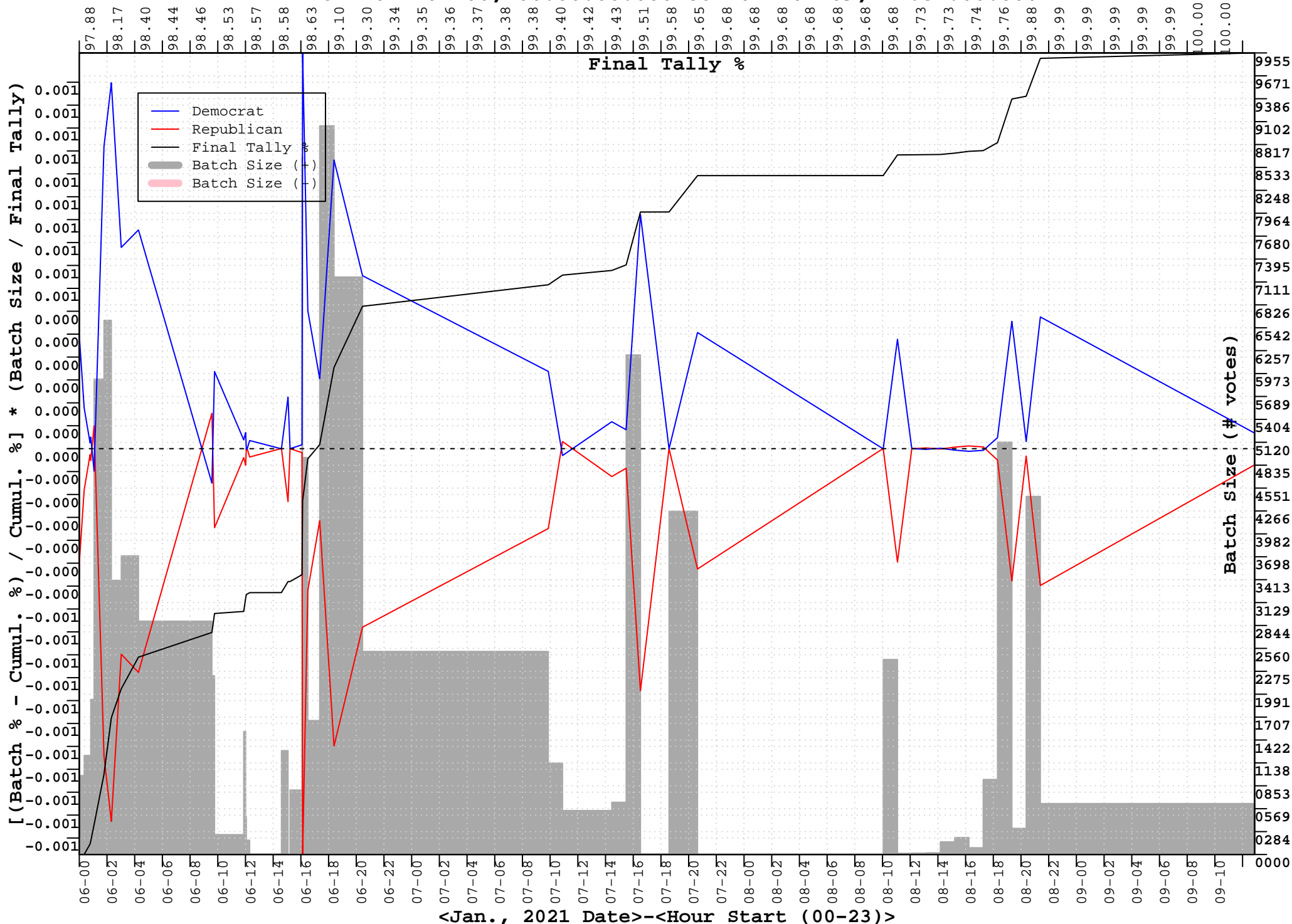
Code source: <https://github.com/StopTheSteal/StopTheSteal/tree/main/Analytics/Scripts/r>

Current time: 2021:01:13:13:40:24:662

Cumulative vote percent results in US Senate Runoff Election 2021 in GA from 2021-01-06, 00:00:00:000 to 2021-01-09, 12:52:06:000



Vote batch impact on US Senate Runoff Election 2021 results in GA from 2021-01-06, 00:00:00:000 to 2021-01-09, 12:52:06:000



Data Source (replace "-"): <https://static01.nyt.com/elections-assets/2020/data/api/2021-01-05/precincts/GASenateSpecialRunoff-latest.json>

Code source: <https://github.com/StopTheSteal/StopTheSteal/tree/main/Analytics/Scripts/r>

Current time: 2021:01:13:13:40:24:696