



# Credit Card Transaction Report

Q4

Q3

Q2

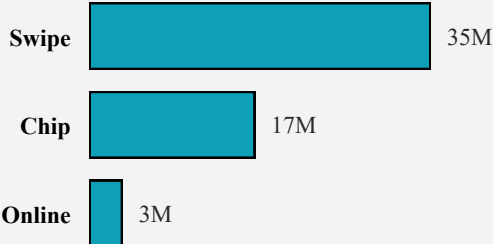
Q1

Medi...

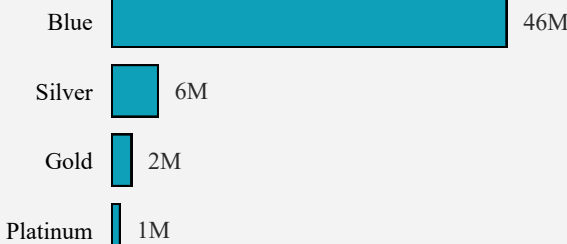
Low

High

## Revenue by Card Category



## Revenue by Card Category



Week\_Start\_Date



All



## Transaction Amount

45M

## Total Interest

8M

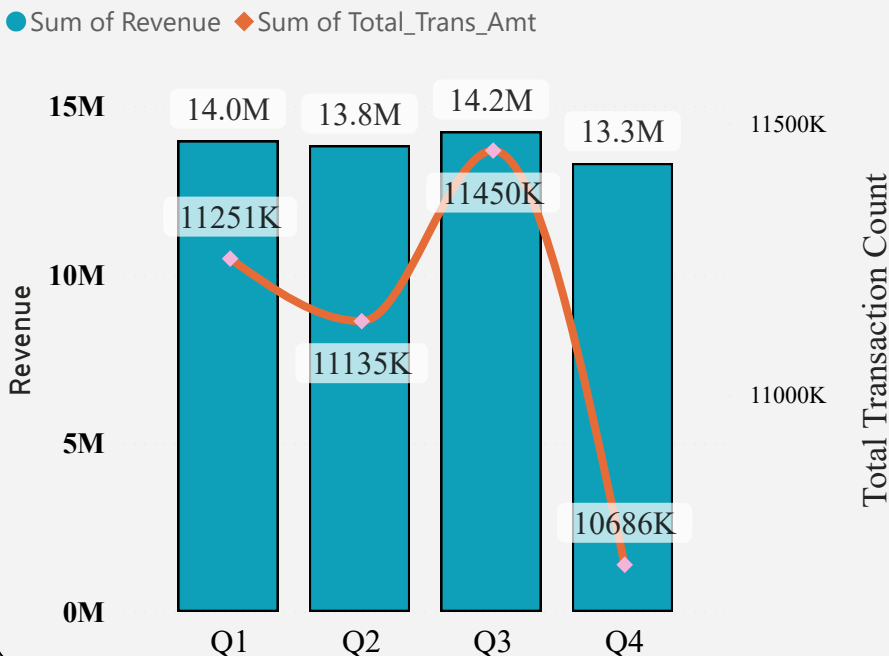
## Total Revenue

55M

## Transaction Count

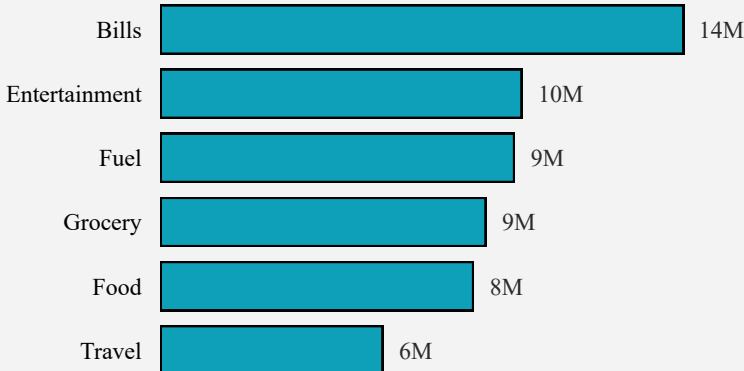
656K

## Revenue and Total\_Trans\_Amt by Qtr

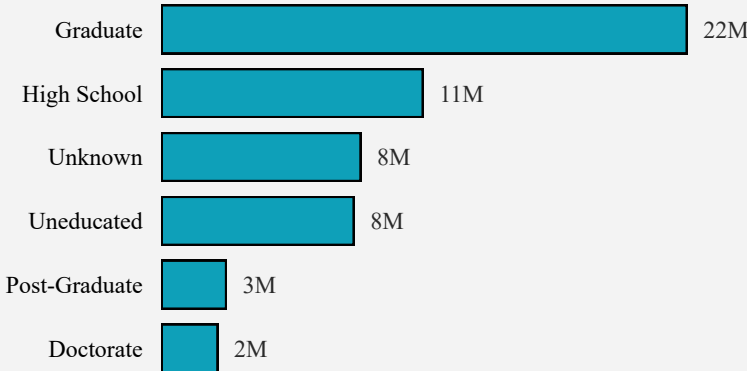


Card_Category	Sum of Revenue	Sum of Total_Trans_Amt	Sum of Interest_Earned
Blue	46139521	36957875	64,95,888
Silver	5586343	4586746	8,12,081
Gold	2454073	2024078	3,73,784
Platinum	1135608	953314	1,61,629
Total	55315545	44522013	78,43,382

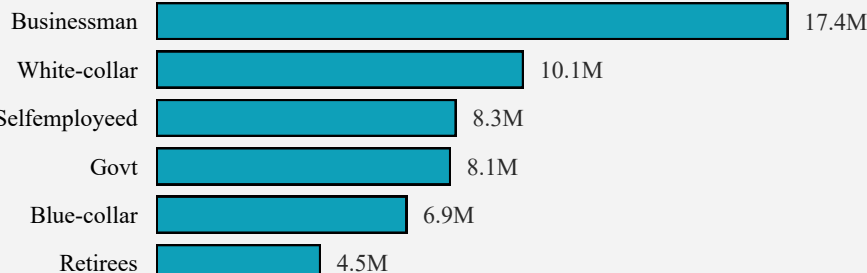
## Revenue by Expenditure type



## Revenue by Education Level



## Revenue by Customer Job





# Credit Card Customer Report

Q4

Q3

Q2

Q1

Week\_Start\_Date

All

Cust Satisfaction  
Score

32K

Total Income

576M

Total Revenue

55M

Total Interest

8M

Total Clients

10K

Swipe

Online

Chip

Silver

Blue

Gold

Platinum

unknown

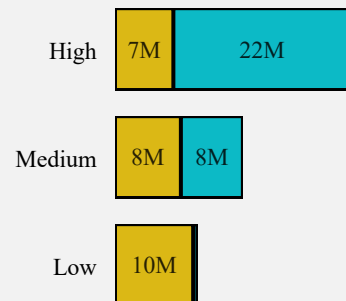
telephone

cellular

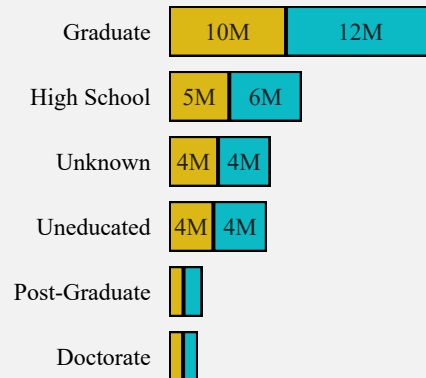
## Revenue by Top 5 States



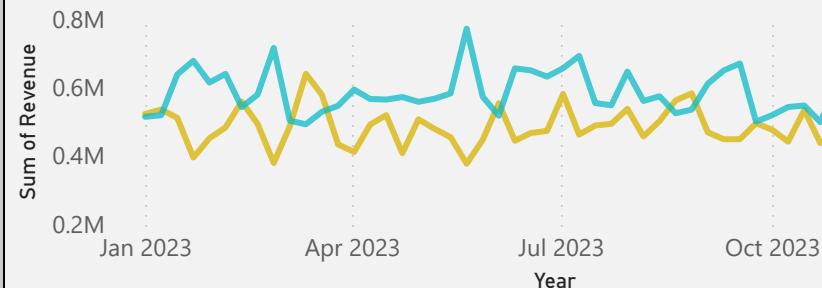
## Revenue by Income Group



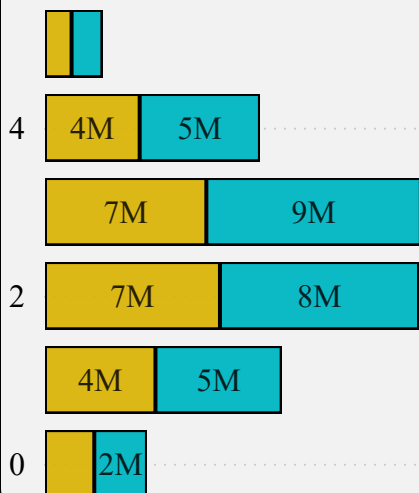
## Revenue by Education



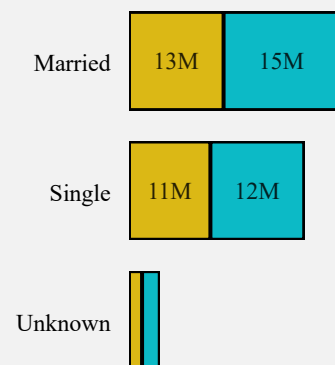
## Revenue by Week



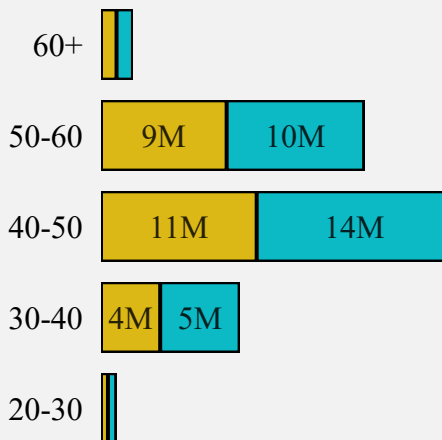
## Revenue by Dependent



## Revenue by Marital Status



## Revenue by Age Group



Customer_Job	Sum of Revenue	Sum of Interest_Earned	Sum of Income
Businessman	17387850	25,39,390	186959919
White-collar	10114685	14,41,074	103930055
Govt	8111727	11,60,016	88773989
Selfemployeed	8261781	11,19,742	75313288
Blue-collar	6904307	9,52,801	72262158
Retirees	4535195	6,30,359	48675030
Total	55315545	78,43,382	575914439