

Revenue
987M

Sales_QTY
2M

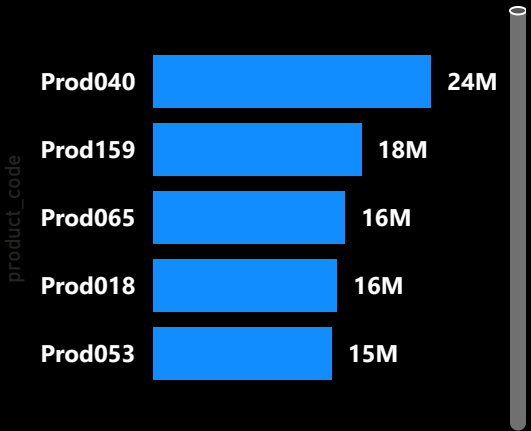
Revenue By Sales Report

YEAR

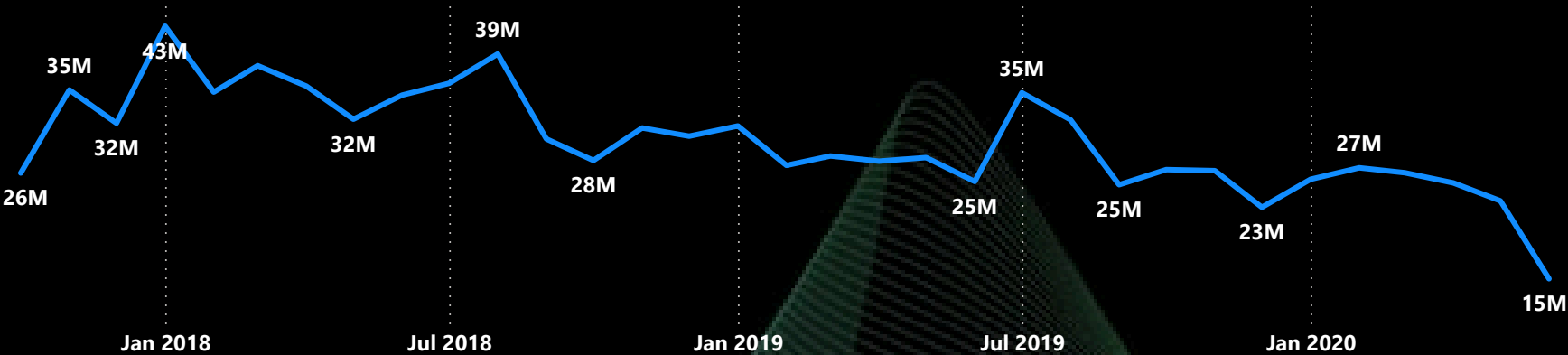
MONTH

2017	2018	2019	2020	Jun 17	Jul 17	Aug 17	Sep 17	Oct 17	Nov 17	Dec 17	Jan 18	Feb 18	Mar 18	Apr 18	May 18	Jun 18	Jul 18	Aug 18	Sep 18
------	------	------	------	--------	--------	--------	--------	--------	--------	--------	--------	--------	--------	--------	--------	--------	--------	--------	--------


Revenue by Product




Revenue by Year, Quarter, Month and Day



Revenue by City



Sales_Qty by City



Top 5 Customer_Name

