

Country	Area_km	Population	Pop_Density	Yearly_Change	One_Year_Predict
Macao	30	649335	21645	1.39	65830
Singapore	700	5850342	8358	0.79	589650
Hong Kong	1050	7496981	7140	0.82	755840
Bahrain	760	1701575	2239	3.68	176419
Maldives	300	540544	1802	1.81	550320
Palestine	6020	5101414	847	2.41	522430
Mayotte	375	272815	728	2.5	279630
Bangladesh	130170	164689383	1265	1.01	16635274
Burundi	25680	11890784	463	3.12	1226177
Rwanda	24670	12952218	525	2.58	1328630
Channel Islands	190	173863	915	0.93	175400
Malta	320	441543	1380	0.27	442730
Micronesia	700	548914	784	1	554400
Comoros	1861	869601	467	2.2	888730
Israel	21640	8655535	400	1.6	879402
Uganda	199810	45741007	229	3.32	4725960
Gambia	10120	2416668	239	2.94	248777
Haiti	27560	11402528	414	1.24	1154390
India	2973190	1380004385	464	0.99	139366642
Philippines	298170	109581078	368	1.35	11106042
Pakistan	770880	220892340	287	2	22531018
Aruba	180	106766	593	0.43	107220
Nigeria	910770	206139589	226	2.58	21145799
Taiwan	35410	23816775	673	0.18	2385964
Barbados	430	287375	668	0.12	287720
Malawi	94280	19129952	203	2.69	1964454
Mauritius	2030	1271768	626	0.17	1273930
Qatar	11610	2881053	248	1.73	293089
Sao Tome & Principe	960	219159	228	1.91	223340
Luxembourg	2590	625978	242	1.66	636300
Netherlands	33720	17134872	508	0.22	1717250
RÅ©union	2500	895312	358	0.72	901750
Kuwait	17820	4270571	240	1.51	433509
Vietnam	310070	97338579	314	0.91	9822430
Guam	540	168775	313	0.89	170220
Nepal	143350	29136808	203	1.85	2967583
South Korea	97230	51269185	527	0.09	5131532
Belgium	30280	11589623	383	0.44	1164060
Togo	54390	8278724	152	2.43	847989
CuraÃ§ao	444	164093	370	0.41	164700
Sri Lanka	62710	21413249	341	0.42	2150318
Guatemala	107160	17915568	167	1.9	1825590
Grenada	340	112523	331	0.46	113040

El Salvador	20720	6486205	313	0.51	651928
Dominican Republic	48320	10847910	225	1.01	1095747
Saint Lucia	610	183627	301	0.46	18447
Ghana	227540	31072940	137	2.15	3174100
United Kingdom	241930	67886011	281	0.53	6824580
Antigua and Barbuda	440	97929	223	0.84	9879
Ethiopia	1000000	114963588	115	2.57	11791819
Benin	112760	12123200	108	2.73	1245410
Jamaica	10830	2961167	273	0.44	297419
Switzerland	39516	8654622	219	0.74	871860
Kiribati	810	119449	147	1.57	12132
St. Vincent & Grenadines	390	110940	284	0.32	11129
Lebanon	10230	6825445	667	-0.44	67954
Trinidad and Tobago	5130	1399488	273	0.32	140390
Seychelles	460	98347	214	0.62	9899
Sierra Leone	72180	7976983	111	2.1	814450
Syria	183630	17500658	95	2.52	1794167
Martinique	1060	375265	354	-0.08	37490
Senegal	192530	16743927	87	2.75	1720438
Germany	348560	83783942	240	0.32	8405209
Tonga	720	105695	147	1.15	10699
Indonesia	1811570	273523615	151	1.07	2764503
Kenya	569140	53771296	94	2.28	5499728
North Korea	120410	25778816	214	0.44	2589224
Iraq	434320	40222493	93	2.32	4115569
Egypt	995450	102334404	103	1.94	10431969
Côte d'Ivoire	318000	26378274	83	2.57	2705619
Burkina Faso	273600	20903273	76	2.86	2150110
Cabo Verde	4030	555987	138	1.1	56210
Tanzania	885800	59734218	67	2.98	6151429
United Arab Emirates	83600	9890402	118	1.23	1001209
Timor-Leste	14870	1318445	89	1.96	134428
U.S. Virgin Islands	350	104425	298	-0.15	10420
Japan	364555	126476461	347	-0.3	12609703
Guadeloupe	1690	400124	237	0.02	40020
Guinea-Bissau	28120	1968001	70	2.45	20162
Azerbaijan	82658	10139177	123	0.91	1023144
Honduras	111890	9904607	89	1.63	1006609
Jordan	88780	10203134	115	1	1030510
Turkey	769630	84339067	110	1.09	8525830
Cambodia	176520	16718965	95	1.41	1695470
Malaysia	328550	32365999	99	1.3	3278679
Cyprus	9240	1207359	131	0.73	121617
Tajikistan	139960	9537645	68	2.32	97589

Equatorial Guinea		28050	1402985	50	3.47	145160
STATISTICS	Area_km	Population	Pop_Density	Yearly_Change	One_Year_Prediction	
AVERAGE	348042.1	44351557.36	477.6242	1.32214765	44854994.34	
MEDIAN	82409	9890402	119	1.13	10012054	
MAX	9388211	6	21645	3.84	1444937139	
MIN	30	97929	17	-0.44	98752	
RANGE	9388181	7	21628	4.28	1444838387	
QURATILLE	10175	1358966.5	71	0.44	1374126.5	

Country	Area_km	Population	Pop_Density	Yearly_Change	One_Year_Prediction
Macao	30	649335	21645	1.39	658361
Singapore	700	5850342	8358	0.79	5896560
Hong Kong	1050	7496981	7140	0.82	7558456
Bahrain	760	1701575	2239	3.68	1764193
Maldives	300	540544	1802	1.81	550328
Palestine	6020	5101414	847	2.41	5224358
Mayotte	375	272815	728	2.5	279635
Bangladesh	130170	164689383	1265	1.01	166352746
Burundi	25680	11890784	463	3.12	12261776
Rwanda	24670	12952218	525	2.58	13286385
Channel Islands	190	173863	915	0.93	175480
Malta	320	441543	1380	0.27	442735
Micronesia	700	548914	784	1	554403
Comoros	1861	869601	467	2.2	888732
Israel	21640	8655535	400	1.6	8794024
Uganda	199810	45741007	229	3.32	47259608
Gambia	10120	2416668	239	2.94	2487718
Haiti	27560	11402528	414	1.24	11543919
India	3E+06	1.38E+09	464	0.99	1393666428
Philippines	298170	109581078	368	1.35	111060423
Pakistan	770880	220892340	287	2	225310187
Aruba	180	106766	593	0.43	107225
Nigeria	910770	206139589	226	2.58	211457990
Taiwan	35410	23816775	673	0.18	23859645
Barbados	430	287375	668	0.12	287720
Malawi	94280	19129952	203	2.69	19644548
Mauritius	2030	1271768	626	0.17	1273930
Qatar	11610	2881053	248	1.73	2930895
Sao Tome & Principe	960	219159	228	1.91	223345

Luxembourg	2590	625978	242	1.66	636369
Netherlands	33720	17134872	508	0.22	17172569
RÃ©union	2500	895312	358	0.72	901758
Kuwait	17820	4270571	240	1.51	4335057
Vietnam	310070	97338579	314	0.91	98224360
Guam	540	168775	313	0.89	170277
Nepal	143350	29136808	203	1.85	29675839
South Korea	97230	51269185	527	0.09	51315327
Belgium	30280	11589623	383	0.44	11640617
Togo	54390	8278724	152	2.43	8479897
CuraÃ§ao	444	164093	370	0.41	164766
Sri Lanka	62710	21413249	341	0.42	21503185
Guatemala	107160	17915568	167	1.9	18255964
Grenada	340	112523	331	0.46	113041
El Salvador	20720	6486205	313	0.51	6519285
Dominican Republic	48320	10847910	225	1.01	10957474
Saint Lucia	610	183627	301	0.46	184472
Ghana	227540	31072940	137	2.15	31741008
United Kingdom	241930	67886011	281	0.53	68245807
Antigua and Barbuda	440	97929	223	0.84	98752
Ethiopia	1E+06	114963588	115	2.57	117918152
Benin	112760	12123200	108	2.73	12454163
Jamaica	10830	2961167	273	0.44	2974196
Switzerland	39516	8654622	219	0.74	8718666
Kiribati	810	119449	147	1.57	121324
St. Vincent & Grenadines	390	110940	284	0.32	111295
Lebanon	10230	6825445	667	-0.44	6795413
Trinidad and Tobago	5130	1399488	273	0.32	1403966
Seychelles	460	98347	214	0.62	98957
Sierra Leone	72180	7976983	111	2.1	8144500
Syria	183630	17500658	95	2.52	17941675
Martinique	1060	375265	354	-0.08	374965
Senegal	192530	16743927	87	2.75	17204385
Germany	348560	83783942	240	0.32	84052051
Tonga	720	105695	147	1.15	106910

RowLabels	Sumof Area_km	Sumof Population	Sumof Pop_Density	Sumof Yearly_Change	Sumof One_Year_Prediction	Sumof Density_r
Afghanistan	652860	38928346	60	2.33	39835376	
Albania	27400	2877797	105	-0.11	2874631	
Algeria	2381740	43851044	18	1.85	44662288	
Angola	1246700	32866272	26	3.27	33940999	
Antigua and Barbuda	440	97929	223	0.84	98752	
Argentina	2736690	45195774	17	0.93	45616095	
Armenia	28470	2963243	104	0.19	2968873	
Aruba	180	106766	593	0.43	107225	
Australia	7682300	25499884	3	1.18	25800783	
Austria	82409	9006398	109	0.57	9057734	
Azerbaijan	82658	10139177	123	0.91	10231444	
Bahamas	10010	393244	39	0.97	397058	
Bahrain	760	1701575	2239	3.68	1764193	
Bangladesh	130170	164689383	1265	1.01	166352746	
Barbados	430	287375	668	0.12	287720	
Belarus	202910	9449323	47	-0.03	9446488	
Belgium	30280	11589623	383	0.44	11640617	
Belize	22810	397628	17	1.86	405024	
Benin	112760	12123200	108	2.73	12454163	
Bhutan	38117	771608	20	1.12	780250	
Bolivia	1083300	11673021	11	1.39	11835276	
Bosnia and Herzegovina	51000	3280819	64	-0.61	3260806	
Botswana	566730	2351627	4	2.08	2400541	
Brazil	8358140	212559417	25	0.72	214089845	
Brunei	5270	437479	83	0.97	441723	
Bulgaria	108560	6948445	64	-0.74	6897027	
Burkina Faso	273600	20903273	76	2.86	21501107	
Burundi	25680	11890784	463	3.12	12261776	
CÃ´te d'Ivoire	318000	26378274	83	2.57	27056196	
Cabo Verde	4030	555987	138	1.1	562103	

Cambodia	176520	16718965	95	1.41	16954702
Cameroon	472710	26545863	56	2.59	27233401
Canada	9093510	37742154	4	0.89	38078059
Central African Republic	622980	4829767	8	1.78	4915737
Chad	1259200	16425864	13	3	16918640
Channel Islands	190	173863	915	0.93	175480
Chile	743532	19116201	26	0.87	19282512
China	9388211	1.439E+09	153	0.39	1444937139
Colombia	1109500	50882891	46	1.08	51432426
Comoros	1861	869601	467	2.2	888732
Congo	341500	5518087	16	2.56	5659350
Costa Rica	51060	5094118	100	0.92	5140984
Croatia	55960	4105267	73	-0.61	4080225
Cuba	106440	11326616	106	-0.06	11319820
Curaçao	444	164093	370	0.41	164766
Cyprus	9240	1207359	131	0.73	1216173
Czech Republic (Czechia)	77240	10708981	139	0.18	10728257
Denmark	42430	5792202	137	0.35	5812475
Djibouti	23180	988000	43	1.48	1002622
Dominican Republic	48320	10847910	225	1.01	10957474
DR Congo	2267050	89561403	40	3.19	92418412
Ecuador	248360	17643054	71	1.55	17916521
Egypt	995450	102334404	103	1.94	104319691
El Salvador	20720	6486205	313	0.51	6519285
Equatorial Guinea	28050	1402985	50	3.47	1451669
Eritrea	101000	3546421	35	1.41	3596426
Estonia	42390	1326535	31	0.07	1327464
Eswatini	17200	1160164	67	1.05	1172346
Ethiopia	1000000	114963588	115	2.57	117918152
Fiji	18270	896445	49	0.73	902989
Finland	303890	5540720	18	0.15	5549031
France	547557	65273511	119	0.22	65417113
French Guiana	82200	298682	4	2.7	306746
French Polynesia	3660	280908	77	0.58	282537
Gabon	257670	2225734	9	2.45	2280264
Gambia	10120	2416668	239	2.94	2487718
Georgia	69490	3989167	57	-0.19	3981588
Germany	348560	83783942	240	0.32	84052051
Ghana	227540	31072940	137	2.15	31741008
Greece	128900	10423054	81	-0.48	10373023
Grenada	340	112523	331	0.46	113041
Guadeloupe	1690	400124	237	0.02	400204
Guam	540	168775	313	0.89	170277
Guatemala	107160	17915568	167	1.9	18255964

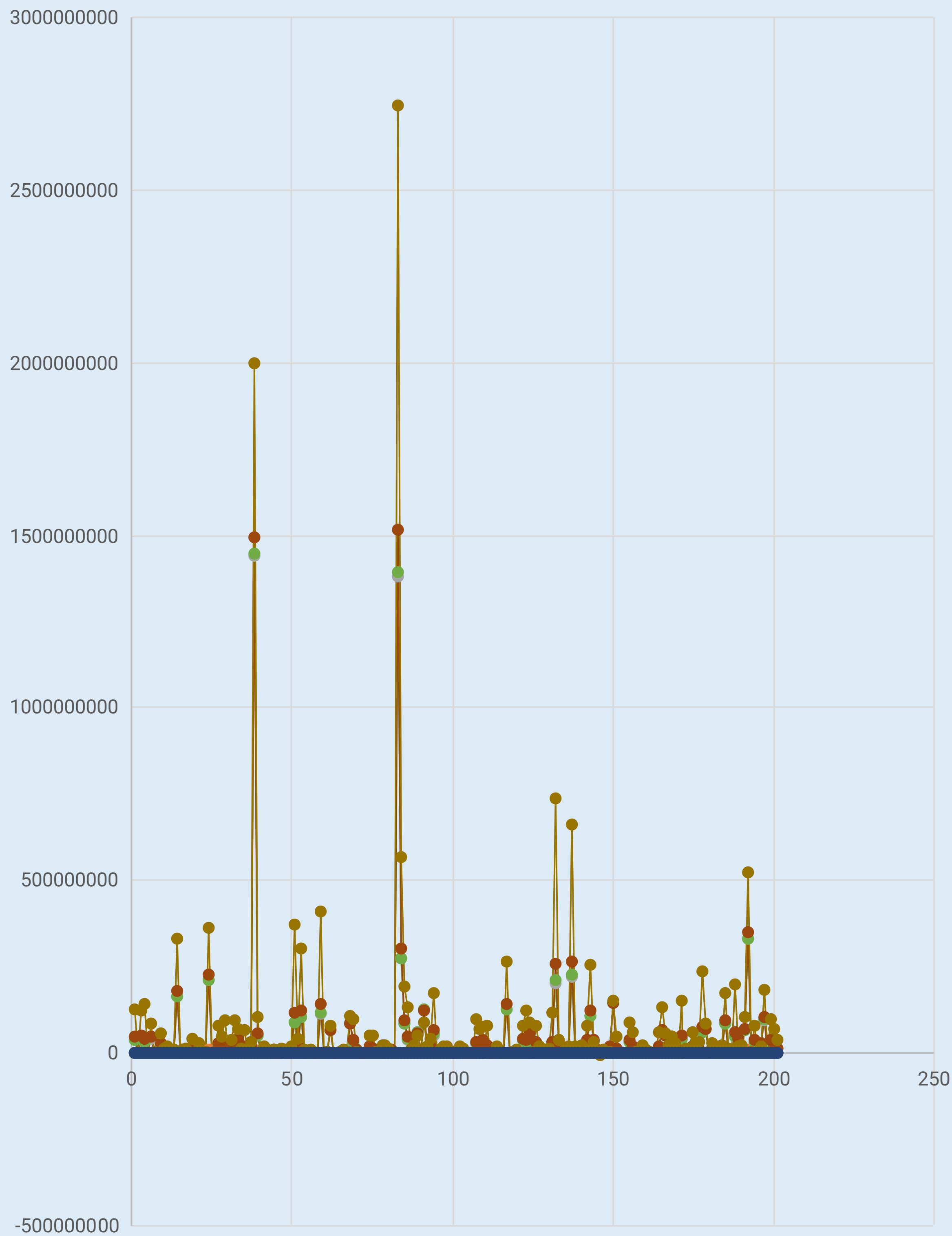
Guinea	245720	13132795	53	2.83	13504453
Guinea-Bissau	28120	1968001	70	2.45	2016217
Guyana	196850	786552	4	0.48	790327
Haiti	27560	11402528	414	1.24	11543919
Honduras	111890	9904607	89	1.63	10066052
Hong Kong	1050	7496981	7140	0.82	7558456
Hungary	90530	9660351	107	-0.25	9636200
Iceland	100250	341243	3	0.65	343461
India	2973190	1.38E+09	464	0.99	1393666428
Indonesia	1811570	273523615	151	1.07	276450318
Iran	1628550	83992949	52	1.3	85084857
Iraq	434320	40222493	93	2.32	41155655
Ireland	68890	4937786	72	1.13	4993583
Israel	21640	8655535	400	1.6	8794024
Italy	294140	60461826	206	-0.15	60371133
Jamaica	10830	2961167	273	0.44	2974196
Japan	364555	126476461	347	-0.3	126097032
Jordan	88780	10203134	115	1	10305165
Kazakhstan	2699700	18776707	7	1.21	19003905
Kenya	569140	53771296	94	2.28	54997282
Grand Total	1.3E+08	7.794E+09	72704	241.26	7876872016

Country	Area_km	Population	Pop_Density	Yearly_Change	One_Year_Prediction	Deviation
Afghanistan	652860	38928346	60	2.33	39835376	
Albania	27400	2877797	105	-0.11	2874631	
Algeria	2381740	43851044	18	1.85	44662288	
Angola	1246700	32866272	26	3.27	33940999	
Antigua and Barbuda	440	97929	223	0.84	98752	
Argentina	2736690	45195774	17	0.93	45616095	
Armenia	28470	2963243	104	0.19	2968873	
Aruba	180	106766	593	0.43	107225	
Australia	7682300	25499884	3	1.18	25800783	
Austria	82409	9006398	109	0.57	9057734	
Azerbaijan	82658	10139177	123	0.91	10231444	
Bahamas	10010	393244	39	0.97	397058	
Bahrain	760	1701575	2239	3.68	1764193	
Bangladesh	130170	164689383	1265	1.01	166352746	
Barbados	430	287375	668	0.12	287720	

Belarus	202910	9449323	47	-0.03	9446488
Belgium	30280	11589623	383	0.44	11640617
Belize	22810	397628	17	1.86	405024
Benin	112760	12123200	108	2.73	12454163
Bhutan	38117	771608	20	1.12	780250
Bolivia	1083300	11673021	11	1.39	11835276
Bosnia and Herzegovina	51000	3280819	64	-0.61	3260806
Botswana	566730	2351627	4	2.08	2400541
Brazil	8358140	212559417	25	0.72	214089845
Brunei	5270	437479	83	0.97	441723
Bulgaria	108560	6948445	64	-0.74	6897027
Burkina Faso	273600	20903273	76	2.86	21501107
Burundi	25680	11890784	463	3.12	12261776
CÃ¢te d'Ivoire	318000	26378274	83	2.57	27056196
Cabo Verde	4030	555987	138	1.1	562103
Cambodia	176520	16718965	95	1.41	16954702
Cameroon	472710	26545863	56	2.59	27233401
Canada	9093510	37742154	4	0.89	38078059
Central African Republic	622980	4829767	8	1.78	4915737
Chad	1259200	16425864	13	3	16918640
Channel Islands	190	173863	915	0.93	175480
Chile	743532	19116201	26	0.87	19282512
China	9388211	1439323776	153	0.39	1444937139
Colombia	1109500	50882891	46	1.08	51432426
Comoros	1861	869601	467	2.2	888732
Congo	341500	5518087	16	2.56	5659350
Costa Rica	51060	5094118	100	0.92	5140984
Croatia	55960	4105267	73	-0.61	4080225
Cuba	106440	11326616	106	-0.06	11319820
CuraÃ§ao	444	164093	370	0.41	164766
Cyprus	9240	1207359	131	0.73	1216173
Czech Republic (Czechia)	77240	10708981	139	0.18	10728257
Denmark	42430	5792202	137	0.35	5812475
Djibouti	23180	988000	43	1.48	1002622
Dominican Republic	48320	10847910	225	1.01	10957474
DR Congo	2267050	89561403	40	3.19	92418412
Ecuador	248360	17643054	71	1.55	17916521
Egypt	995450	102334404	103	1.94	104319691
El Salvador	20720	6486205	313	0.51	6519285
Equatorial Guinea	28050	1402985	50	3.47	1451669
Eritrea	101000	3546421	35	1.41	3596426
Estonia	42390	1326535	31	0.07	1327464

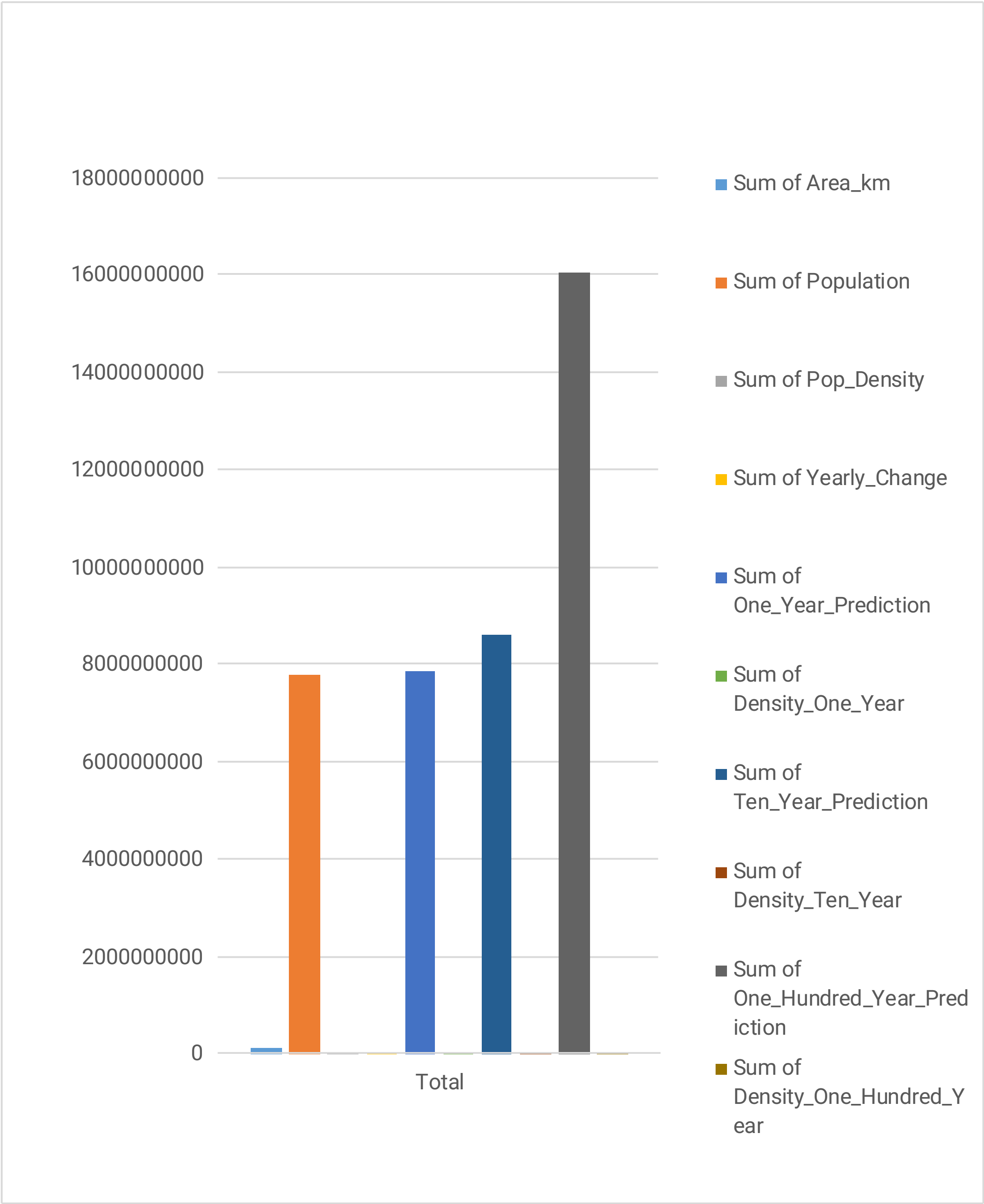
Eswatini	17200	1160164	67	1.05	1172346
Ethiopia	1000000	114963588	115	2.57	117918152
Fiji	18270	896445	49	0.73	902989
Finland	303890	5540720	18	0.15	5549031
France	547557	65273511	119	0.22	65417113
French Guiana	82200	298682	4	2.7	306746
French Polynesia	3660	280908	77	0.58	282537
Gabon	257670	2225734	9	2.45	2280264
Gambia	10120	2416668	239	2.94	2487718
Georgia	69490	3989167	57	-0.19	3981588
Germany	348560	83783942	240	0.32	84052051
Ghana	227540	31072940	137	2.15	31741008
Greece	128900	10423054	81	-0.48	10373023
Grenada	340	112523	331	0.46	113041
Guadeloupe	1690	400124	237	0.02	400204
Guam	540	168775	313	0.89	170277
Guatemala	107160	17915568	167	1.9	18255964
Guinea	245720	13132795	53	2.83	13504453
Guinea-Bissau	28120	1968001	70	2.45	2016217
Guyana	196850	786552	4	0.48	790327
Haiti	27560	11402528	414	1.24	11543919
Honduras	111890	9904607	89	1.63	10066052
Hong Kong	1050	7496981	7140	0.82	7558456
Hungary	90530	9660351	107	-0.25	9636200
Iceland	100250	341243	3	0.65	343461
India	2973190	1380004385	464	0.99	1393666428
Indonesia	1811570	273523615	151	1.07	276450318
Iran	1628550	83992949	52	1.3	85084857
Iraq	434320	40222493	93	2.32	41155655

COUNTRY POPULATION

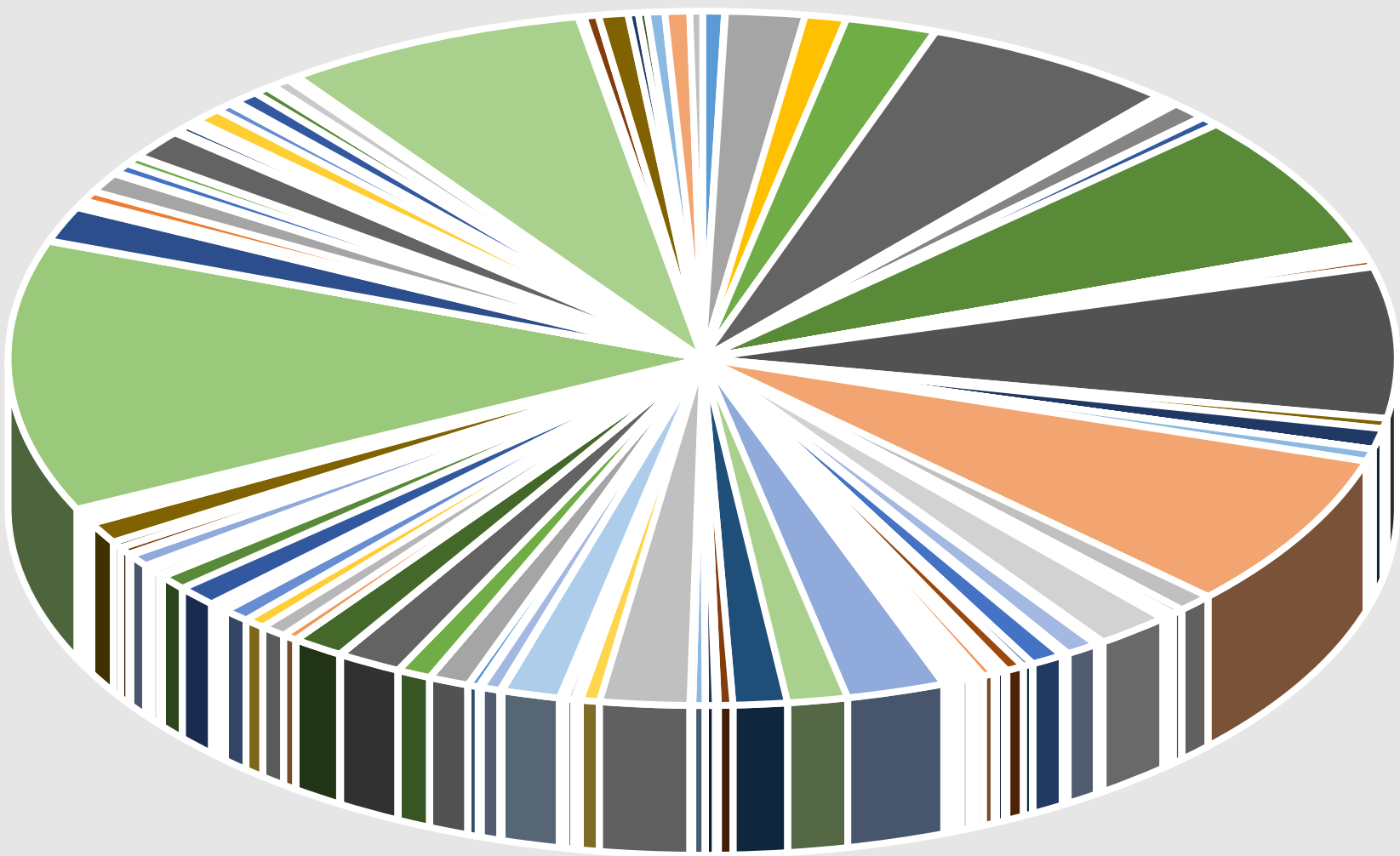


- Country
- Area_km
- Population
- Pop_Density
- Yearly_Change
- One_Year_Prediction
- Density_One_Year
- Ten_Year_Prediction
- Density_Ten_Year
- One_Hundred_Year_Prediction
- Density_One_Hundred_Year

Sum of Pop_Density	Sum of Yearly_Change	Sum of One_Year_Prediction	Sum of Density_One_Year	Sum of Ten_Year_Prediction	Sum of Density_Ten_Year
72704	241.26	7876872016	73545	8621825994	81140



COUNTRY GROWTH



- | | | |
|--|-----------------------------------|-------------------------------|
| <u><i>Afghanistan</i></u> | <u><i>Albania</i></u> | <u><i>Algeria</i></u> |
| <u><i>Angola</i></u> | <u><i>Antigua and Barbuda</i></u> | <u><i>Argentina</i></u> |
| <u><i>Armenia</i></u> | <u><i>Aruba</i></u> | <u><i>Australia</i></u> |
| <u><i>Austria</i></u> | <u><i>Azerbaijan</i></u> | <u><i>Bahamas</i></u> |
| <u><i>Bahrain</i></u> | <u><i>Bangladesh</i></u> | <u><i>Barbados</i></u> |
| <u><i>Belarus</i></u> | <u><i>Belgium</i></u> | <u><i>Belize</i></u> |
| <u><i>Benin</i></u> | <u><i>Bhutan</i></u> | <u><i>Bolivia</i></u> |
| <u><i>Bosnia and Herzegovina</i></u> | <u><i>Botswana</i></u> | <u><i>Brazil</i></u> |
| <u><i>Brunei</i></u> | <u><i>Bulgaria</i></u> | <u><i>Burkina Faso</i></u> |
| <u><i>Burundi</i></u> | <u><i>CÃte d'Ivoire</i></u> | <u><i>Cabo Verde</i></u> |
| <u><i>Cambodia</i></u> | <u><i>Cameroon</i></u> | <u><i>Canada</i></u> |
| <u><i>Central African Republic</i></u> | <u><i>Chad</i></u> | <u><i>Channel Islands</i></u> |

