



Page 2

Page 3

Hospital Management System Dashboard

admission_type

All

medical_condition

All

Average Patient Age

51.56



Total Patients Handled

50K

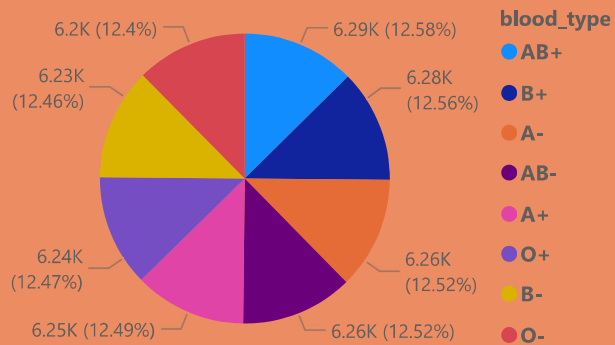


Distinct blood Groups

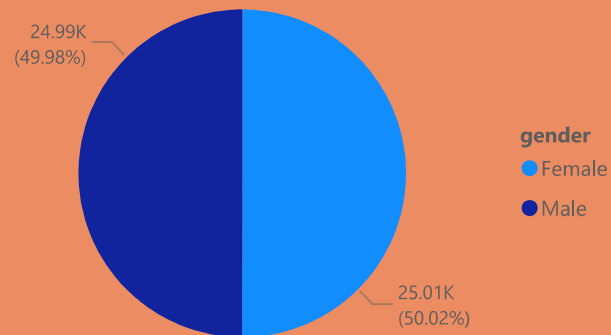
8



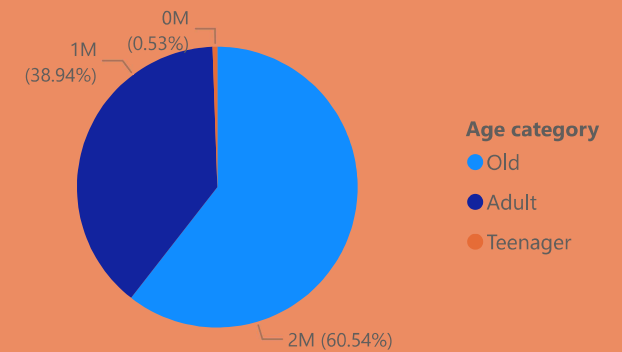
Blood Type Distribution



Gender Distribution



Age Distribution



Medical Condition Dashboard

Page 1Page 3



Age category

Adult

Old

Teenager

gender

Female

Male

Observed Medical Conditions

6



Total Test Results

22.164K

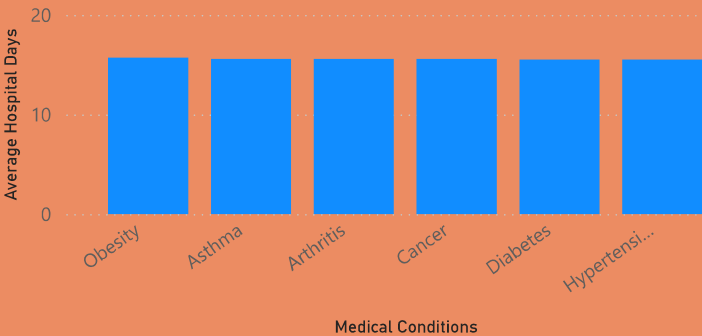


Total Medications Offered

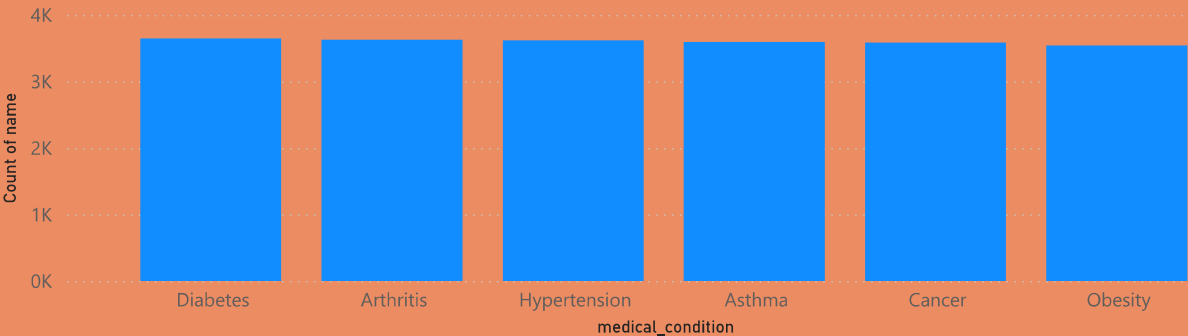
5



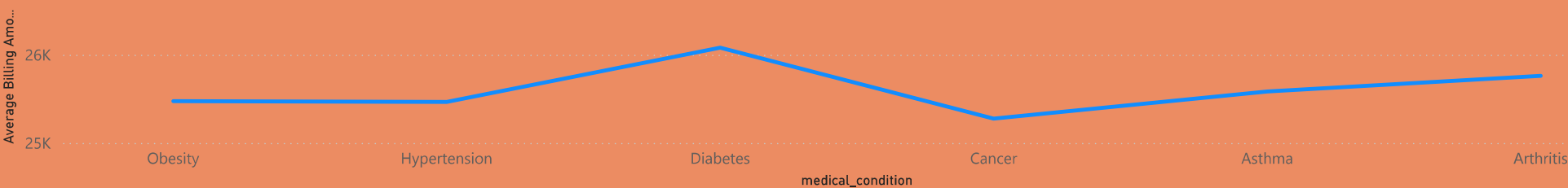
Average Hospital Days by Medical Conditions



Patients Handled Per Medical Condition



Average Billing Per Medical Condition



Admission & Discharge Trends Dashboard



Age category

Adult

Old

Teenager

gender

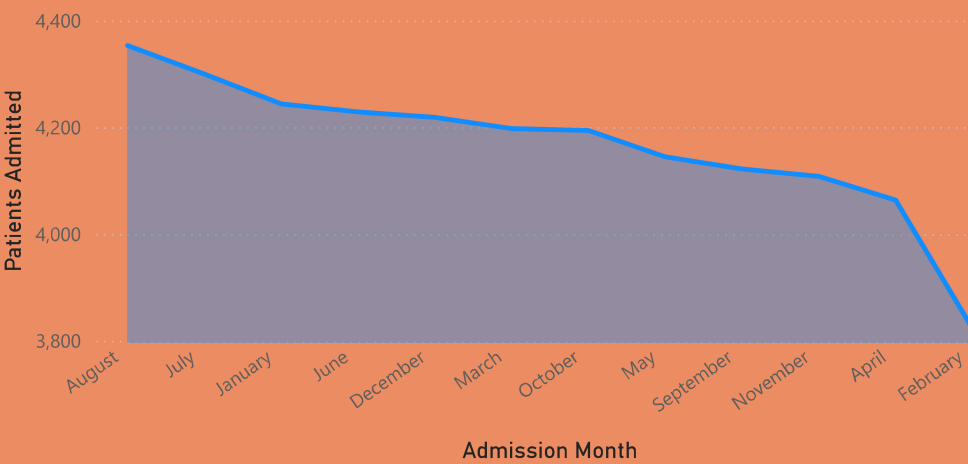
Female

Male

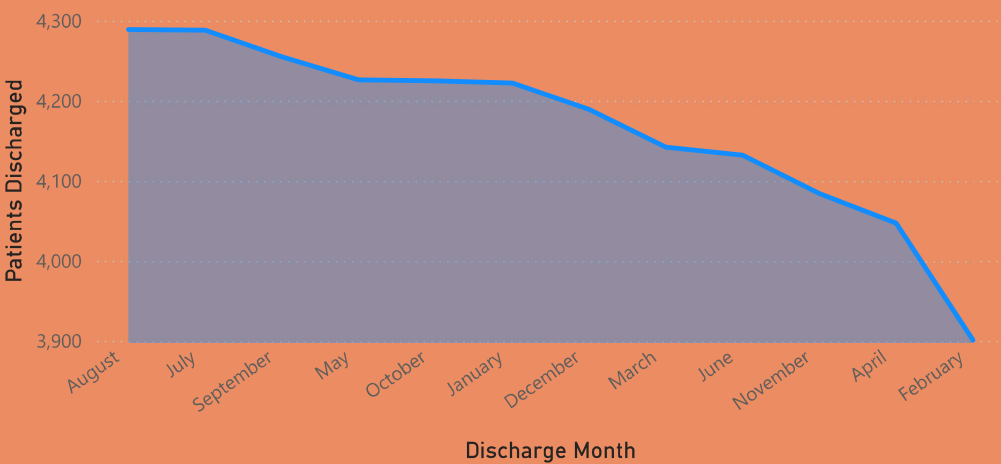
Patients Admitted Per Month

Page 1

Page 2



Patients Discharged Per Month



Hospital Days	Medical Condition	Average Billing Amount
1	Arthritis	25,992.42
1	Asthma	24,641.29
1	Cancer	24,008.69
1	Diabetes	24,502.58
1	Hypertension	26,301.59
1	Obesity	26,173.11
2	Arthritis	26,432.80
2	Asthma	26,495.23
2	Cancer	24,089.85
2	Diabetes	25,424.81
2	Hypertension	24,726.83
2	Obesity	24,861.37
Total		25,555.69

Average of Hospital_days by admission_type

