

Hospital Performance Overview

Avg Length of Stay (Days)

4.62

Average of Length_of_Stay

Avg Cost per Patient

43.86K

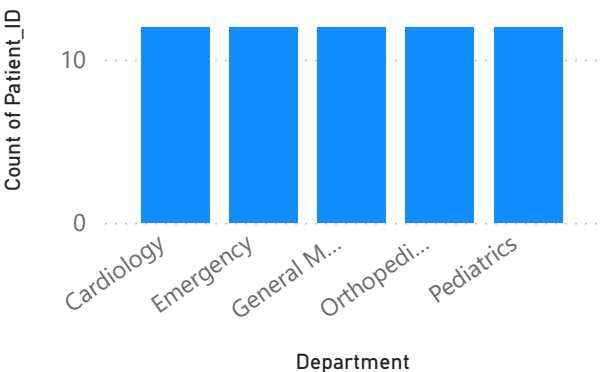
Average of Cost

Total Admissions

60

Count of Patient_ID

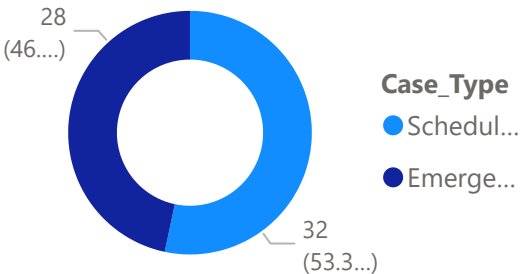
Admissions by Department



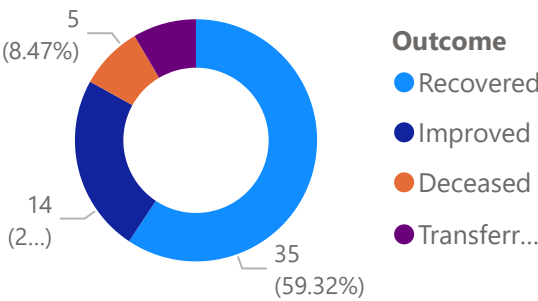
Department

- Department
- ☐ Cardiology
 - ☐ Emergency
 - ☐ General Medicine
 - ☐ Orthopedics
 - ☐ Pediatrics

Emergency vs Scheduled Admissions



Patient Outcomes (%)



Admission Date

