

# Credit Cart Financial Dashboard

Q4

Q3

Q2

Q1

Week\_Start\_Date

All

Revenue

55M

Total Interest

7.84M

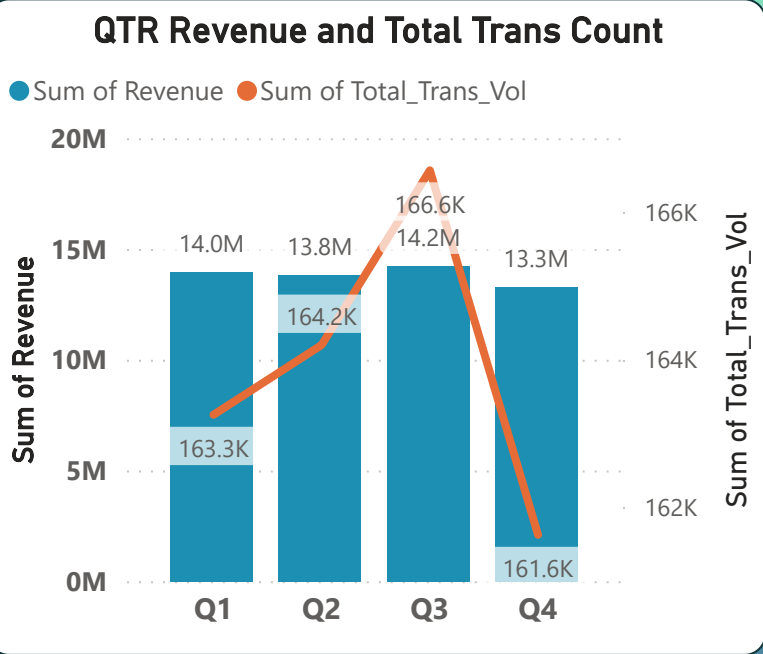
Amount

45M

Count

656K

Card_Category	Sum of Revenue	Sum of Total_Trans_Amt	Sum of Interest_Earned
Blue	46139398	36957875	6,495,887.74
Gold	2454072	2024078	373,784.16
Platinum	1135608	953314	161,629.05
Silver	5586332	4586746	812,081.28
Total	55315410	44522013	7,843,382.23



F

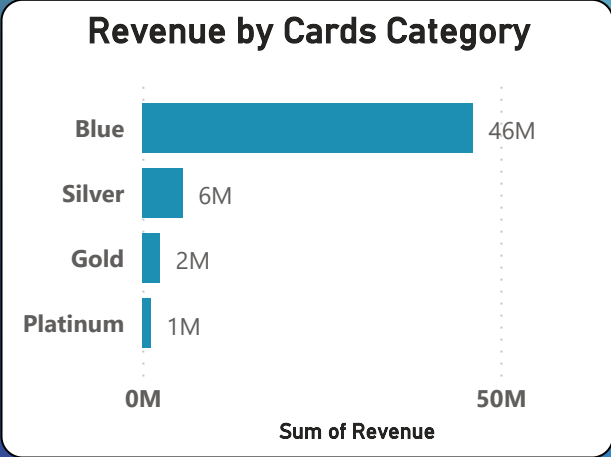
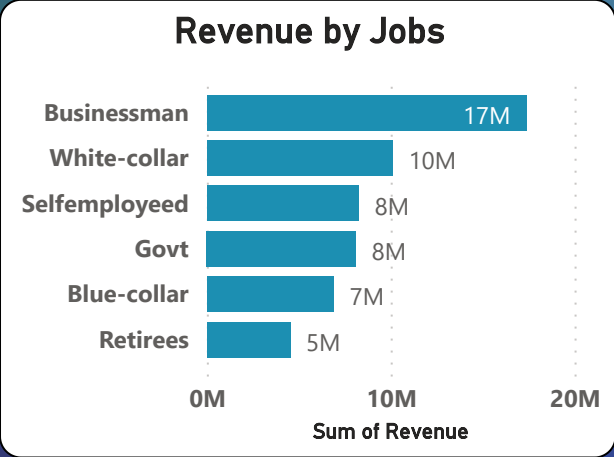
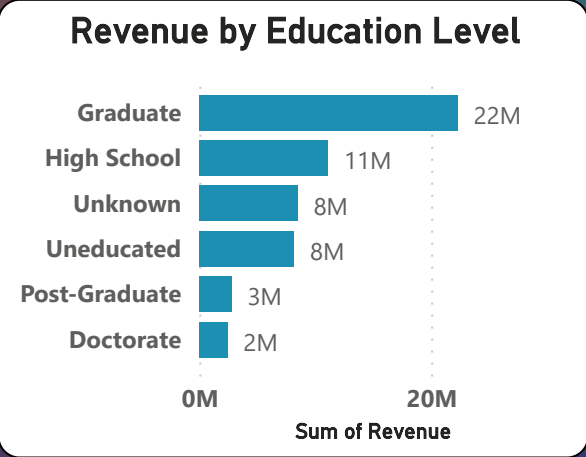
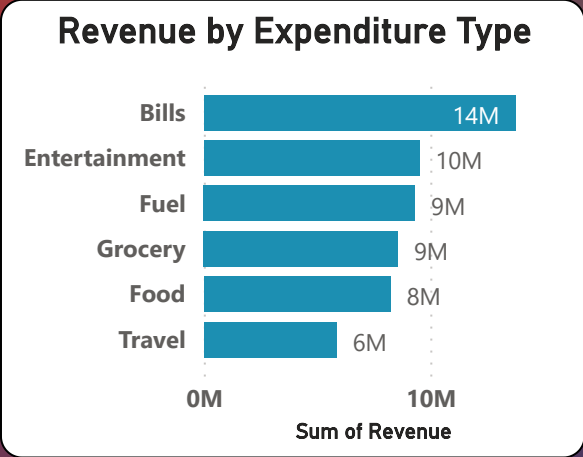
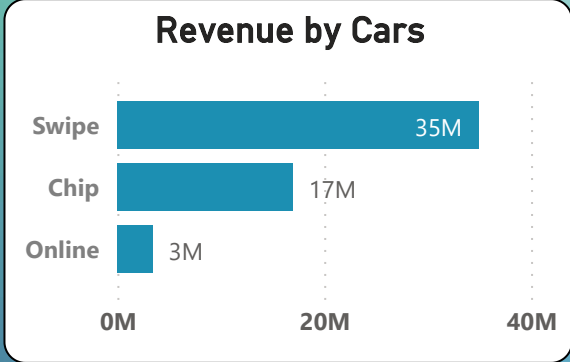
M

Silver

Blue

Gold

Platinum



# Credit Cart Customer Dashboard

Q4

Q3

Q2

Q1

Week\_Start\_Date

All

Revenue

55M

Total Interest

7.84M

Income

576M

CSS

3.19

M

30M

F

25M

Silver

Blue

Gold

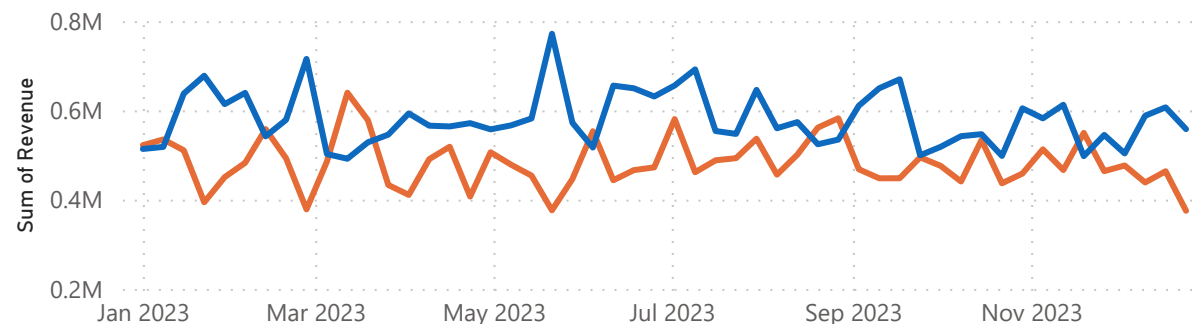
Platinum

Swipe

Online

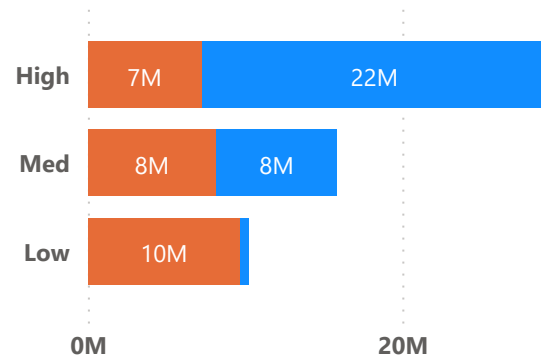
Chip

Revenue by Week

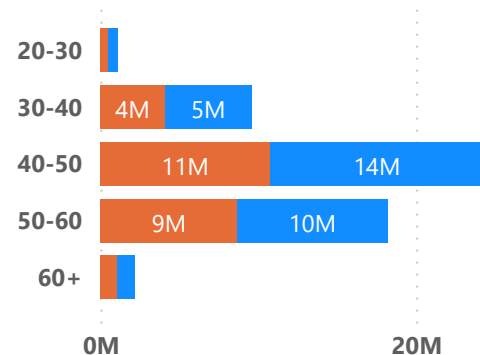


Customer_Job	Sum of Revenue	Sum of Income	Sum of Interest_Earned
Blue-collar	6904279	72262158	952,800.57
Businessman	17387832	186959919	2,539,390.31
Govt	8111701	88773989	1,160,016.37
Retirees	4535184	48675030	630,359.24
Selfemployed	8261758	75313288	1,119,741.81
Total	55315410	575914439	7,843,382.23

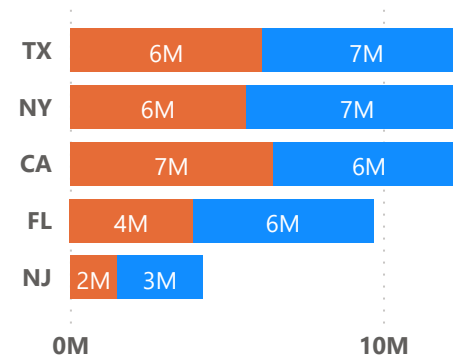
Revenue by Income Groups



Revenue by Age Groups



Revenue by States



Revenue by House Owner

