

Credit Card Transaction Report

Revenue
55M

Amount
45M

Count
656K

Total Intrest
8M

Silver

Blue

Gold

Platinum

F

M

Low

Mid

High

Q4

Q3

Q2

Q1

Week_Start_Date

All

| Card_Category | Sum of Revenue | Sum of Total_Trans_Amt | Sum of Interest_Earned |
|---------------|----------------|------------------------|------------------------|
|---------------|----------------|------------------------|------------------------|

| | | | |
|------|----------|----------|--------------|
| Blue | 46139398 | 36957875 | 64,95,887.74 |
|------|----------|----------|--------------|

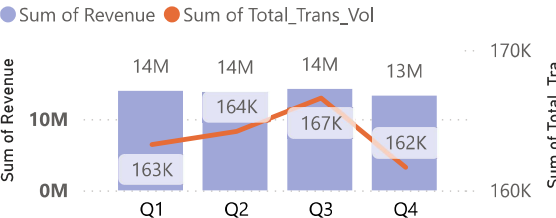
| | | | |
|------|---------|---------|-------------|
| Gold | 2454072 | 2024078 | 3,73,784.16 |
|------|---------|---------|-------------|

| | | | |
|----------|---------|--------|-------------|
| Platinum | 1135608 | 953314 | 1,61,629.05 |
|----------|---------|--------|-------------|

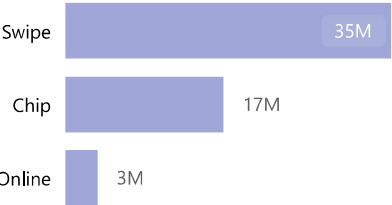
| | | | |
|--------|---------|---------|-------------|
| Silver | 5586332 | 4586746 | 8,12,081.28 |
|--------|---------|---------|-------------|

| | | | |
|--------------|-----------------|-----------------|---------------------|
| Total | 55315410 | 44522013 | 78,43,382.23 |
|--------------|-----------------|-----------------|---------------------|

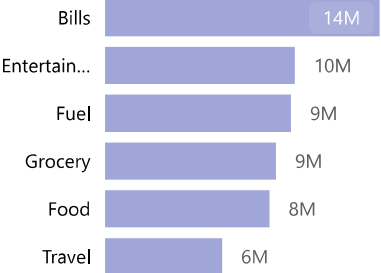
QTR Revenue and Total Transaction Count



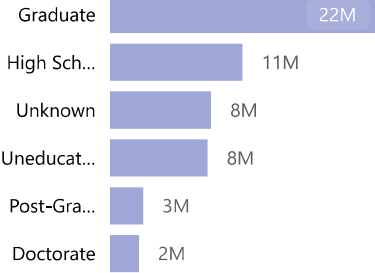
Revenue by Chip



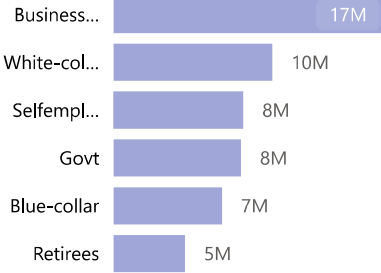
Revenue by Expenditure Type



Revenue by Education Level



Revenue by Customer Job



Revenue by Card Category

