

# Blinkit

India's Lat Minute

## Filter Panel

Outlet Location Type

All

Outlet Size

All

Item Type

All

\$1.20M

TOTAL SALES



\$141

AVG SALES



8523

NO. OF ITEMS



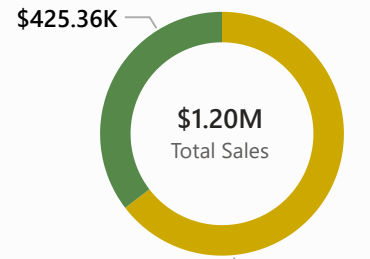
3.9

AVG RATING



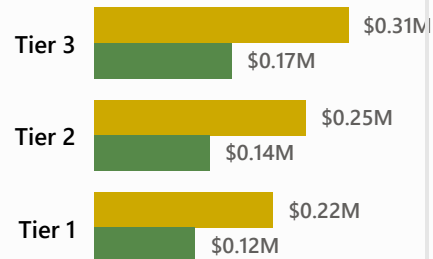
### FAT CONTENT

Low Fat Regular

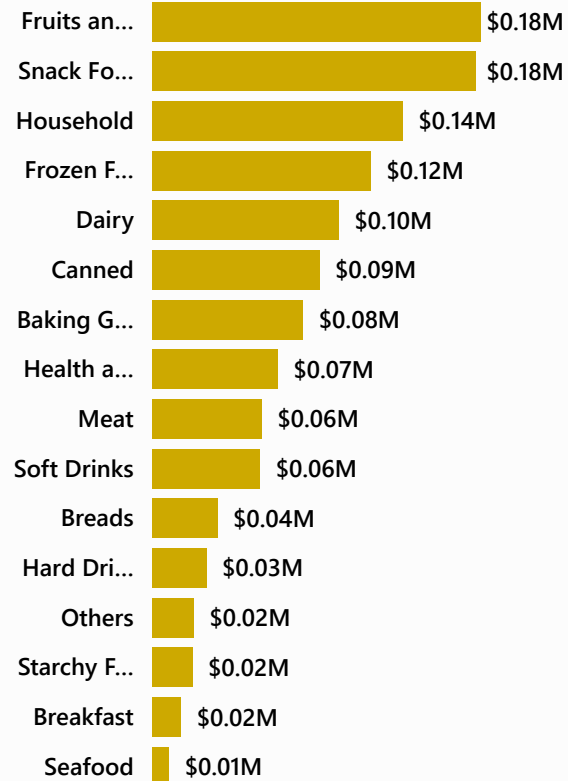


Fat By Outlet

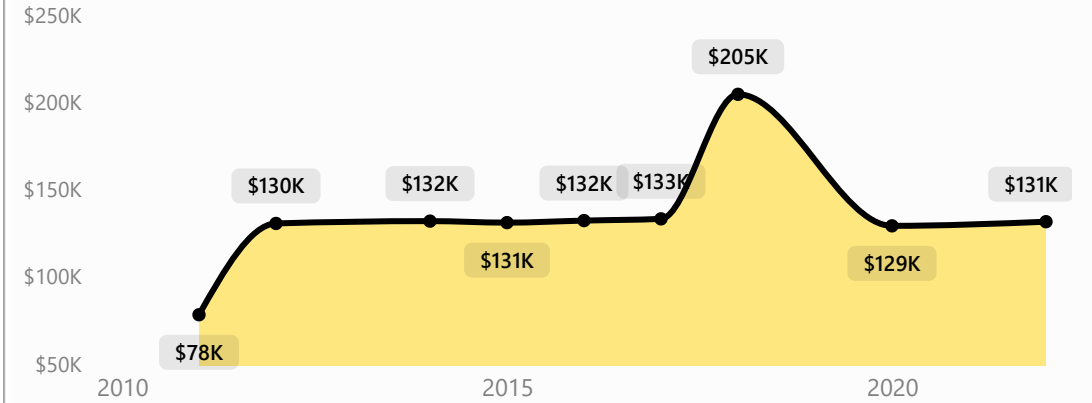
Low Fat Regular



### ITEM TYPE

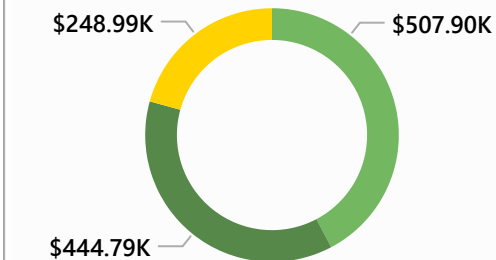


### OUTLET ESTABLISHMENT

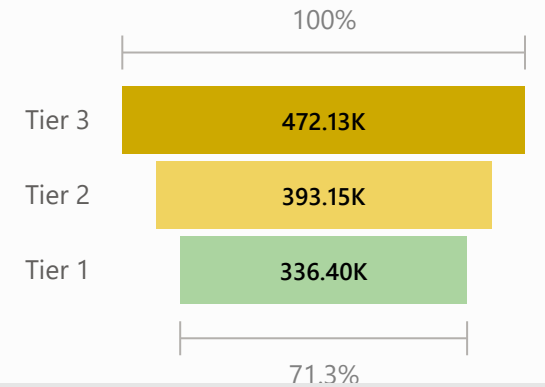


### OUTLET SIZE

Medium Small High



### OUTLET LOCATION



### OUTLET TYPE

Outlet Type	Total Sales	No. of items	Avg Sales	Avg Rating	Item Visibility
Supermarket Type1	\$787.55K	5577	\$141	3.9	0.06
Grocery Store	\$151.94K	1083	\$140	3.9	0.10
Supermarket Type3	\$130.71K	935	\$140	3.9	0.06
Supermarket Type2	\$131.48K	928	\$142	3.9	0.06