

PIZZA SALES ANALYSIS



Sales



Category Sales




Info



30 Jan 24

Dec 23





Date

All

Pizza Size

All

Pizza Category

All

Pizza Crust

All

Total Revenue

₹ 37.09M

Total Orders

29.42K

Total Pizzas Sold

79.44K

Avg Order Value

₹ 1.26K

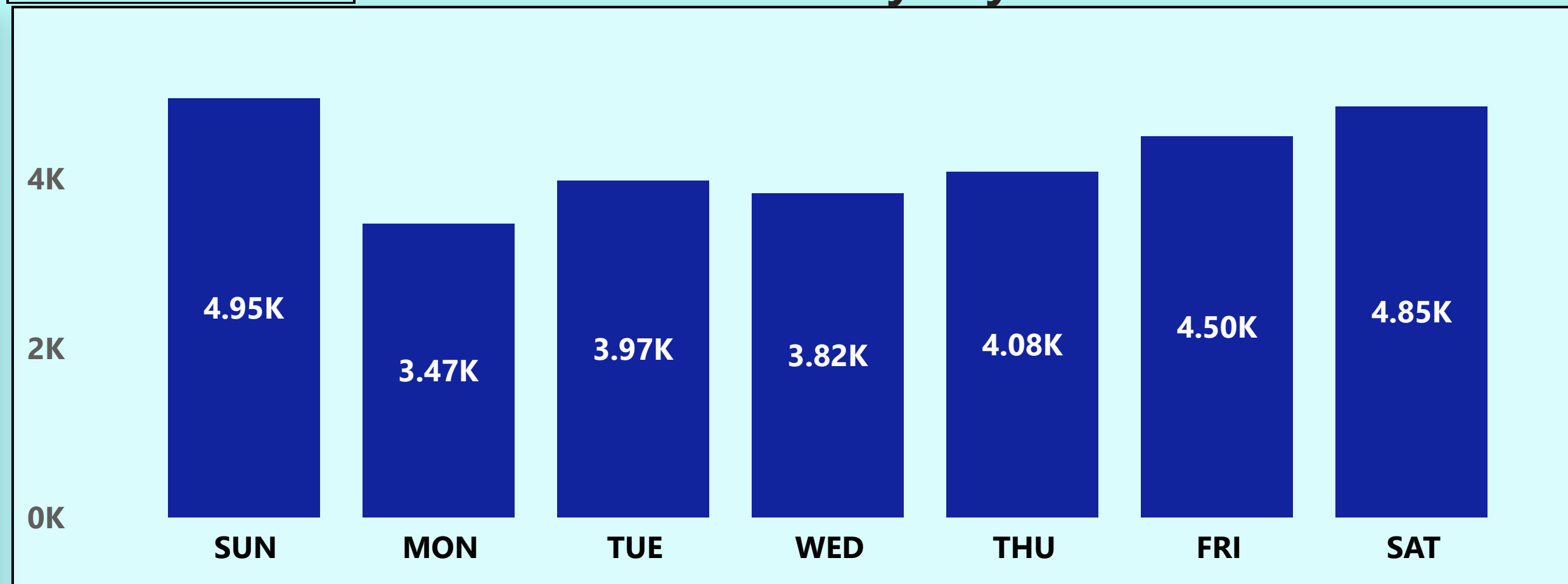
Avg Pizza Per Order

2.70

Pizza Sales By Category

Pizzas	Quantity	Total Revenue
Achari Delite	2.87K	₹ 962.50K
Barbeque Chicken	1.68K	₹ 599.53K
Blazing Gourmet	0.48K	₹ 408.37K
Capsicum And paprika	0.24K	₹ 32.03K
Chicken And Peprika	3.11K	₹ 1,461.14K
Chicken Delite	1.44K	₹ 859.70K
Chicken Dominator	2.15K	₹ 1,452.23K
Chicken Feast	4.78K	₹ 3,629.48K
Chicken Fiesta	4.06K	₹ 2,324.38K
Chicken Pepperoni	0.72K	₹ 714.29K
Chicken Sausage	2.38K	₹ 938.24K
Chicken Tikka	1.68K	₹ 908.48K
Classic	0.96K	₹ 61.41K
Corn Cheesy	3.36K	₹ 1,211.31K
Double Cheesy Delite	5.74K	₹ 2,293.43K
Farmhouse	2.88K	₹ 1,166.16K
Jalapeno And Paprika	3.58K	₹ 1,297.65K
Total	79.44K	₹ 37,091.96K

Orders By Month




Top 5 Pizza Sold

Pizzas	Pizza	Total Cost
Double Cheesy Delite	5.74K	₹ 2.29M
Chicken Feast	4.78K	₹ 3.63M
Onion And Paprika	4.55K	₹ 1.46M
Non Veg Super	4.54K	₹ 2.85M
Veggi Delite	4.08K	₹ 1.37M

Bottom 5 Pizza Sold

Pizzas	Pizza	Total Cost
Blazing Gourmet	481	₹ 408.37K
Non Veg Loaded	480	₹ 47.52K
Paneer Onion Delite	478	₹ 61.66K
Paneer And Capsicum	240	₹ 26.16K
Capsicum And paprika	239	₹ 32.03K



Date

All



Pizza Size

All



Pizza Category

All



Pizza Crust

All



Pizza Sales By Customizable Orders

Customization	Customizable		Not Customizable	
Pizzas	Quantity	Total Revenue	Quantity	Total Revenue
Achari Delite	2.87K	₹ 962.50K		
Barbeque Chicken	1.68K	₹ 599.53K		
Blazing Gourmet			0.48K	₹ 408.37K
Capsicum And paprika			0.24K	₹ 32.03K
Chicken And Peprika			3.11K	₹ 1,461.14K
Chicken Delite	1.44K	₹ 859.70K		
Chicken Dominator	2.15K	₹ 1,452.23K		
Chicken Feast	4.78K	₹ 3,629.48K		
Chicken Fiesta	4.06K	₹ 2,324.38K		
Chicken Pepperoni			0.72K	₹ 714.29K
Chicken Sausage	2.38K	₹ 938.24K		
Chicken Tikka	1.68K	₹ 908.48K		
Classic			0.96K	₹ 61.41K
Corn Cheesy	3.36K	₹ 1,211.31K		
Double Cheesy Delite	5.74K	₹ 2,293.43K		
Farmhouse	2.88K	₹ 1,166.16K		
Jalapeno And Paprika			3.58K	₹ 1,297.65K
Margherita	2.40K	₹ 660.81K		
Mexican Delite	3.10K	₹ 1,669.12K		
Total	58.86K	₹ 28,703.34K	20.58K	₹ 8,388.62K

Maximum Cost

Top 5 Pizza By Total Revenue

₹ 4M

₹ 3M


₹ 2M

₹ 1M

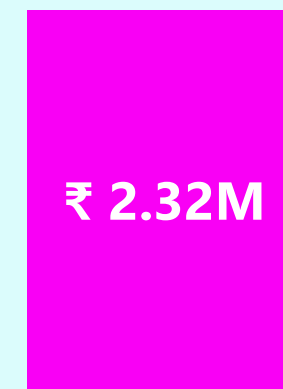
₹ 0M



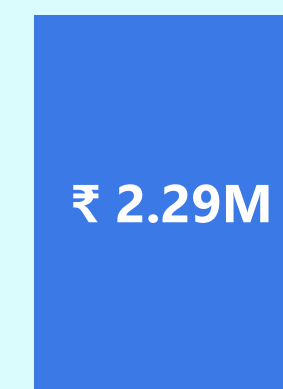
Chicken
Feast



Non Veg
Super



Chicken
Fiesta



Double
Cheesy
Delite



Super
Paprika And
Sausage

Best Seller Pizza	Double Cheesy Delite
Best Seller Pizza (Revenue)	Chicken Feast
Best Seller Pizza (Category)	Chicken
Best Seller Pizza (Size)	Regular
Busiest Day	Sunday
Busiest Month	October



PIZZA SALES ANALYSIS KEY INFORMATION

- 1. All the system data in the tool is refreshed twice a year.**
- 2. System data are received from online database.**