

CREDIT CARD TRANSACTION REPORT

Revenue

57M

Interest

8.0M

Transaction Amount

46M

Transaction Count

667K

Card_Category	Sum of Revenue	Sum of Total_Trans_Amt	Sum of Interest_Earned
Blue	47188612	37840749	6614173
Gold	2533682	2091362	384755
Platinum	1135608	953314	161629
Silver	5659109	4647596	821923
Total	56517011	45533021	7982480

Q4

Q3

Q2

Q1

Week_Start_Date

All

F

M

Low Income

Medium I...

High Inco...

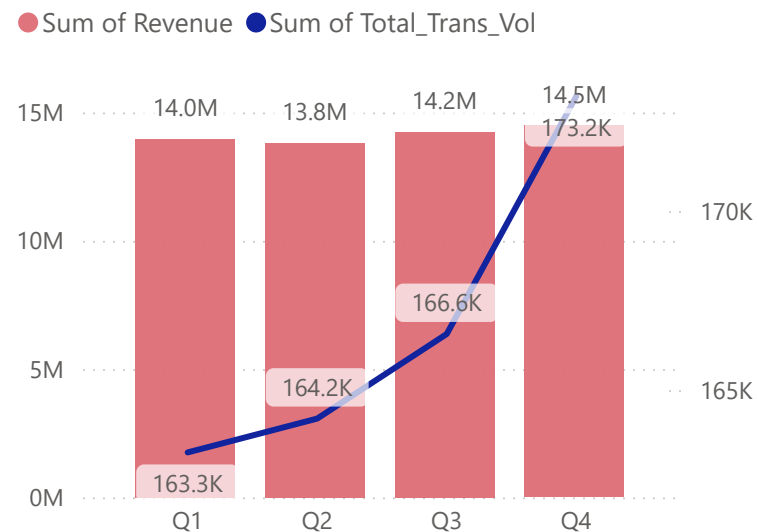
Gold

Silver

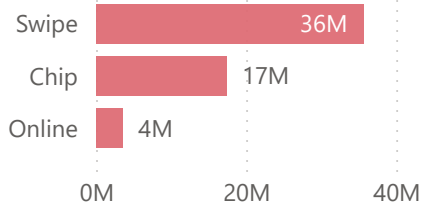
Blue

Platinu...

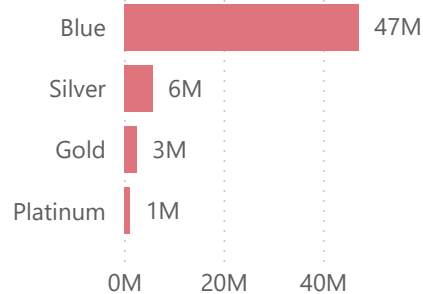
QTR Revenue and Total Trans Count



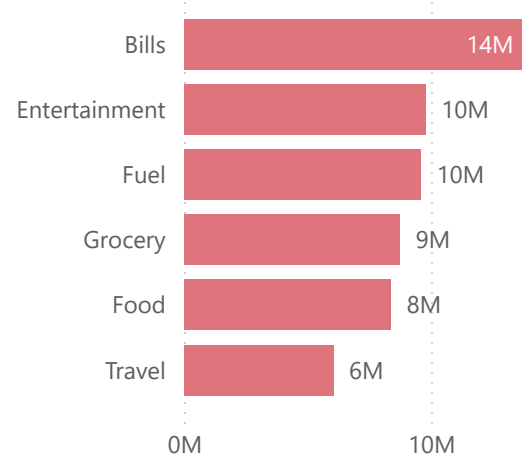
Revenue by UseChip



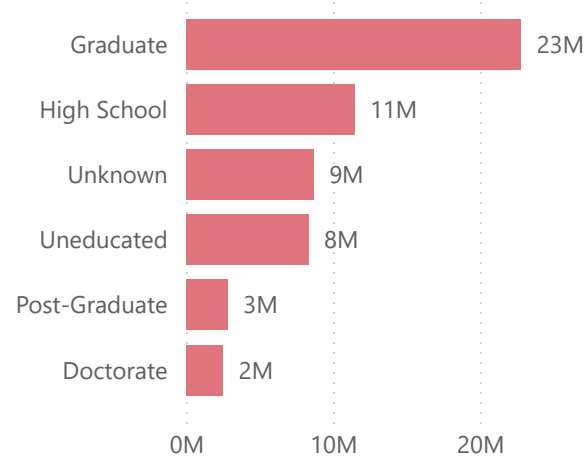
Revenue by Card Category



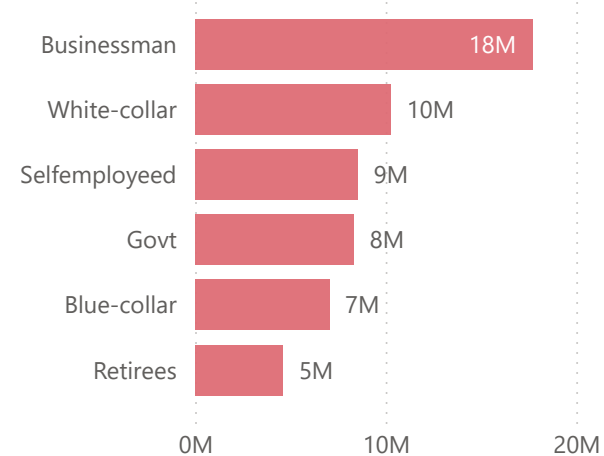
Revenue by Expenditure



Revenue by Education



Revenue by Job



CREDIT CARD CUSTOMER REPORT

Q4

Q3

Q2

Q1

Week_Start_Date

All

Revenue

57M

Interest

8.0M

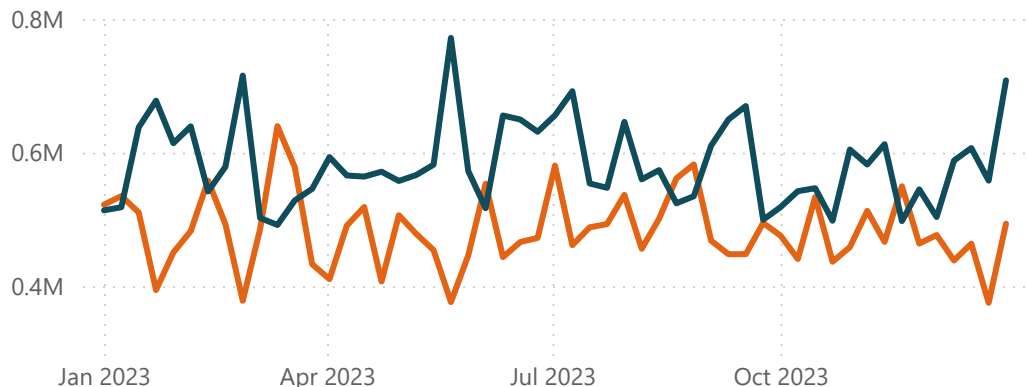
Income

588M

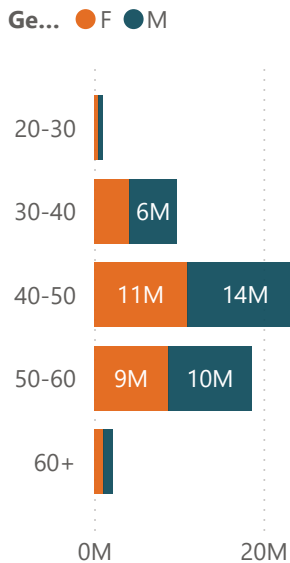
CSS

3.19

Revenue by Week



Revenue by Age Group



M

31M

F

26M

Gold

Silver

Blue

Platin...

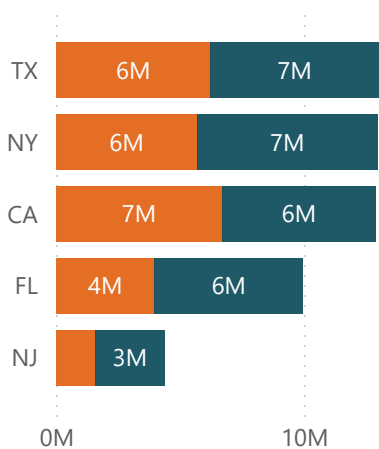
Swipe

Online

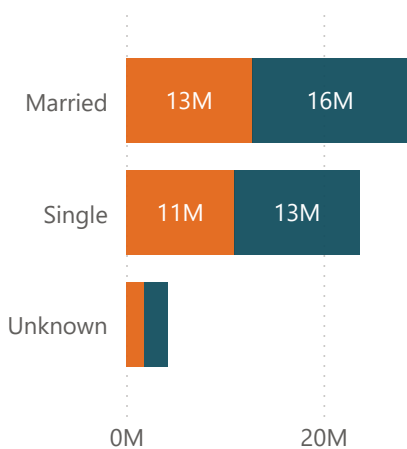
Chip

Customer_Job	Sum of Revenue	Sum of Income	Sum of Interest_Earned
Retirees	4617448	49619308	641692
Blue-collar	7040606	73516911	967751
Govt	8335534	90834727	1182231
Selfemployeed	8542826	77659931	1141510
White-collar	10283124	105618475	1464691
Businessman	17607472	180250431	2584604

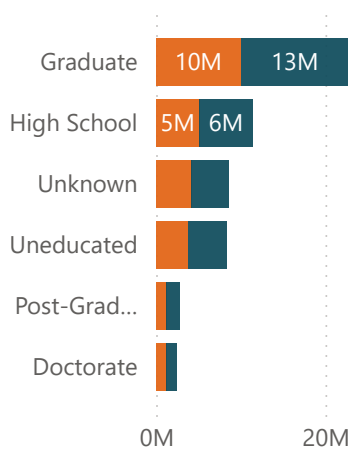
Top 5 States



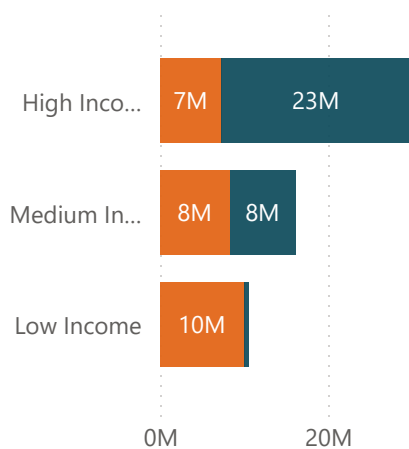
Revenue by Marital Status



Revenue by Education



Revenue by Income Group



Revenue By dependent

