

Credit Card Transaction Report

Revenue

55M

Amount

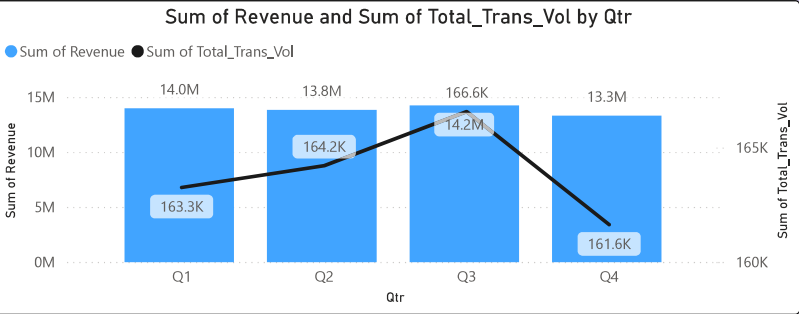
45M

Total Interest

7.8M

Count

656K



Q4

Q3

Q2

Q1

Week_Start_Date

All

Silver

Blue

Gold

Platinum

F

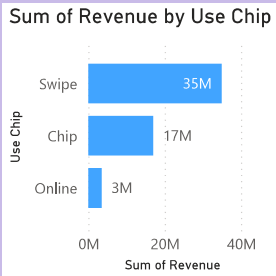
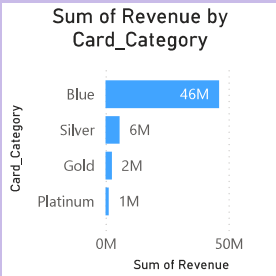
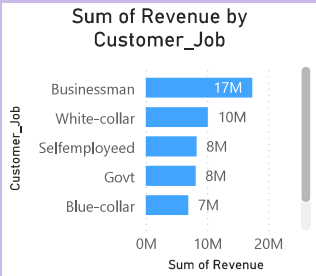
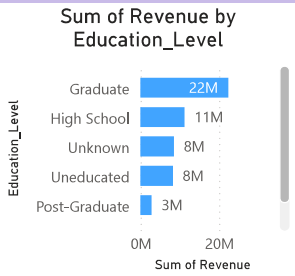
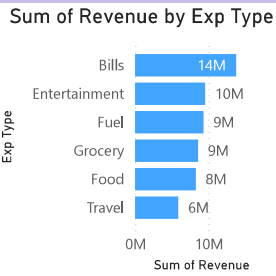
M

Med

Low

High

Card_Category	Sum of Revenue	Sum of Total_Trans_Amt	Sum of Interest_Earned
Blue	46139398	36957875	6,495,887.74
Gold	2454072	2024078	373,784.16
Platinum	1135608	953314	161,629.05
Silver	5586332	4586746	812,081.28
Total	55315410	44522013	7,843,382.23



Credit Card Customer Report

Revenue

55M

Income

576M

Total Interest

8M

CSS

3.2

Q4

Q3

Q2

Q1

Week_Start_Date

All

Silver

Blue

Gold

Platinum

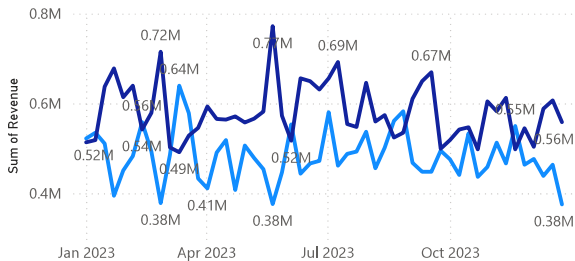
M

F

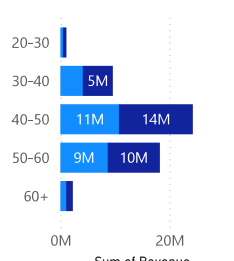
30M

25M

Sum of Revenue by Year, Quarter, Month, Day and Gender

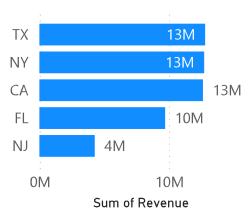


Revenue by AgeGroup

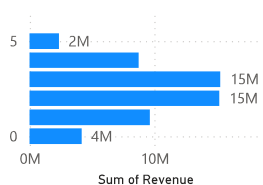


Customer_Job	Sum of Revenue	Sum of Income	Sum of Interest_Earned
Blue-collar	6904279	72262158	952,800.57
Businessman	17387832	186959919	2,539,390.31
Govt	8111701	88773989	1,160,016.37
Retirees	4535184	48675030	630,359.24
Selfemployeed	8261758	75313288	1,119,741.81
White-collar	10114656	103930055	1,441,073.93
Total	55315410	575914439	7,843,382.23

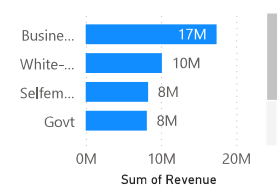
Top 5 states



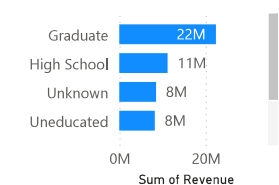
Sum of Revenue by Dependent_Count



Sum of Revenue by Customer_Job



Sum of Revenue by Education_Level



Sum of Revenue by IncomeGroup

