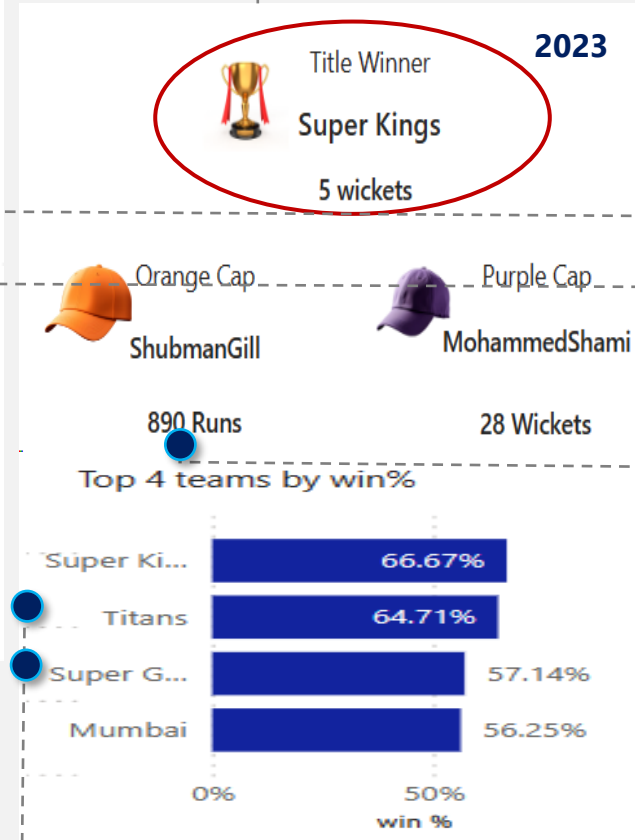
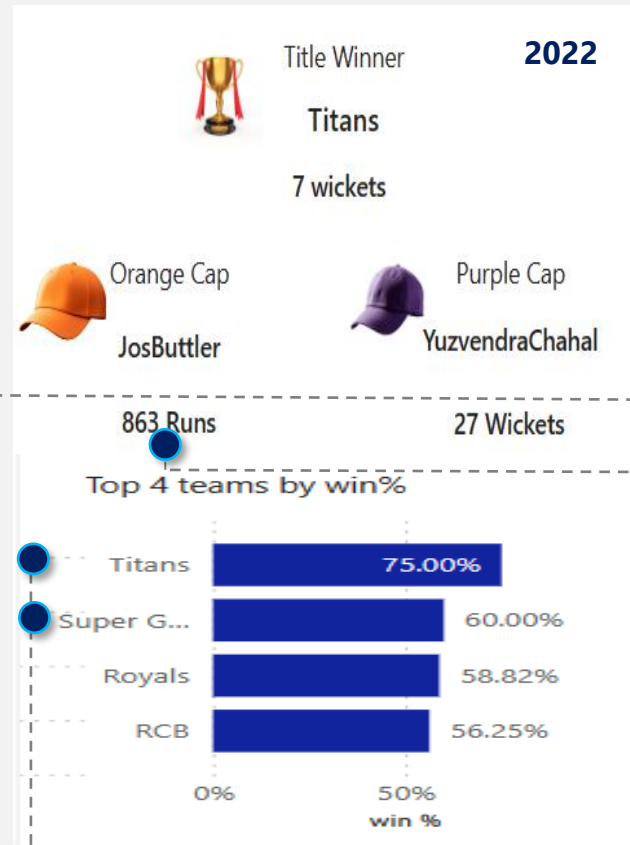




Insights



1 Chennai Super Kings' impressive victories, bouncing back after tough times

2 Harshal Patel, Jos Buttler, and Shubman Gill emerged as the Orange Cap winners. Notably, Shubman Gill achieved the highest run tally of the 2023 season, amassing an impressive 890 runs.

3 In 2022, the Titans and Super Giants joined the IPL as new teams.

Both of which made an impressive debut by securing positions among the top 4 based on winning percentage

4 In 2021 and 2022, Royal Challengers Bangalore (RCB) secured positions among the top 4 teams in the IPL. However, in 2023, they did not make it to the top 4.






Looking ahead to the 2024 IPL season, it remains to be seen whether RCB will reclaim their position among the top 4 teams and if they will secure victories.

1






The consistent performers across seasons, such as Faf du Plessis ,KL Rahul and Shubman Gill, who have maintained high run-scoring performances over multiple years.

This emphasizes their reliability and potential impact on team success.






2021

Leading run-Scorers		
	Player	Runs
	RuturajGaikwad	635
	FafduPlessis	633
	KLRahul	626
	ShikharDhawan	559
	GlennMaxwell	513

2022

Leading run-Scorers		
	Player	Runs
	JosButtler	863
	KLRahul	616
	QuintondeKock	508
	HardikPandya	487
	ShubmanGill	483

2023






Leading run-Scorers		
	Player	Runs
	ShubmanGill	890
	FafduPlessis	730
	DevonConway	672
	ViratKohli	639
	YashasviJaiswal	625






2

A batting average of 75.67 for Ravindra Jadeja indicates that Jadeja is an exceptionally skilled batsman who consistently contributes significantly with the bat.






However, despite being the leading run-scorer in 2022, Jos Buttler batting average is lower than David Miller's batting average of 68.71.

3

Best Batting Average		
	Player	Batting Average
	RavindraJadeja	75.67
	KLRahul	62.60
	SaurabhTiwary	57.50
	ChrisLynn	49.00
	ManishPandey	48.67

Best Batting Average		
	Player	Batting Average
	DavidMiller	68.71
	JosButtler	57.53
	RajatPatidar	55.50
	DineshKarthik	55.00
	KLRahul	51.33

2022

Best Strike Rate	
Player	Batter strike rate
 PrerakMankad	400.00
 PatCummins	262.50
 TimDavid	216.28
 RashidKhan	206.82
 RipalPatel	200.00

1






Mankad have exceptional batting skill and the ability to dominate the bowlers..






2021






2022

2023

2

Leading Wicket-Takers	
Player	Wickets
 HarshalPatel	32
 ShardulThakur	21
 JaspritBumrah	21
 AveshKhan	21
 MohammedShami	19

Leading Wicket-Takers	
Player	Wickets
 YuzvendraChahal	27
 WaninduHasaranga	26
 KagisoRabada	23
 UmranMalik	22
 KuldeepYadav	21

Leading Wicket-Takers	
Player	Wickets
 MohammedShami	28
 RashidKhan	27
 MohitSharma	27
 PiyushChawla	22
 YuzvendraChahal	21

Harshal Patel leads with 32 wickets over three seasons, while Yuzvendra Chahal, Wanindu Hasaranga, and Mohit Sharma follow Closely. This indicates strong performances by all bowlers, with Patel emerging as the highest wicket-taker.

2021

Leading run-conceders

Player	Runs
AbdulSamad	9
NitishRana	12
BenStokes	12
RohitSharma	13
SandeepWarrier	15

1 Abdul Samad's challenges as the leading run conceder and having the highest bowling average.

2022

Leading run-conceders

Player	Runs
YashasviJaiswal	6
ShreyasIyer	7
AbdulSamad	8
DewaldBrevis	8
AyushBadoni	11

ImranTahir and AyushBadoni have highest bowling average and most economical Players.

2021

Best Bowling Average

Player	Bowling Average
ImranTahir	8.00
AbdulSamad	9.00
MoisesHenriques	11.25
AbhishekSharma	12.50

Most Economical

Player	Economy
ImranTahir	4.00
AidenMarkram	5.50
MoisesHenriques	5.60
AbhishekSharma	5.60

2022

Most Economical

Player	Economy
AyushBadoni	0.00
PraveenDube	6.00
MatthewShort	6.67
MitchellSantner	6.67

Best Bowling Average

Player	Bowling Average
AyushBadoni	5.50
DewaldBrevis	8.00
RamandeepSingh	9.00
MohsinKhan	14.07

Parameters	Criteria
Batting Average	>30
Strike Rate	>140
Innings Batted	>3
Boundary %	>50
Batting Position	<4

Player	Team	battingStyle	Batting position	Batter strike rate	Runs	Batting Average	Innings Batted	Boundary %	Balls Faced
MayankAgarwal	Punjab Kings	Right hand Bat	2	140.45	441	40.09	12	62.59%	314
PrithviShaw	Capitals	Right hand Bat	1	162.60	426	30.43	14	69.95%	262
JosButtler	Royals	Right hand Bat	2	153.01	254	36.29	7	73.23%	166
EvinLewis	Royals	Left hand Bat	1	162.37	151	30.20	5	75.50%	93

Power hitters in cricket are crucial because they can rapidly increase the run rate, shift momentum, entertain fans with thrilling performances, contribute to match-winning efforts, and provide flexibility to the team's batting lineup.

To identify power hitters in each year based on the parameters provided, Analyze player statistics such as strike rates, boundary-hitting ability, and aggressive batting approach.

Parameters	Criteria
Batting Average	>40
Strike Rate	>125
Innings Batted	>3
Average Balls Faced	>20
Batting Position	>2

Player	Team	Batting Style	Innings Batted	Runs	Balls Faced	Strike Rate	Batting Average	Batting position	Boundary %
SuryakumarYadav	Mumbai	Right hand Bat	16	605	334	181.14	43.21	4	70.74%
RinkuSingh	KKR	Left hand Bat	14	474	317	149.53	59.25	6	62.87%
SaiSudharsan	Titans	Left hand Bat	8	362	256	141.41	51.71	3	56.35%
HeinrichKlaasen	Sunrisers	Right hand Bat	11	448	253	177.08	49.78	6	62.05%

Anchors in cricket are batsmen known for their ability to stabilize the batting lineup by playing long innings, building partnerships, and providing consistency. They possess patience, strong technique, and the ability to rotate the strike effectively.

To identify anchors in each year based on the parameters provided, Analyze player statistics such as batting averages, ability to play long innings, and contribution to the team's total runs.

Parameters	Criteria
Batting Average	>25
Strike Rate	>130
Innings Batted	>3
Average Balls Faced	>12
Batting Position	>4
Innings Bowled	>1

Player	Team	Batting Style	BowlingStyle	Innings Batted	Runs	Avg balls faced	Batting Avg	Strike rate	Innings Bowled	Wickets	Economy	Bowling Strike Rate	Maiden
MarcusStoinis	Capitals	Right hand Bat	Right arm Medium	14	402	19.14	33.50	150.00	5	5	11.20	12.00	0
SikandarRaza	Punjab Kings	Right hand Bat	Right arm Offbreak	7	139	14.00	27.80	141.84	6	3	10.00	24.00	0
NitishRana	KKR	Left hand Bat	Right arm Medium	14	413	20.93	31.77	140.96	6	3	10.83	16.00	0

Finishers in cricket are players known for their ability to close out matches strongly with the bat. They excel in finishing innings with quick runs, thrive under pressure, possess big-hitting capabilities, and adapt their batting style according to the match situation.

To identify finishers in each year based on the parameters provided, Analyze player statistics such as strike rates, batting averages in the death overs, and the ability to finish matches successfully.

Parameters	Criteria
Batting Average	>15
Strike Rate	>140
Innings Batted	>2
Batting Position	>4
Innings Bowled	>2
Bowling Economy	<7
Bowling Strike Rate	<20

Player	Team	Batting Style	BowlingStyle	Innings batted	Runs	Batting Average	Strike Rate	wickets ▼	Economy	Bowling Strike rate	Total Innings Bowled
DwayneBravo	Super Kings	Right hand Bat	Right arm Medium	3	47	47.00	261.11	14	8.36	14.14	11
AndreRussell	KKR	Right hand Bat	Right arm Fast	9	183	26.14	152.50	11	9.75	10.36	8
PatCummins	KKR	Right hand Bat	Right arm Fast	5	93	31.00	166.07	9	9.00	17.33	7

All-rounders in cricket are players who excel in both batting and bowling. They contribute significantly to their team's performance with solid batting, effective bowling, and valuable fielding skills. All-rounders are versatile, making match-winning contributions with both bat and ball.

To identify all-rounders in each year based on the parameters provided, Analyze player statistics such as batting averages, bowling averages, and contributions with both bat and ball.

Parameters	Criteria
Innings Bowled	>4
Bowling Economy	<7
Bowling Strike Rate	<16
Bowling Style	="%Fast%"
Bowling Average	<20
Dot Ball %	>40

Player	Team	BowlingStyle	Innings Bowled	Balls bowled	Runs Conceded	Wickets	Economy	Bowling Avg	Dot ball %	Maiden	Bowling Strike rate
AnrichNortje	Capitals	Right arm Fast	8	180	187	12	6.25	15.58	47%	1	15.00
MoisesHenriques	Punjab Kings	Right arm Fast medium	5	60	45	4	5.60	11.25	52%	0	15.00

Fast bowlers in cricket are players known for their ability to bowl deliveries at high speeds. They possess pace, swing, and aggression, making them formidable opponents for batsmen.

To identify fast bowlers in each year based on the parameters provided, Analyze player statistics such as bowling speeds, wicket-taking ability, and impact on matches.