



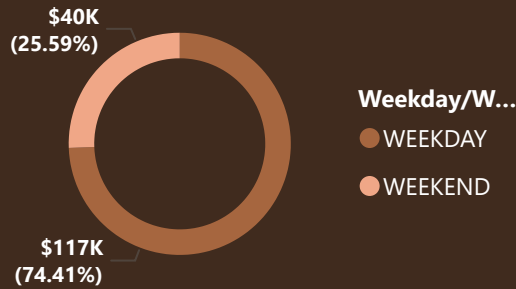
COFFEE SHOP SALES

Month year

May 2023

	Fri	Mon	Sat	Sun	Thu	Tue	Wed
		29				30	31
	26	22	27	28	25	23	24
	19	15	20	21	18	16	17
	12	8	13	14	11	9	10
	5	1	6	7	4	2	3

Total sales by Weekday/Weekend



Total sales by store_location



Total sales

\$157K

▲ +31.8% | +37.8K vs LM



Total orders

34K

▲ +32.3% | +8.2K vs LM



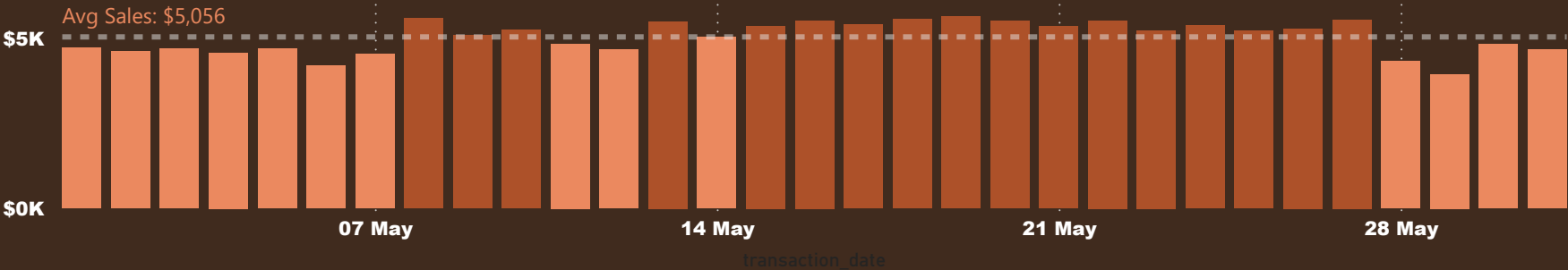
Total orders

34K

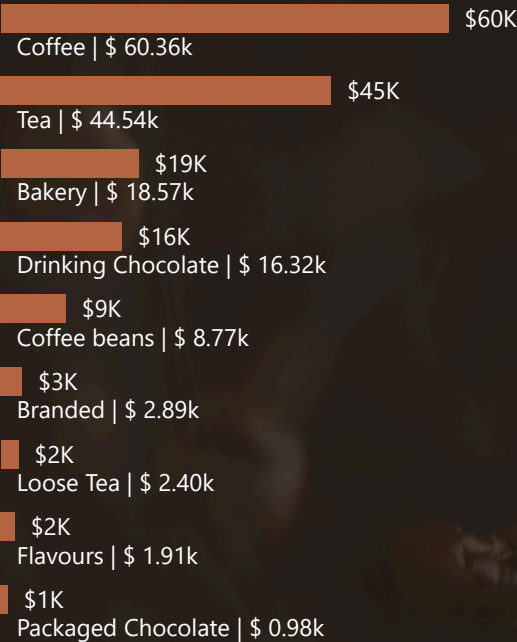
▲ +32.3% | +11.8K vs LM



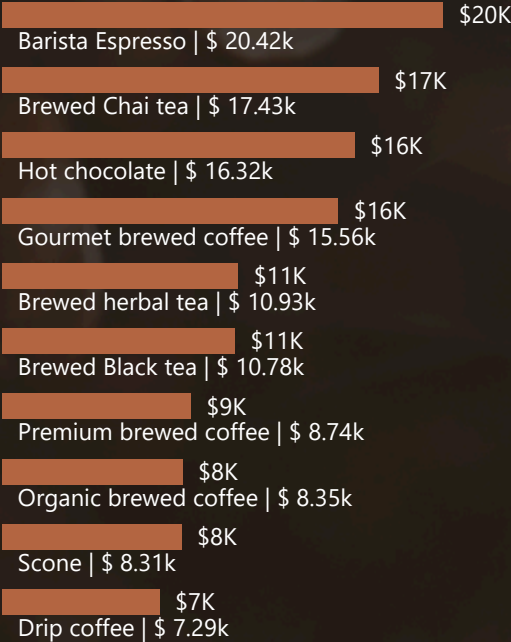
sales trend over the period



Total sales by store_location



Total sales by store_location



hour	Sun		Thu	Tue	Wed	Total
6	\$35		\$1,018	\$937	\$1,132	\$4
7	1,682	\$1,300	\$1,922	\$2,665	\$2,626	\$14
8	2,938	\$2,917	\$2,296	\$2,969	\$2,856	\$18
9	2,757	\$3,231	\$1,911	\$3,234	\$3,012	\$19
10	3,006	\$2,846	\$2,415	\$3,125	\$3,107	\$19
11	\$929	\$1,020	\$1,458	\$1,536	\$2,186	\$10
12	1,181	\$1,000	\$1,307	\$1,331	\$1,250	\$8
13	1,106	\$1,079	\$1,295	\$1,440	\$1,515	\$9
14	1,136	\$917	\$1,274	\$1,436	\$1,509	\$9
15	1,500	\$1,072	\$1,141	\$1,553	\$1,378	\$9
16	1,327	\$976	\$1,339	\$1,388	\$1,368	\$9
17	1,158	\$1,055	\$1,219	\$1,345	\$1,332	\$8
18	\$930	\$852	\$877	\$1,205	\$1,316	\$7
19	\$871	\$690	\$782	\$1,166	\$861	\$6
20	\$274	\$314		\$16	\$17	
Total	0,795	\$19,305	\$20,254	\$25,347	\$25,465	\$1,56