



Employee Resource  
Basic Figures

Department

All

Country

All

City

All

Business Unit

All

Avg age of employees

44.40



Active Employees

395



Avg Bonus

0.09



50M

Sum of Annual Salary

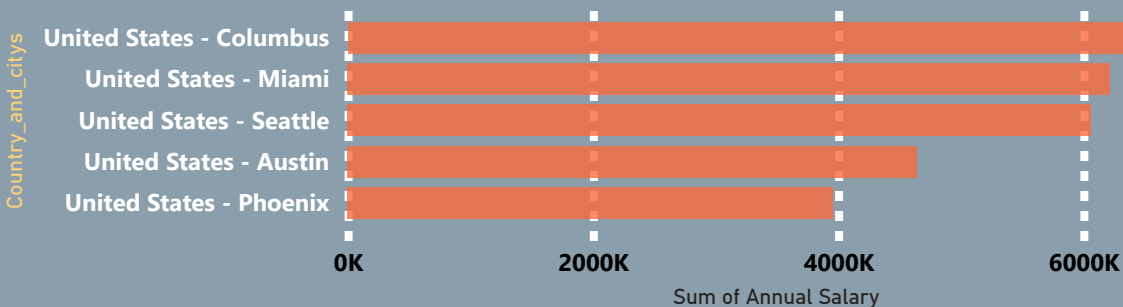
40K

Min of Annual Salary

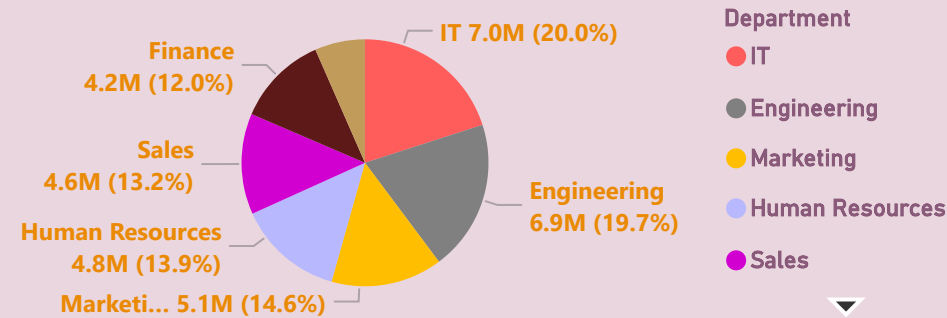
258K

Max of Annual Salary

Sum of Annual Salary by Country\_and\_citys



Department-wise Annual Salary (Age > 37)".



Business Unit	Corporate		Manufacturing		Research & Development		Speciality Products	
Department	Sum of Annual Salary	Sum of Bonus %	Sum of Annual Salary	Sum of Bonus %	Sum of Annual Salary	Sum of Bonus %	Sum of Annual Salary	Sum of Bonus %
Accounting	196300	0.14	1582129	1.45	869465	0.76	1301475	1.25
Engineering	1763337	1.35	2129785	1.74	1503908	0.88	3374640	1.05
Finance	2502130	2.59	1254484	0.68	1327635	1.57	906764	0.85
Total	13385614	11.97	11408183	7.49	11895667	10.08	13290146	10.15



# Employee Resource Basic Figures

Department 

All

Country 

All

City 

All

Business Unit 

All

Active Employees

44.15



Active Employees

395



Avg Bonus

0.09



53M

Sum of Annual Salary

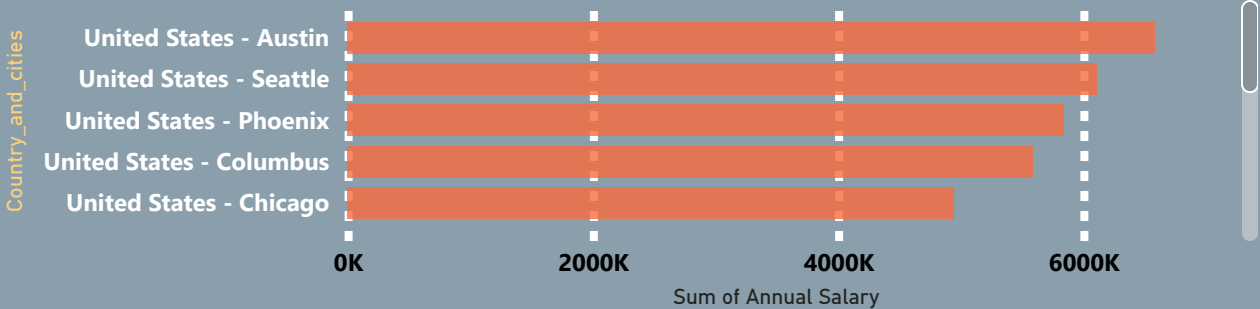
40K

Min of Annual Salary

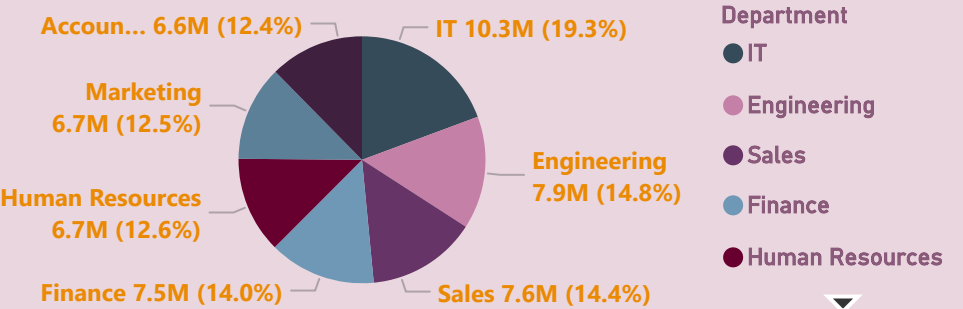
258K

Max of Annual Salary

Sum of Annual Salary by Country\_and\_cities



Department-wise Annual Salary (Age > 37)".



Business Unit	Corporate		Manufacturing		Research & Development		Speciality Products	
Department	Sum of Annual Salary	Sum of Bonus %	Sum of Annual Salary	Sum of Bonus %	Sum of Annual Salary	Sum of Bonus %	Sum of Annual Salary	Sum of Bonus %
Accounting	49979610	40.10	49979610	40.10	49979610	40.10	49979610	40.10
Engineering	49979610	40.10	49979610	40.10	49979610	40.10	49979610	40.10
Finance	49979610	40.10	49979610	40.10	49979610	40.10	49979610	40.10
Total	49979610	40.10	49979610	40.10	49979610	40.10	49979610	40.10