

Financial Sales Analysis

Segment

All

Product

All

Country

All



Date

01-09-2013

01-12-2014

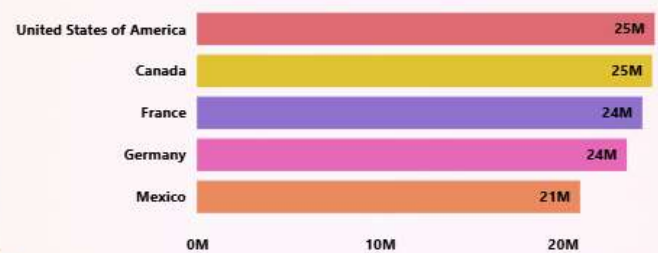
Total Profit
16.89M

Total Sales
118.73M

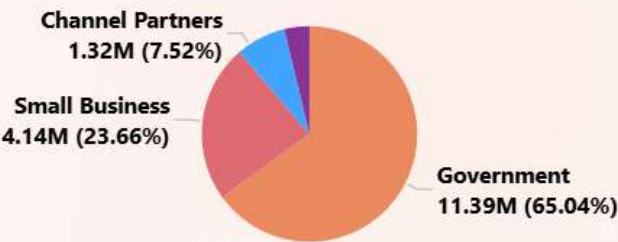
Profit Margin %
0.14

YoY Growth %
3.49

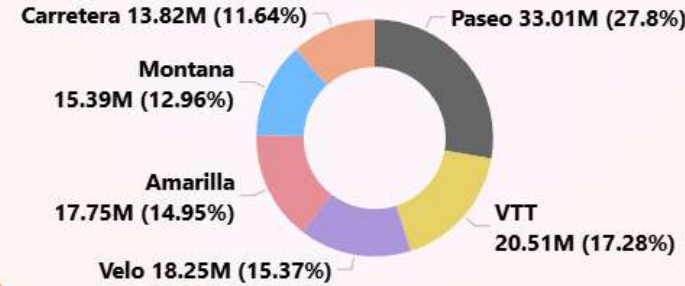
Total Sales by Country




Total Profit by Segment



Total Sales by Product



Total Sales and Sales LY by Year



Financial Sales Analysis

Product

All

Country

All



Date

01-09-2013

01-12-2014

Segment

All

Country	Channel Partners	Enterprise	Government	Midmarket	Small Business	Total
Canada	0.73	-0.03	0.21	0.26	0.10	0.14
France	0.73	-0.02	0.22	0.28	0.10	0.16
Germany	0.74	-0.02	0.23	0.28	0.11	0.16
Mexico	0.73	-0.04	0.21	0.29	0.09	0.14
United States of America	0.73	-0.04	0.20	0.27	0.09	0.12
Total	0.73	-0.03	0.22	0.28	0.10	0.14

