

# HR ANALYSTICS DASHBOARD

Department

Human Resour...

Research & De...

Sales

Attrition by Gender

Male

Female

150

87

Count of Employee

1470

Attrition

237

Attrition Rate

16.1 %

Avg Age

37

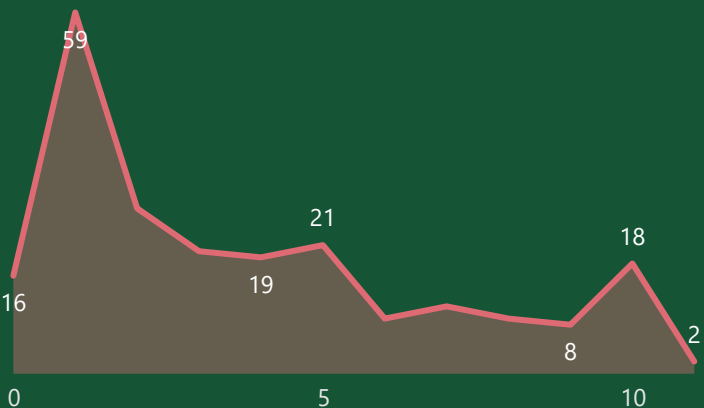
Avg Salary

6.5K

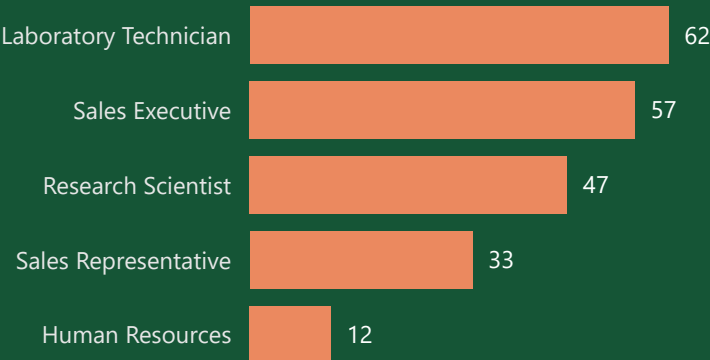
Avg Years

7.0

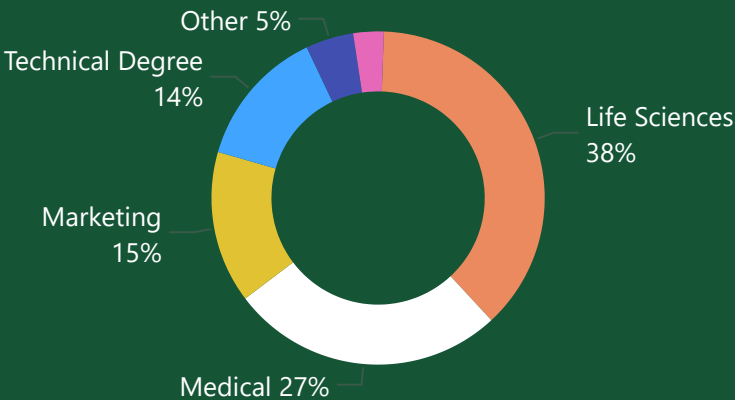
Attrition by Years At Company



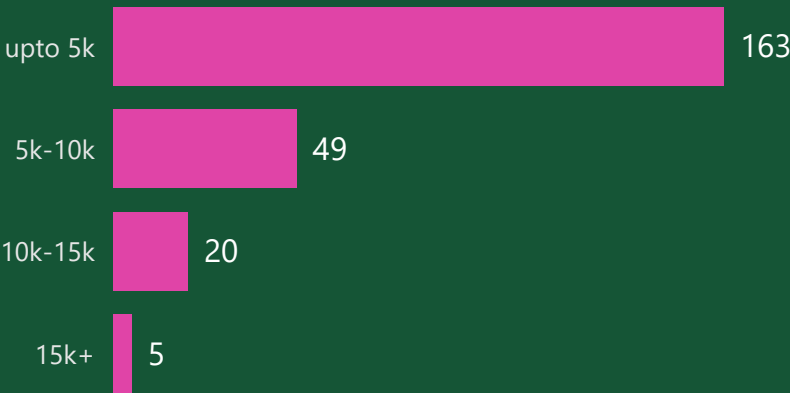
Attrition by Job Role



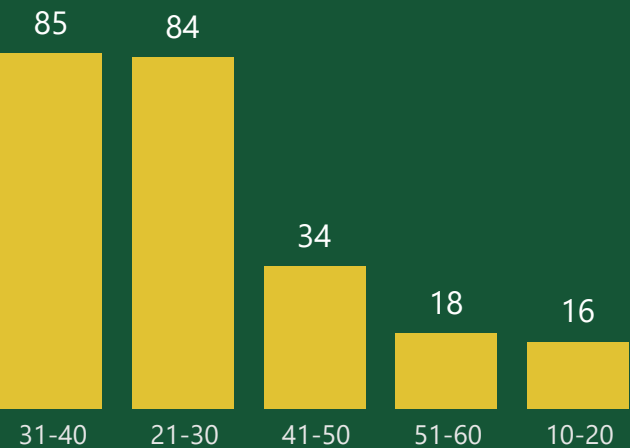
Attrition by Education



Attrition by Income



Attrition by Age



JobRole	1	2	3	4	Total
Healthcare Representative	2	2	1	4	9
Human Resources	5	2	3	2	12
Laboratory Technician	20	8	21	13	62
Manager	1	2	1	1	5
Manufacturing Director	2	2	4	2	10
Research Director	0	1	1	0	2
Research Scientist	13	10	15	9	47
Sales Executive	16	9	18	14	57
Sales Representative	7	10	9	7	33
Total	66	46	73	52	237



# HR ANALYSTICS DASHBOARD

Count of Employee

1470

Attrition

237

Attrition Rate

16.1 %

Avg Age

37

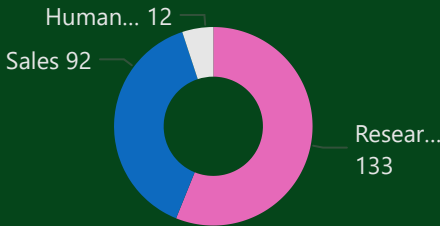
Avg Salary

6.5K

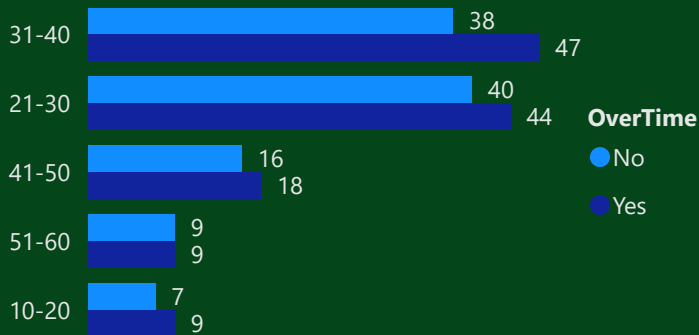
Avg Years

7.0

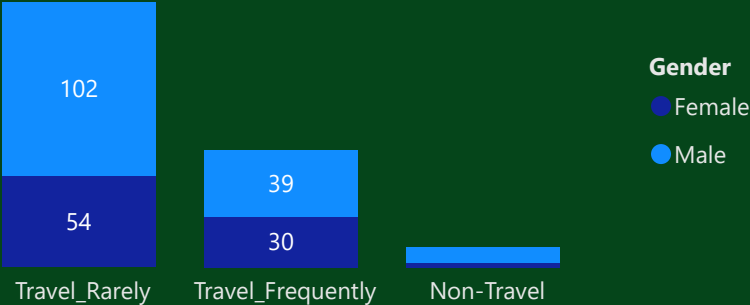
## Attrition By Department




## Attrition by AgeGroup and OverTime



## Attrition by Business Travel




## Attrition by Marital Status



## Attrition by Education Level



## Attrition by Distance From Home



## Attrition By JobSatisfaction

