

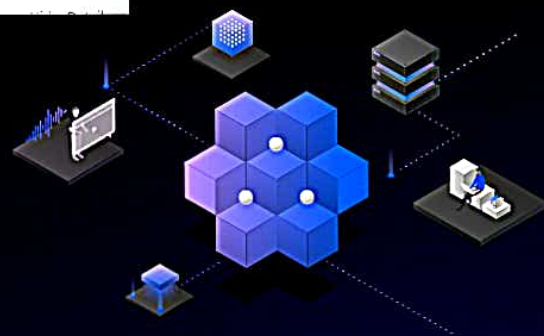
supermarket\_sales - Sheet1.csv was uploaded successfully.

# Hello. Welcome to Cognos Analytics with Watson.

You can get started right away by taking a look at our introduction video, product tour and Getting Started tab.

Watch video

Take a product tour



## Quick launch



### Upload data

Upload or drag and drop spreadsheets, csv files, and other data sources.



### Prepare data

Use data modules to clean and connect data from multiple resources.



### Exploration

Quickly find unbiased answers by identifying trends in your data with data exploration.

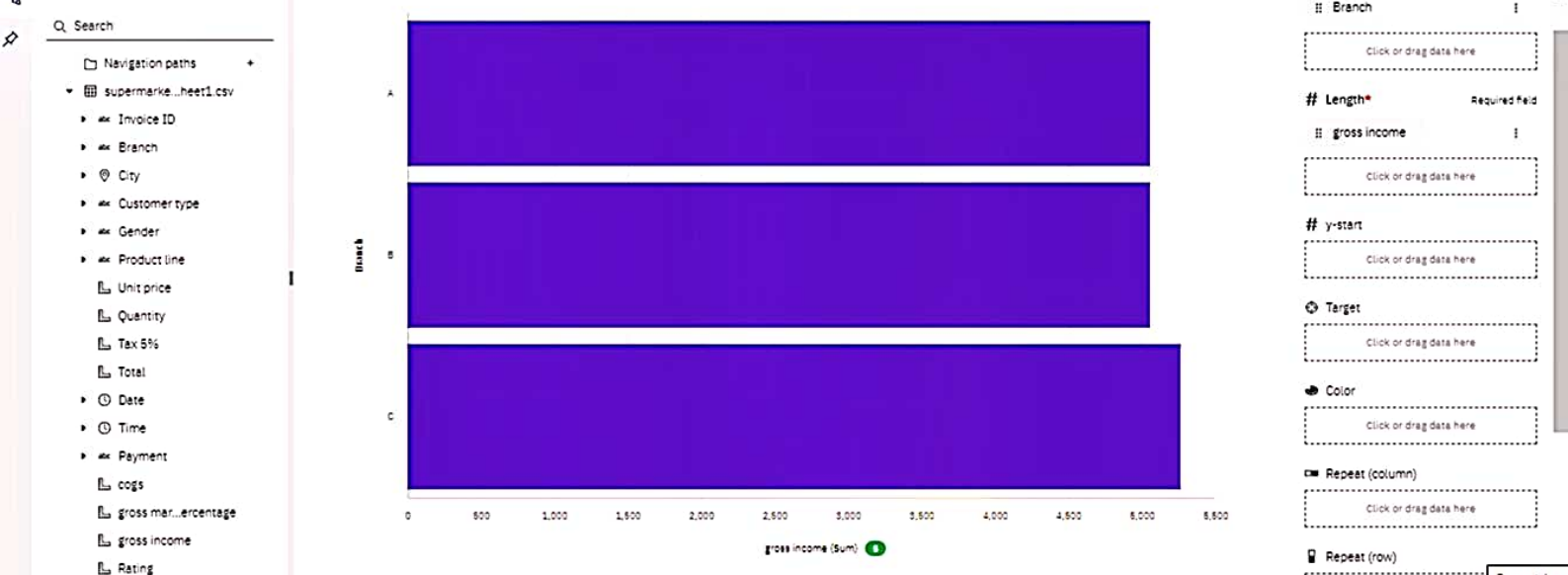


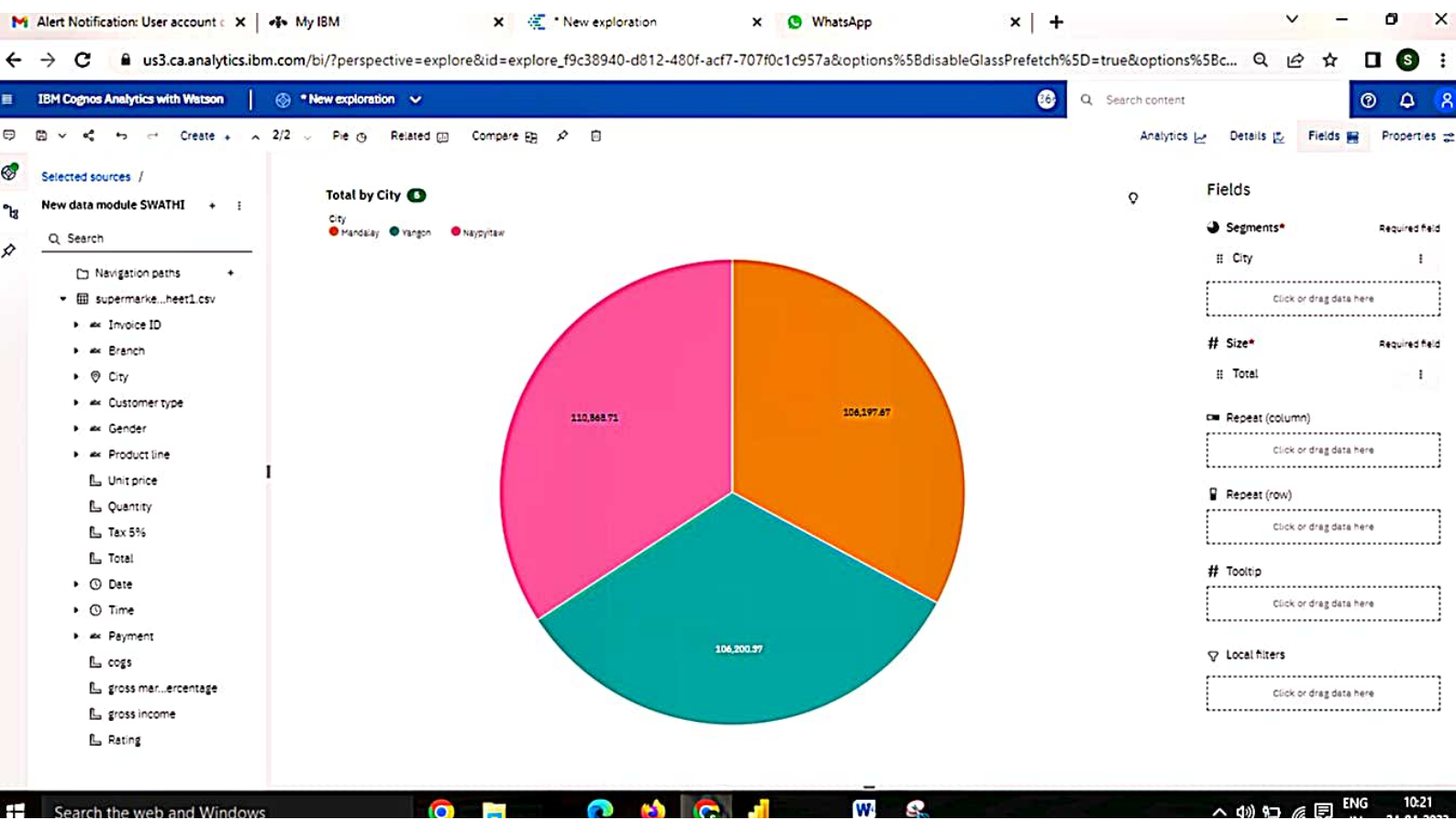
### Present data

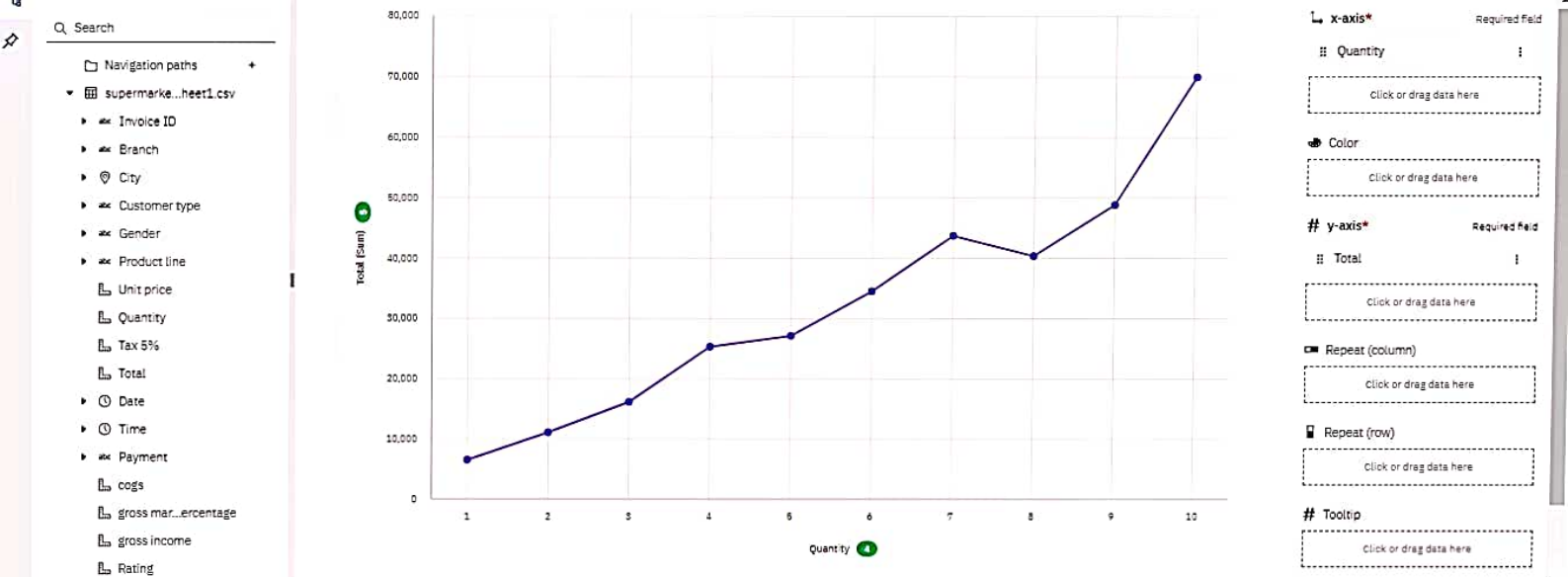
Create sophisticated, multi-page, multi-query dashboards, reports, or stories.

Get started Recent

#	Row Id	Invoice ID	Branch	City	Customer type	Gender	Product line	Unit price	Quantity
1	1	750-67-8428	A	Yangon	Member	Female	Health and beauty	74.69	7
2	2	226-31-3081	C	Naypyitaw	Normal	Female	Electronic accessories	15.28	5
3	3	631-41-3108	A	Yangon	Normal	Male	Home and lifestyle	46.33	7
4	4	123-19-1176	A	Yangon	Member	Male	Health and beauty	58.22	8
5	5	373-73-7910	A	Yangon	Normal	Male	Sports and travel	86.31	7
6	6	699-14-3026	C	Naypyitaw	Normal	Male	Electronic accessories	85.39	7
7	7	355-53-5943	A	Yangon	Member	Female	Electronic accessories	68.84	6
8	8	315-22-5665	C	Naypyitaw	Normal	Female	Home and lifestyle	73.56	10
9	9	665-32-9167	A	Yangon	Member	Female	Health and beauty	36.26	2
10	10	692-92-5582	B	Mandalay	Member	Female	Food and beverages	54.84	3
11	11	351-62-0822	B	Mandalay	Member	Female	Fashion accessories	14.48	4
12	12	529-56-3974	B	Mandalay	Member	Male	Electronic accessories	25.51	4
13	13	365-64-0515	A	Yangon	Normal	Female	Electronic accessories	46.95	5
14	14	252-56-2699	A	Yangon	Normal	Male	Food and beverages	43.19	10
15	15	829-34-3910	A	Yangon	Normal	Female	Health and beauty	71.38	10
16	16	299-46-1805	B	Mandalay	Member	Female	Sports and travel	93.72	6
17	17	656-95-9349	A	Yangon	Member	Female	Health and beauty	68.93	7









Selected sources /

New data module SWATHI +

Search

- Navigation paths +
- supermark...eet1.csv
  - abc Invoice ID
  - abc Branch
  - abc City
  - abc Customer type
  - abc Gender
  - abc Product line
  - Unit price

Unit price 4

55.67

Unit price

Fields

#	Value*	Required field
Unit price		

Local filters

Click or drag data here



Alert Notification: User account c

My IBM

New exploration

WhatsApp

us3.ca.analytics.ibm.com/bi/?perspective=explore&id=explore\_f9c38940-d812-480f-acf7-707f0c1c957a&options%5BdisableGlassPrefetch%5D=true&options%5Bc...

IBM Cognos Analytics with Watson

New exploration

Search content

AnalyticsDetailsFieldsProperties

Selected sources /

New data module SWATHI

Search

Navigation paths

supermarke...heet1.csv

Invoice ID

Branch

City

Customer type

Gender

Product line

Unit price

Quantity

Tax 5%

Total

Date

Time

Payment

cogs

gross mar...ercentage

gross income

Rating

Unit price and Date

Unit price	Date
2/13/2019	
Unit price (Average):	37.86
42.97	3/26/2019
43.05	2/9/2019
43.12	2/22/2019
44.64	1/2/2019
45.53	3/25/2019
45.86	3/3/2019
46.33	3/17/2019
46.7	2/24/2019
46.9	1/29/2019
46.91	2/6/2019
47.28	1/9/2019
47.33	1/22/2019
47.6	3/21/2019
47.84	2/10/2019
47.86	3/7/2019
48.23	3/11/2019

Fields

Columns\*

Unit price

Date

Click or drag data here

Local filters

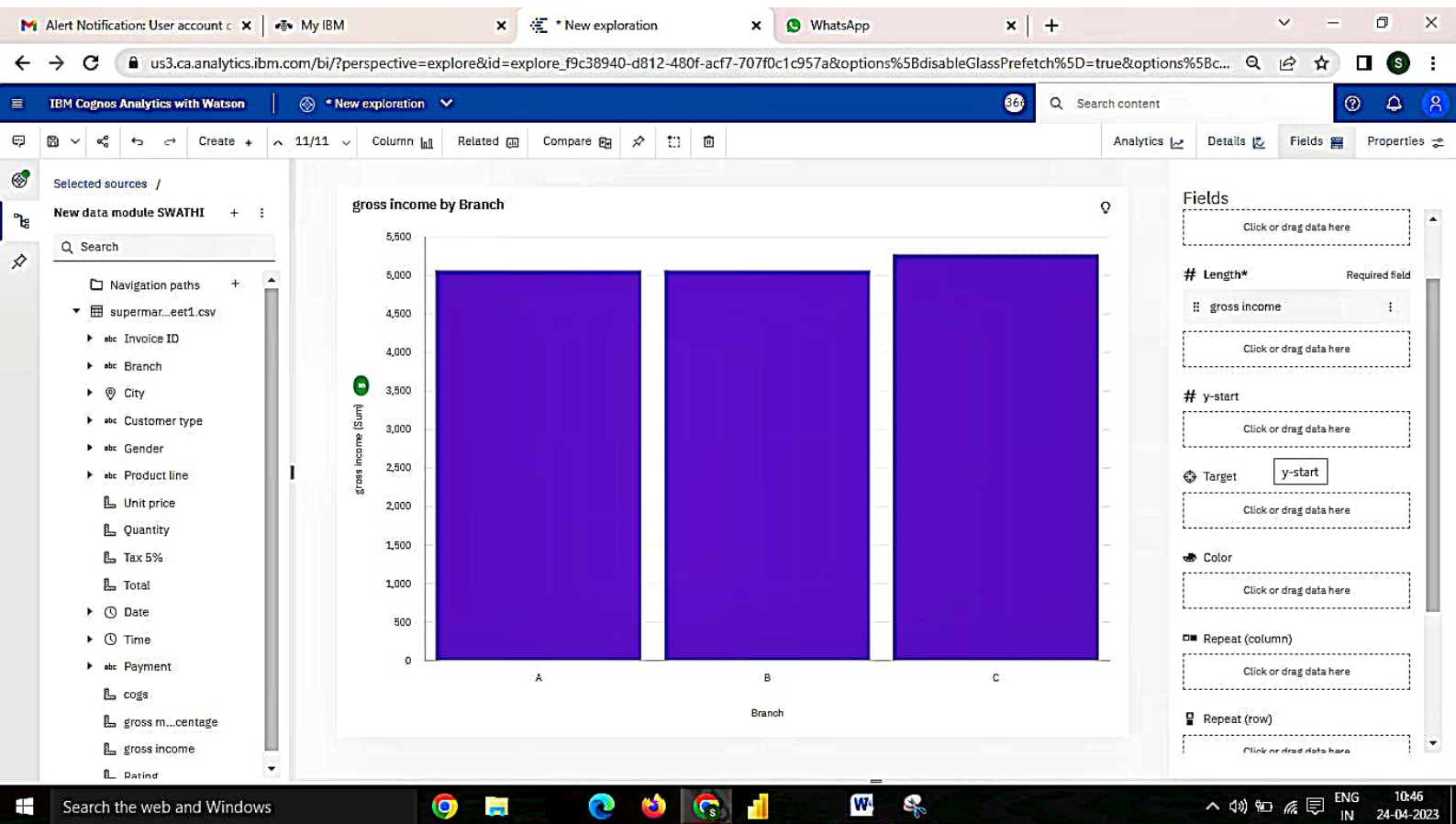
Click or drag data here

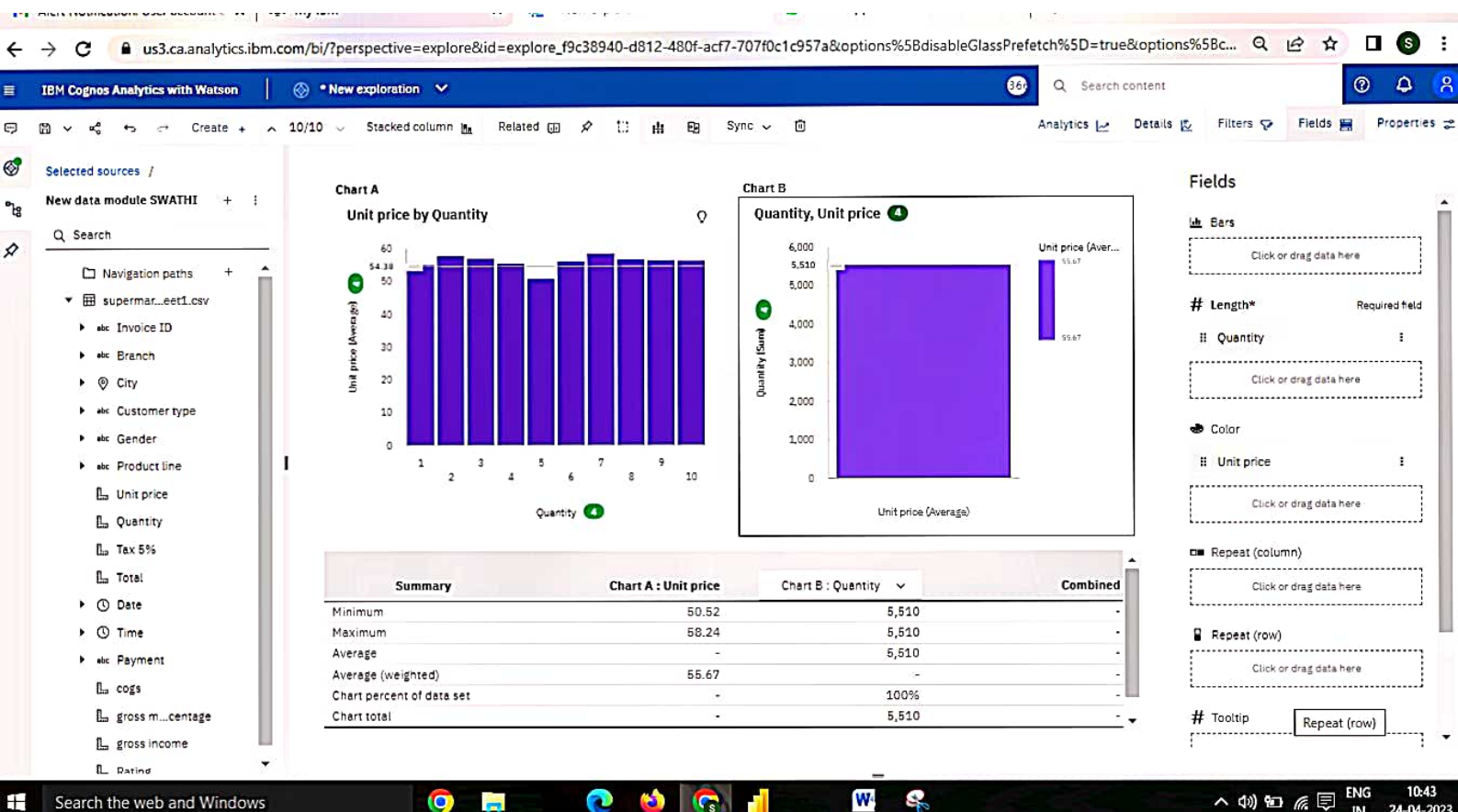
Search the web and Windows

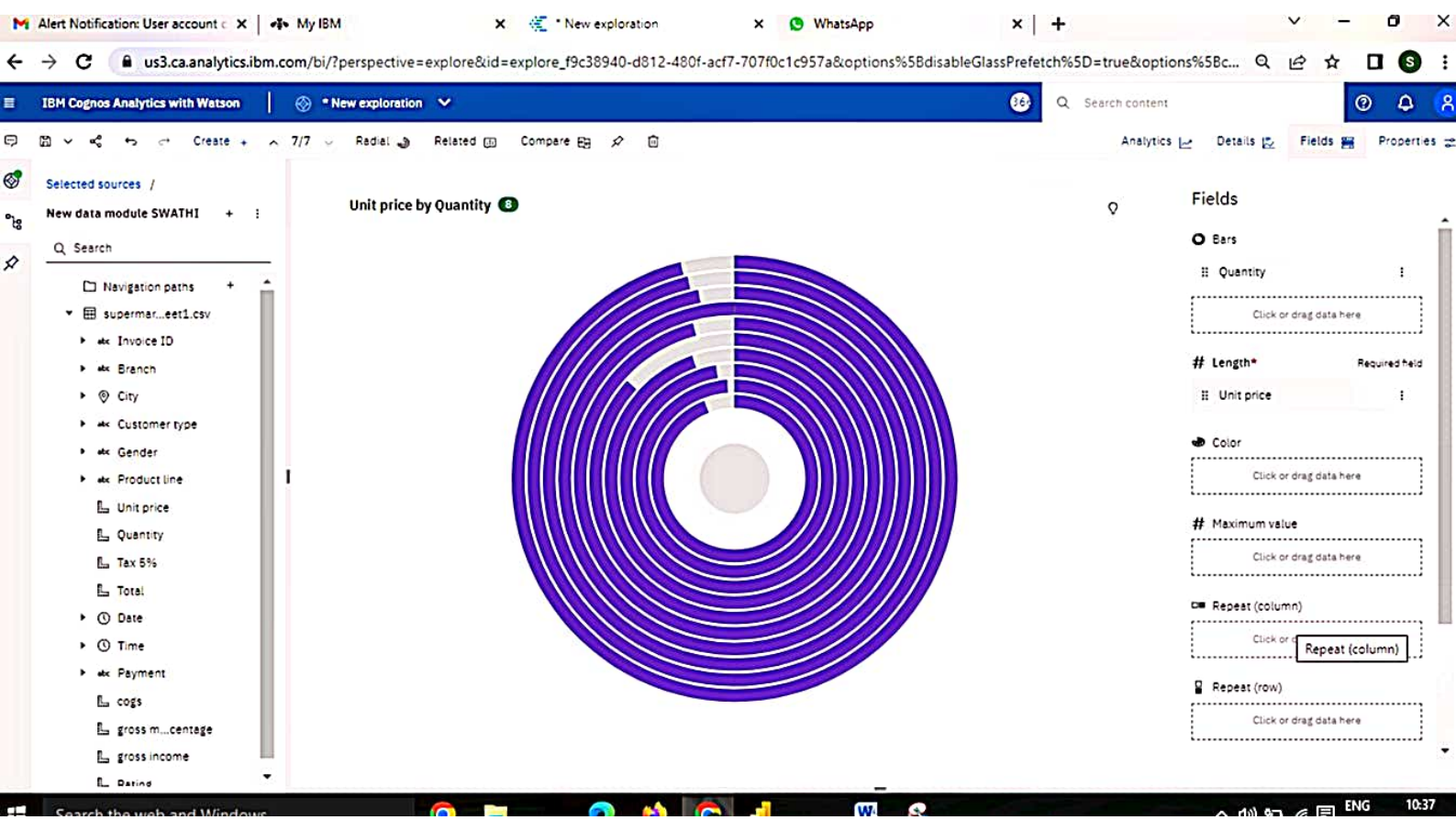
10:51

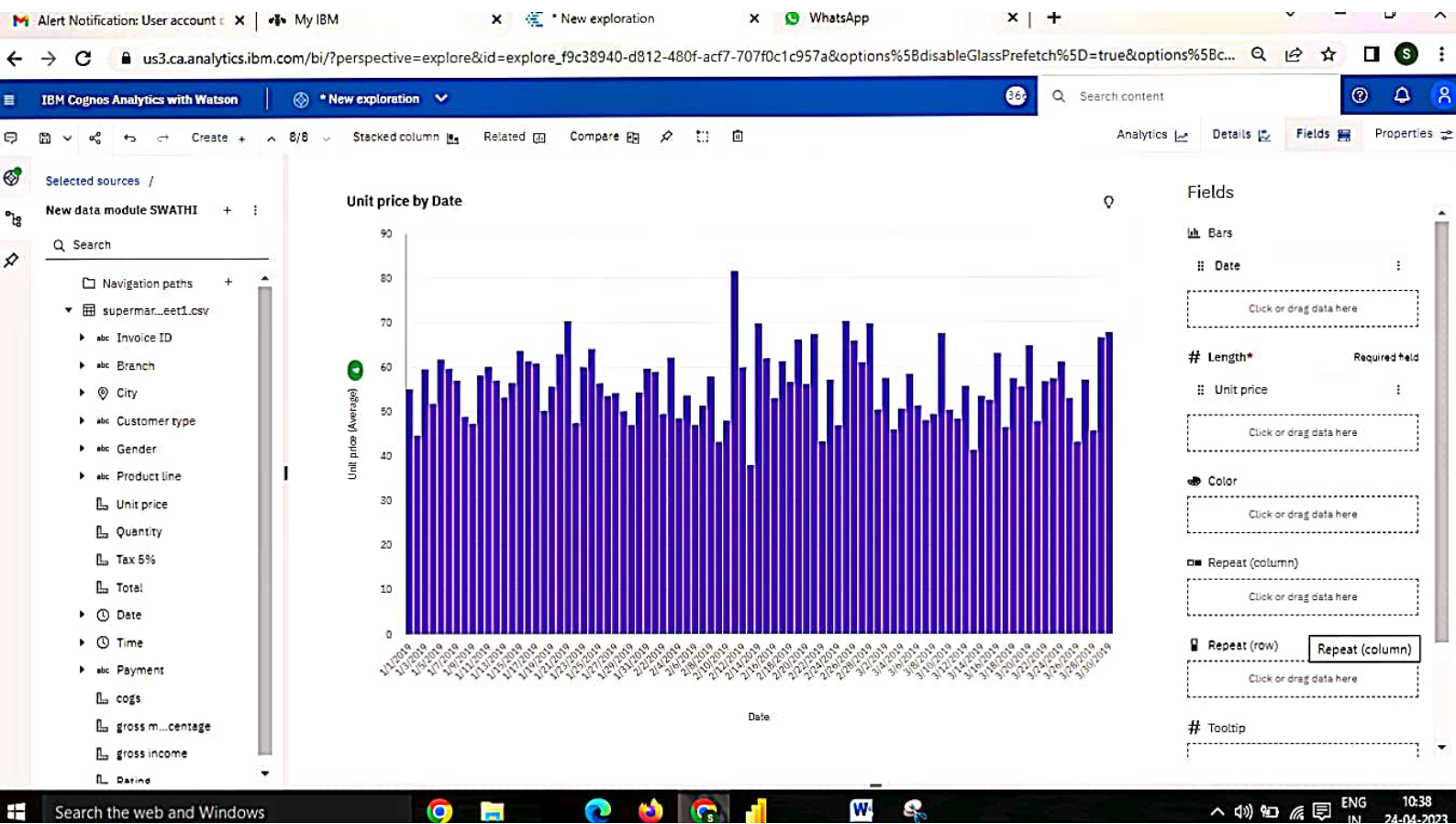
24-04-2023











IBM Cognos Analytics with Watson

New exploration

Search content

AnalyticsDetailsFiltersFieldsProperties

Selected sources /

New data module SWATHI

Search

Navigation paths

supermar...eet1.csv

abc Invoice ID

abc Branch

City

abc Customer type

abc Gender

abc Product line

Unit price

Quantity

Tax 6%

Total

Date

Time

abc Payment

cogs

gross m...centage

gross income

Dating

Chart A

Total by City

Chart B

Total by City

Summary	Chart A : Total	Chart B : Total	Combined
Chart percent of data set	100%	100%	-
Chart percent displayed	50%	50%	-
Average	107,655.58	107,655.58	-
Chart total	322,966.75	322,966.75	-
Difference of chart totals			-

Fields

Bars

City

Click or drag data here

# Length\*

Required field

Total

Click or drag data here

# y-start

Click or drag data here

Target

Click or drag data here

Color

Click or drag data here

Repeat (column)

Click or drag data here

Search the web and Windows

ENG IN

10:35

24-04-2023

