



COFFEE SHOP SALESS

Sales Report

MONTH Jun-2023

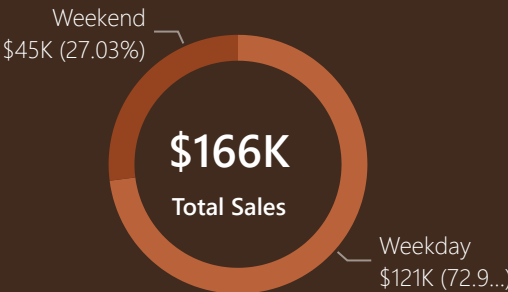
Jun-2023

Mon Tue Wed Thu Fri Sat Sun


			1	2	3	4
5	6	7	8	9	10	11
12	13	14	15	16	17	18
19	20	21	22	23	24	25
26	27	28	29	30		

Hover on this Visual to see Details

Sales by Weekday / Weekend



Sales by Store Location



Total Sales

\$166K

▲ +6.2% | +9.8K vs LM



Total Orders

35352

▲ +5.4% | +1.8K vs LM




Total Quantity Sold

50942

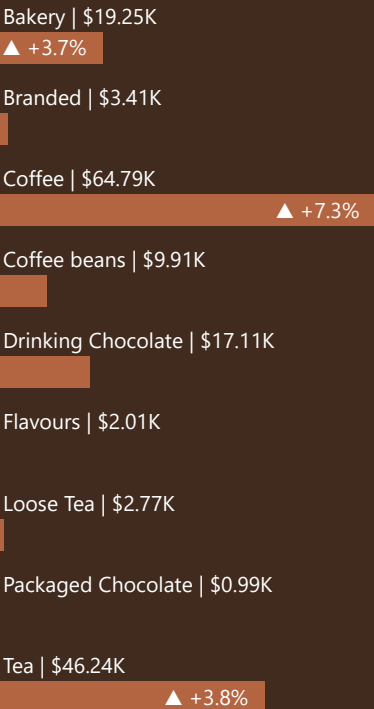
▲ +5.6% | +2.7K vs LM



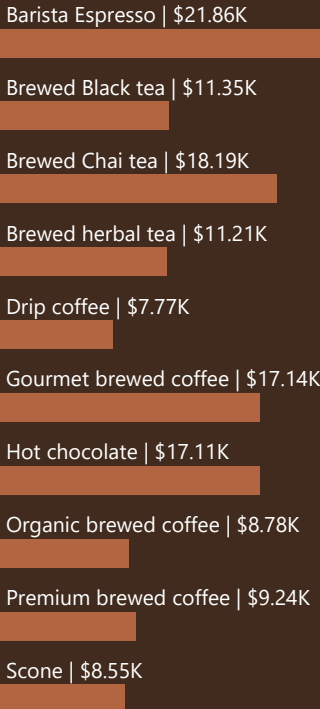
Sales Trend Over the Period




Sales by Product Category



Sales by Product Type



Sales by Day | Hrs.



Total Sales

\$698,812

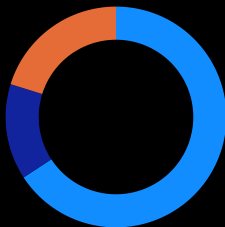
Total Orders

149116

Total Quantity Sold

214470

01-Jan-23



- Sales
- Orders
- Qty

▼ | vs LM

Total Sales

\$698,812

Fri

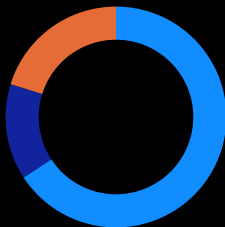
Hour No: 12

Total Orders

149116

Total Quantity Sold

214470



● Sales

● Orders

● Qty

▼ | vs LM