

Credit Card Transaction Report

Total Revenue
56.5M

Total Transaction
45.5M

Total Interest
8.0M

Total Transaction Count
655.7K

All

Gold

Silver

Blue

Platinum

(Blank)

F

M

(Blank)

Medium

Low

High

Card_Category	Revenue	Total_Trans_Amt	Interest_Earned
---------------	---------	-----------------	-----------------

Platinum	1135608	953,314.00	161,629.05
----------	---------	------------	------------

Gold	2533682	2,091,362.00	384,755.16
------	---------	--------------	------------

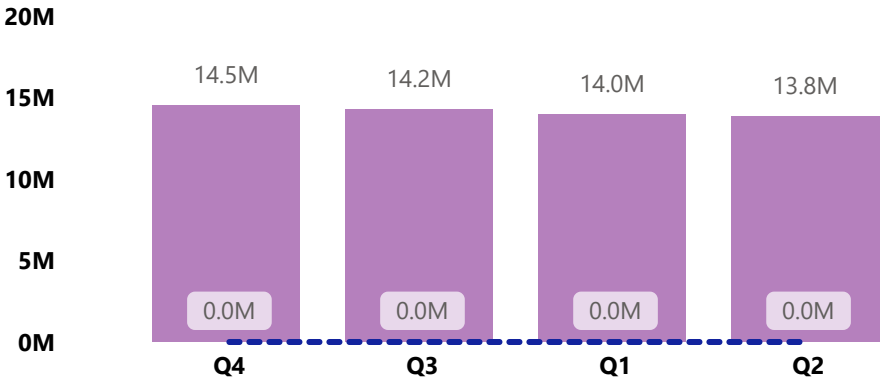
Silver	5659109	4,647,596.00	821,922.98
--------	---------	--------------	------------

Blue	47188612	37,840,749.00	6,614,172.62
------	----------	---------------	--------------

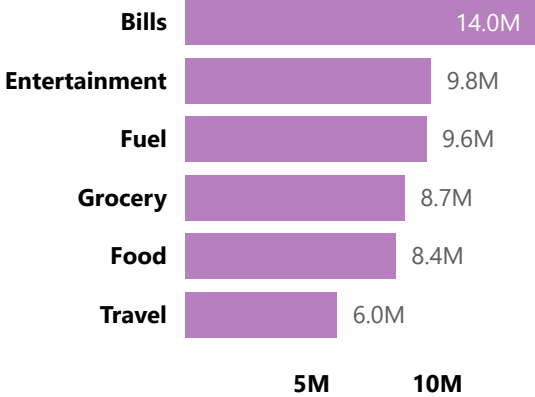
Total	56517011	45,533,021.00	7,982,479.81
-------	----------	---------------	--------------

Revenue and Total_Trans_Vol by Qtr

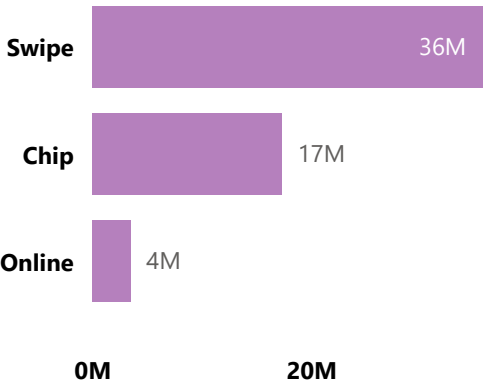
Sum of Revenue — Average of Total_Trans_Vol



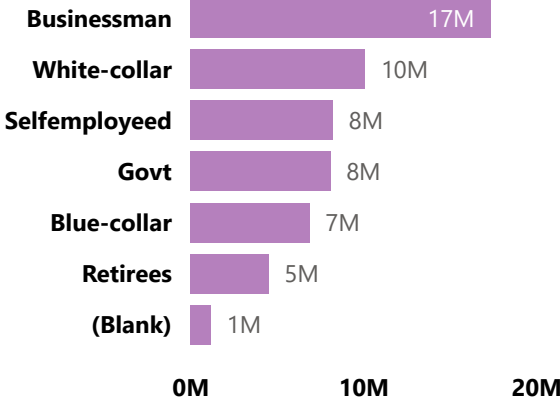
Revenue by Exp Type



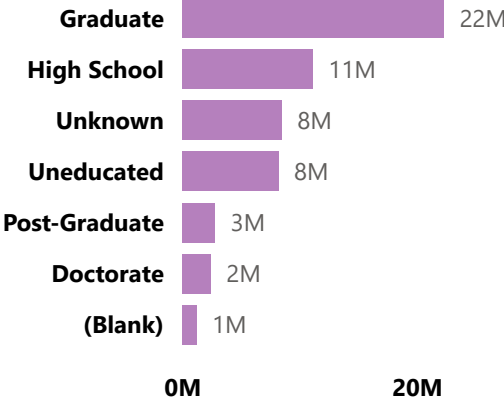
Revenue by Card Category



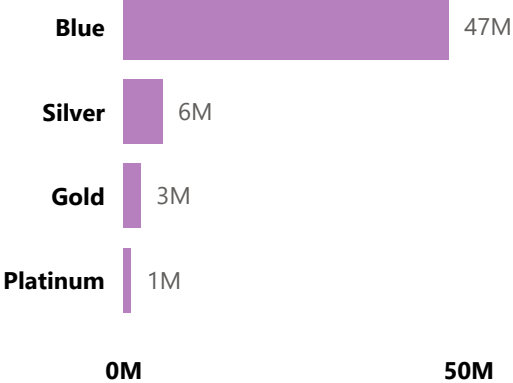
Revenue by Customer Job



Revenue by Education Level



Revenue by Card Category



Credit Card Customer Report

Total Revenue

56.5M

Total Interest

8.0M

Income

575.9M

CSS

3.2

All

Gold

Silver

Blue

Platinum

M

30M

F

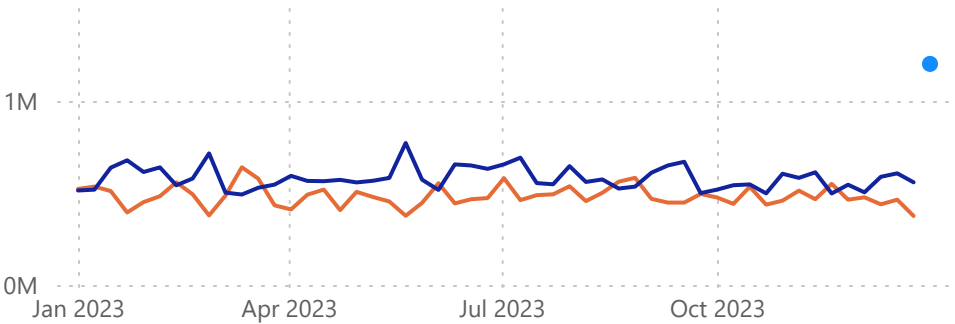
25M

Swipe

Online

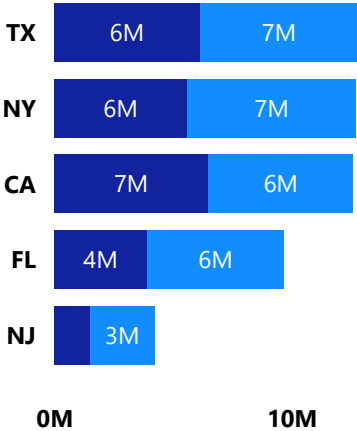
Chip

Income Gender

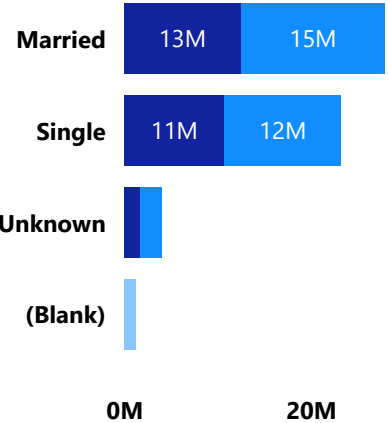


Customer_Job	Revenue	Interest_Earned	Income
Businessman	17387832	2,539,390.31	18695991
White-collar	10114656	1,441,073.93	10393005
Selfemployed	8261758	1,119,741.81	7531328
Govt	8111701	1,160,016.37	8877208
Total	56517011	7,982,479.81	57591443

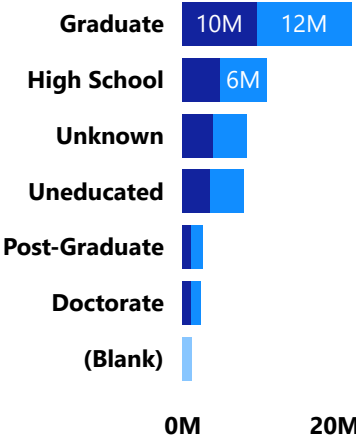
Top 5 States



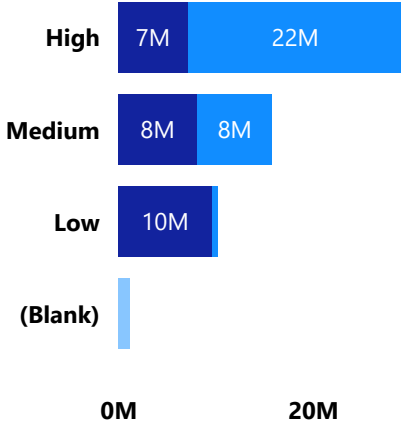
Revenue By Marital



Revenue By Education



Revenue By Income Group



Revenue By Age Group

